PUBLICATION NUMBER PL-03996-02

Pump Issue 2 May 24, 1999 Rev. C 10/29/09

Use With: OM-03989 MR-03991



PUMP MODEL RS2A31—BAR

MANUAL PART 2 of 3

PARTS
LIST
WITH
PERFORMANCE CURVE

THE GORMAN-RUPP COMPANY • MANSFIELD, OHIO

www.grpumps.com

Register your new Gorman-Rupp pump online at www.grpumps.com

Valid serial number and e-mail address required.

RECORD YOUR PUMP MODEL AND SERIAL NUMBER

Please I	record you	ır pump	mode	l and serial nui	mber in the
spaces	provided	below.	Your	Gorman-Rupp	distributor
needs th	nis informa	tion whe	en you	require parts of	r service.
Pump M	1odel:				

Serial Number:

RS SERIES PUMP PL-03996

PERFORMANCE CURVE - SECTION A

RECORDING MODEL AND SERIAL NUMBERS

Please record the pump model and serial number in the spaces provided below and in the separate <u>Installation/Operation Manual</u> accompanying your pump. Your Gorman-Rupp distributor needs this information when you require parts or service.

Pump Model:	
Serial Number:	

WARRANTY INFORMATION

The pump warranty is provided as part of Gorman-Rupp's support program for customers who operate and maintain their equipment as described in this manual and other accompanying literature. Please note that should the equipment be abused or modified to change its performance beyond the original factory specifications, the warranty will become void and any claim will be denied.

PERFORMANCE CURVE

The performance curve on the following page is based on 70° F (21° C) clear water at sea level, corrected to 0.80 specific gravity, with minimum suction lift. Since pump installations are seldom identical, your performance may be different due to such factors as viscosity, specific gravity, elevation, temperature, and impeller trim.

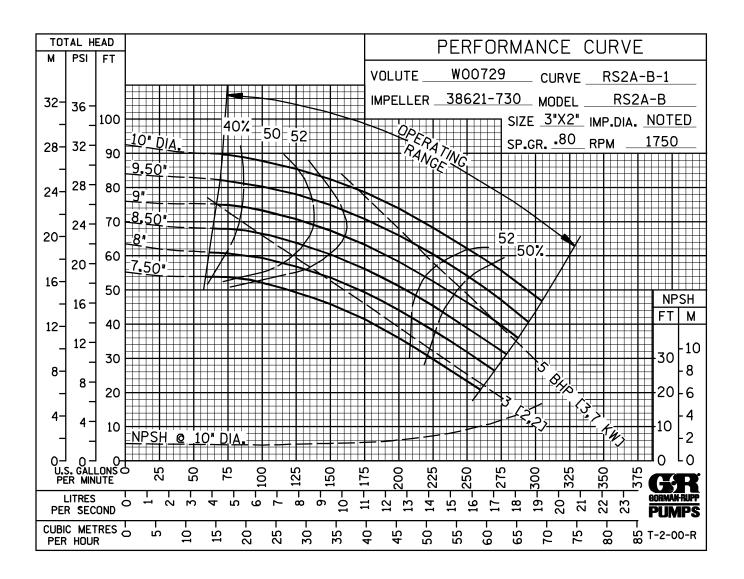
If your pump serial number is followed by an "N", your pump is **NOT** a standard production model. Contact the Gorman-Rupp Company to verify performance or part numbers.



Pump speed and operating condition points must be within the continuous performance range shown on the curve(s).

PART LIST MANUAL PAGE A – 1

PL-03996 RS SERIES PUMP



Performance Curve - Model RS2A31-BAR

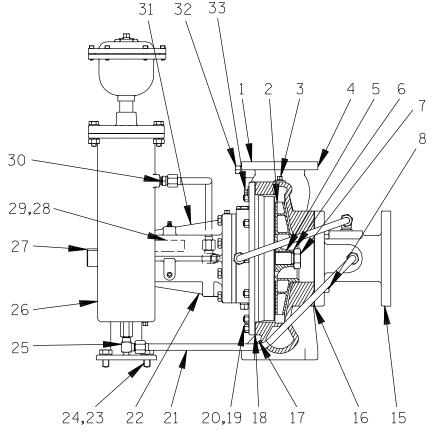
PAGE A – 2 PARTS LIST MANUAL

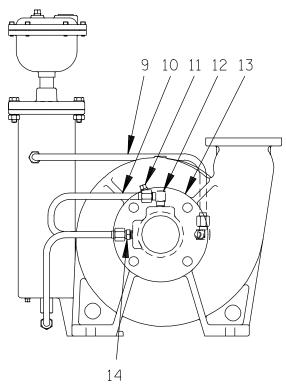
RS SERIES PUMP PL-03996

This Page Intentionally Blank

PART LIST MANUAL PAGE A - 3

S/N 1196884 Up PUMP ISSUE 2





THE GORMAN-RUPP COMPANY • MANSFIELD, OHIO

Printed in U.S.A.

S/N 1196884 Up PUMP ISSUE 2

PARTS LIST Pump Model RS2A31-BAR

If your pump serial number is followed by an "N", your pump is **NOT** a standard production model. Contact the Gorman-Rupp Company to verify part numbers.

ITEM NO.	PART NAME	PART NUMBER	MAT'L CODE	QTY	ITEM NO.	PART NAME	PART NUMBER	MAT'L CODE	QTY
1 2 * 3 4 5 * 6 7 8 9	PIPE PLUG DISCHARGE STICKER IMPELLER KEY BRG LOCKWASHER IMPELLER NUT HEX HD CAPSCREW DISCH TUBE ASSY	W0729 38621-730 P02 6588BJ K79328-23 23962-506 K75775 B1007 46335-057	11010 13048 15079 15990 15111 15991	1 1 1 1 1 1 1 4	23 24 25 26 27 28 29 30 31 32	HEX HD CAPSCREW LOCKWASHER MALE ELBOW AIR RELEASE VALVE SHAFT KEY NAME PLATE DRIVE SCREW CONNECTOR LUBE DECAL PIPE PLUG	B0805 J08 25812-011 GRP33-06A N0406 2613DZ BM#04-03 25812-214 38816-081 P06	15991 15991 15990 13990 17000 15079	2 2 1 1 1 1 2 1
10 11 12	SUCTION TUBE ASSY PIPE PLUG MALE ELBOW	46335-055 P02 25812-011	15079 	1 1 1	33	PIPE PLUG SHOWN:	P02	15079	1
17	SUCTION STICKER CONNECTOR SUCTION FLANGE SUCTION FLANGE GSKT PIPE PLUG	6588AG 25812-214 10845B 38681-818 P02	10140 19370 15079	1 1 1 1		G-R DECAL SUCTION FLANGE GSKT DISCH FLANGE GASKET INSTRUCTION TAG BEARING TAG		18000 18000 	1 1 1 1
18 * 19 20 21 22	PUMP CASING GASKET STUD HEX NUT RETURN TUBE ASSY BRG HOUSING ASSY	R08108 C0606 D06 46335-056 44143-088	20000 15991 15991 	1 12 12 1 1	OPTIO	ROTATION DECAL DNAL: COMPANION FLANGES (—COMPANION FLG KIT BRONZE IMPELLER	2613M SUCT AND DIS 48213-069 K76048	 SCHARG 14150	1 E) 1 1

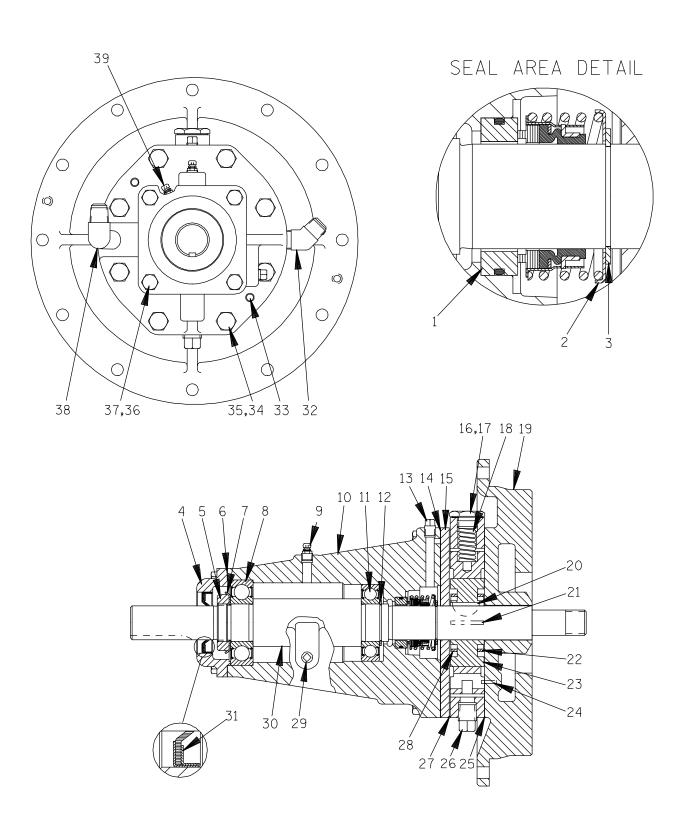
^{*} INDICATES PARTS RECOMMENDED FOR STOCK

[†] ALL ROTO-PRIME® IMPELLERS ARE TRIMMED.

SEE ACCOMPANYING LITERATURE FOR INDIVIDUAL PARTS, MAINTENANCE AND REPAIR.

RS2A31-BAR

S/N 1196884 Up PUMP ISSUE 2



THE GORMAN-RUPP COMPANY • MANSFIELD, OHIO

В

Printed in U.S.A.

PARTS LIST 44143-088 Bearing Housing Assembly

	PART NUMBER	MAT'L CODE	QTY	ITEM NO.	1	PART NAME	PART NUMBER	MAT'L CODE	QTY
1 * SEAL ASSEMBLY 2	25271-192		1	25	†	CENTER PLATE GASKE	T N14145	19210	2
2 * SPRING CTR WASHER 2	25273-266		1	26		PIPE PLUG	P06	15079	1
3 SEAL RETAINING RING S	S700		1	27	*	CENTER PLATE GASKE	T N14145	19210	1
4 BEARING CAP N	N14130	10010	1	28		ROTOR BLADE SPACER	K74031	15030	1
5 BEARING LOCK NUT S	S301		1	29		PIPE PLUG	P02	15079	1
6 ★ BEARING CAP GASKET K	K74033	18000	1	30	*	IMPELLER SHAFT	R09454	15010	1
7 TAB WASHER S	S302		1	31	*	OIL SEAL	25227-230)	1
8 * OUTBOARD BEARING 2	23282-008		1	32		MALE ELBOW	25812-161		1
9 AIR VENT S	S2162		1	33		DOWEL PIN	21133-073	3	2
10 BEARING HOUSING T	T02990	11010	1	34		HEX HD CAPSCREW	B0612	15991	8
11 * INBOARD BEARING 2	23257-012		1	35		LOCKWASHER	J06	15991	8
12 BEARING RET RING S	S248		1	36		HEX HD CAPSCREW	B0504	15991	4
13 PIPE PLUG F	P02	15079	1	37		LOCKWASHER	J05	15991	4
14 * SPACER PLATE GASKET N	N14144	18000	1	38		MALE ELBOW	25812-011		1
15 SPACER PLATE N	N14129	11010	1	39		AIR VENT	S2162		1
16 PRESS REG SPRING CAP K	K68064	15991	1						
17 * SPRING CAP GASKET K	K86067		1	OPTI	10	NAL:			
18 * PRESS REG SPRING K	K76301		1			SST IMPELLER SHAFT	R09454	1706H	1
19 BODY COVER T	T03532A	11010	1			TEFLON SEAL ASSY	25271-743	3	1
20 * ROTOR WOODRUFF KEY K	K61559	15990	1		•	OIL LUBE BEARING	44143-099)	1
21 * ROTOR BLADE	K79300-20		6			HOUSING ASSEMBLY			
22 ROTOR BLADE SPACER K	K74031	15030	1			-INBOARD BEARING	S310		1
23 GROUP GRIND 4	42212-013		1			-OUTBOARD BEARING	23275-008	3	1
24 * LOCATING PIN 2	21154–666		1			-OIL CUP	26713-051		1

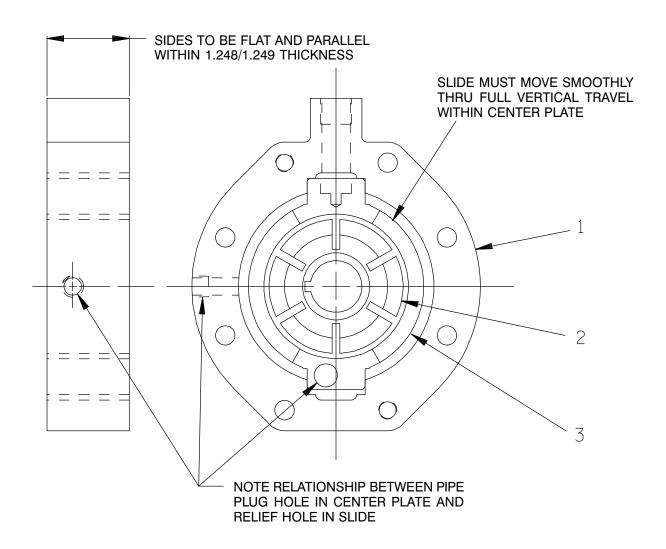
^{*} INDICATES PARTS RECOMMENDED FOR STOCK

05/24/99

^{† 2} GASKETS REQUIRED WHEN ROTOR OR SLIDE IS THICKER THAN CENTER PLATE.

ALL OTHER COMPONENTS SAME AS STANDARD BEARING HOUSING ASSEMBLY.

S/N 1196884 Up PUMP ISSUE 2



PARTS LIST 42212-013 Group Grind

ITEM NO.	PART NAME	PART NUMBER	MAT'L CODE	QTY
1	CENTER PLATE	NOT AVAILABLE		1
2	ROTOR	NOT AVAILABLE	_	1
3	SLIDE	NOT AVAILABLE		1

NOTE: THE GROUP GRIND MUST BE REPLACED AS A COMPLETE UNIT: INDIVIDUAL PIECE PARTS ARE NOT SOLD SEPARATELY.

THE GORMAN-RUPP COMPANY • MANSFIELD, OHIO

05/24/99 GORMAN-RUPP OF CANADA LIMITED • ST. THOMAS, ONTARIO, CANADA Printed in U.S.A. 5 of 5

For U.S. and International Warranty Information, Please Visit www.grpumps.com/warranty or call:

U.S.: 419-755-1280 International: +1-419-755-1352

For Canadian Warranty Information,
Please Visit www.grcanada.com/warranty
or call:
519-631-2870