

PUMP MODEL 62F31-B

MANUAL PART 2 of 3

PARTS
LIST
WITH
PERFORMANCE CURVE

THE GORMAN-RUPP COMPANY ● MANSFIELD, OHIO

Register your new Gorman-Rupp pump online at www.grpumps.com

Valid serial number and e-mail address required.

RECORD YOUR PUMP MODEL AND SERIAL NUMBER

Please record your pump model and serial number in the spaces provided below. Your Gorman-Rupp distributor needs this information when you require parts or service.

Pump Model:

Serial Number:

PL-04023-01 60 SERIES PUMP

PERFORMANCE CURVE - SECTION A

RECORDING MODEL AND SERIAL NUMBERS

Please record the pump model and serial number in the spaces provided below and in the separate <u>Installation/Operation Manual</u> accompanying your pump. Your Gorman-Rupp distributor needs this information when you require parts or service.

Pump Model:	
Serial Number:	

WARRANTY INFORMATION

The pump warranty is provided as part of Gorman-Rupp's support program for customers who operate and maintain their equipment as described in this manual and other accompanying literature. Please note that should the equipment be abused or modified to change its performance beyond the original factory specifications, the warranty will become void and any claim will be denied.

PERFORMANCE CURVE

The performance curve on the following page is based on 70° F (21° C) clear water (or corrected to .80 specific gravity) at sea level with minimum suction lift. Since pump installations are seldom identical, your performance may be different due to such factors as viscosity, specific gravity, elevation, temperature, and impeller trim.

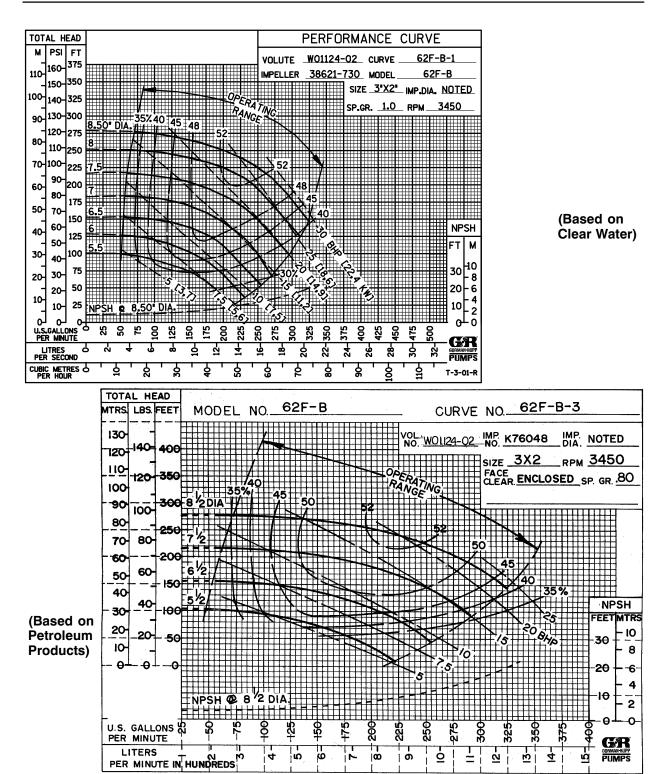
If your pump serial number is followed by an "N", your pump is **NOT** a standard production model. Contact the Gorman-Rupp Company to verify performance or part numbers.



Pump speed and operating condition points must be within the continuous performance range shown on the curve(s).

PARTS LIST MANUAL PAGE A – 1

60 SERIES PUMP PL-04023-01



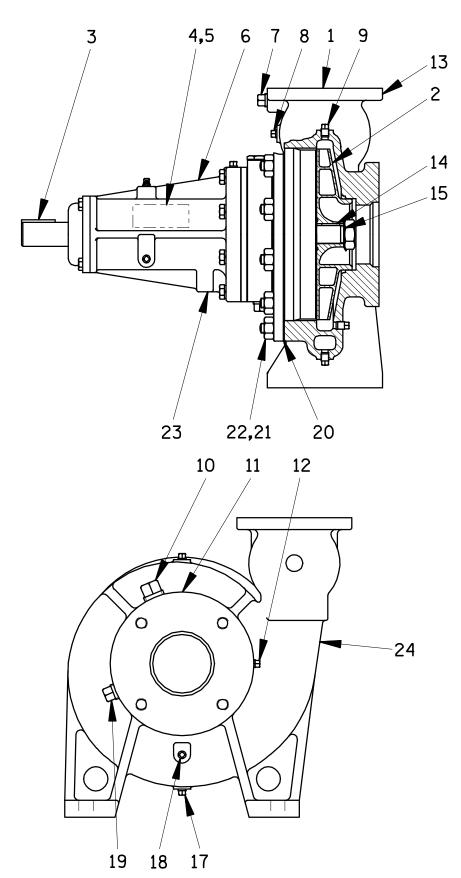
Performance Curves — Model 62F31—B

T-10-95R

PAGE A – 2 PART LIST MANUAL

ABCE 62F31-B

S/N 1054585 Up PUMP ISSUE 1



THE GORMAN-RUPP COMPANY • MANSFIELD, OHIO

GORMAN-RUPP OF CANADA LIMITED • ST. THOMAS, ONTARIO, CANADA Printed in U.S.A.

1 of 4

62F31-B

S/N 1054585 Up PUMP ISSUE 1

PARTS LIST Pump Model 62F31-B

If your pump serial number is followed by an "N", your pump is **NOT** a standard production model. Contact the Gorman-Rupp Company to verify part numbers.

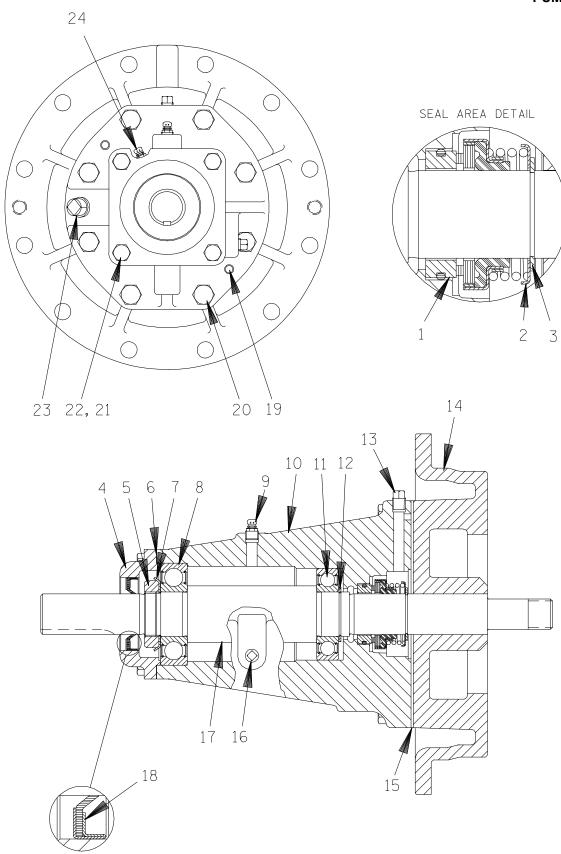
ITEM			PART	MAT'L	
NO.		PART NAME	NUMBER	CODE	QTY
1		PUMP CASING	W01124-02	11010	
2	*	IMPELLER	38621-730	13048	1
3	*	SHAFT KEY	N0406	15990	1
4		NAME PLATE	2613ED	13990	1
5		DRIVE SCREW	BM#04-03	15990	2
6		LUBE DECAL	38816-081		1
7		PIPE PLUG	P06	15079	1
8		PIPE PLUG	P02	15079	1
9		PIPE PLUG	P02	15079	1
10		PIPE PLUG	P08	15079	1
11		SUCTION STICKER	6588AG		1
12		PIPE PLUG	P02	15079	1
13		DISCHARGE STICKER	6588BJ		1
14	*	IMPELLER KEY	K79328-23	15990	1
15		BRG LOCKWASHER	23962-506		1
16		IMPELLER NUT	K75775	15111	1
17		PIPE PLUG	P02	15079	1
18		PIPE PLUG	P02	15079	1
19		PIPE PLUG	P06	15079	1
20	*	PUMP CASING GASKET	R12531	19 0 6 0	1
21		STUD	C0807	15991	12
22		HEX NUT	D08	15991	12
23		BRG HOUSING ASSY	R12530-01		1
24		G-R DECAL	GR-03		1
NOT SHO	OWN:				
	*	DISCH FLANGE GASKET	N14226	19060	1
	*	SUCT FLANGE GASKET	11589GA	19060	1
		INSTRUCTION TAG	38817-011		1
		BEARING TAG	6588ABB		1
OPTIONA	۱L:				
		SUCT/DISCH FLANGE KIT	K33849		1

^{*} INDICATES PARTS RECOMMENDED FOR STOCK

THE GORMAN-RUPP COMPANY • MANSFIELD, OHIO

ABCE 62F31-B

S/N 1054585 Up PUMP ISSUE 1



THE GORMAN-RUPP COMPANY • MANSFIELD, OHIO

Printed in U.S.A.

62F31-B ABCE

S/N 1054585 Up PUMP ISSUE 1

PARTS LIST R12530-01 Bearing Housing Assembly

ITEM	1		PART	MAT'L	
NO.	/ I	PART NAME	NUMBER	CODE	QTY
			NOWBER	0000	
1	*	SEAL ASSEMBLY	25271-192		1
2		SPRING HOLDER	25273-266		1
3		RETAINING RING	S700		1
4		BEARING CAP	N14130	10010	1
5		BEARING LOCK NUT	S301		1
6	*	BEARING CAP GASKET	K74033	18000	1
7		BRG LOCKWASHER	S302		1
8	*	OUTBOARD BEARING	23282-008		1
9		AIR VENT	S2162		1
10		BEARING HOUSING	T02990	11010	1
11	*	INBOARD BEARING	23257-012		1
12		BEARING RET RING	S248		1
13		PIPE PLUG	P02	15079	1
14		BODY COVER	T07826-02	11010	1
15	*	BODY COVER GASKET	N14144	18000	1
16		PIPE PLUG	P02	15079	1
17	*	IMPELLER SHAFT	T07825	15010	1
18	*	OIL SEAL	25227-230		1
19		DOWEL PIN	21133-066		2
20		HEX HD CAPSCREW	B0605	15991	8
21		HEX HD CAPSCREW	B0504	15991	4
22		LOCKWASHER	J05	15991	4
23		PIPE PLUG	P06	15079	1
24		AIR VENT FITTING	S2162		1
OPTION	AL:				
		SST IMPELLER SHAFT	T07825	17080	1
		TEFLON SEAL ASSY	25271-743		1

^{*} INDICATES PARTS RECOMMENDED FOR STOCK

THE GORMAN-RUPP COMPANY • MANSFIELD, OHIO

02/17/94

For U.S. and International Warranty Information, Please Visit www.grpumps.com/warranty or call:

U.S.: 419-755-1280 International: +1-419-755-1352

For Canadian Warranty Information,
Please Visit www.grcanada.com/warranty
or call:
519-631-2870