Use With: OM--04760

MR--04959

PUBLICATION NUMBER PL--04983--01 March 17, 1999 Rev. A 05/13/03



PUMP MODELS 14D52-GX390 14D52-(GX390) PPO

MANUAL PART 2 of 3

PARTS
LIST
WITH
PERFORMANCE CURVE

WARNING!

The engine exhaust from this product contains chemicals known to the State of California to cause cancer, birth defects or other reproductive harm.

PL--04983 10 SERIES PUMP

PERFORMANCE CURVE - SECTION A

RECORDING MODEL AND SERIAL NUMBERS

Please record the pump model and serial number in the spaces provided below and in the separate <u>Installation/Operation Manual</u> accompanying your pump. Your Gorman-Rupp distributor needs this information when you require parts or service.

Pump Model:	
Serial Number:	

WARRANTY INFORMATION

The pump warranty is provided as part of Gorman-Rupp's support program for customers who operate and maintain their equipment as described in this manual and other accompanying literature. Please note that should the equipment be abused or modified to change its performance beyond the original factory specifications, the warranty will become void and any claim will be denied.

PERFORMANCE CURVES

The performance curves on the following page are based on 70° F (21° C) clear water at sea level. Since pump installations are seldom identical, your performance may be different due to such factors as viscosity, specific gravity, elevation, temperature, and impeller trim.

If your pump serial number is followed by an "N", your pump is **NOT** a standard production model. Contact the Gorman-Rupp Company to verify performance or part numbers.



Pump speed and operating condition points must be within the continuous performance range shown on the curve(s).

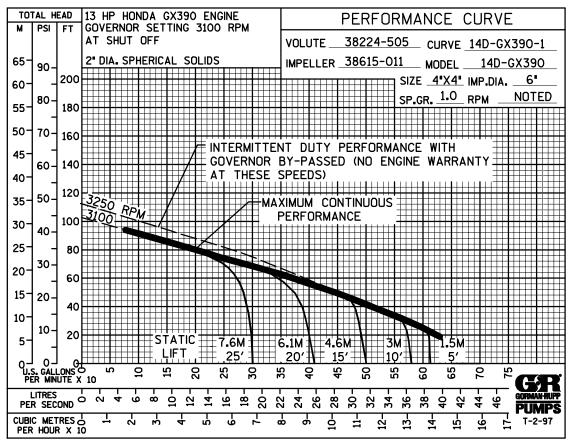
PARTS LIST MANUAL PAGE A -- 1

10 SERIES PUMP PL--04983

This Page Intentionally Blank

PAGE A -- 2 PART LIST MANUAL

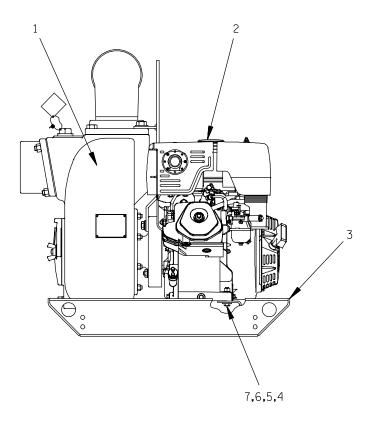
PL--04983 10 SERIES PUMP

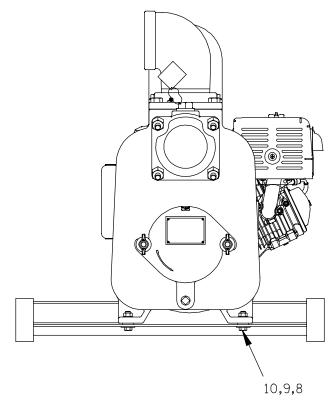


Performance Curve - Model 14D52-GX390

PARTS LIST MANUAL PAGE A -- 3

S/N 1147664 UP PUMP ISSUE 1





THE GORMAN-RUPP COMPANY • MANSFIELD, OHIO

GORMAN-RUPP OF CANADA LIMITED • ST. THOMAS, ONTARIO, CANADA Printed in U.S.A.

14D52-- GX390 14D52-- (GX390) PPO

S/N 1147664 UP

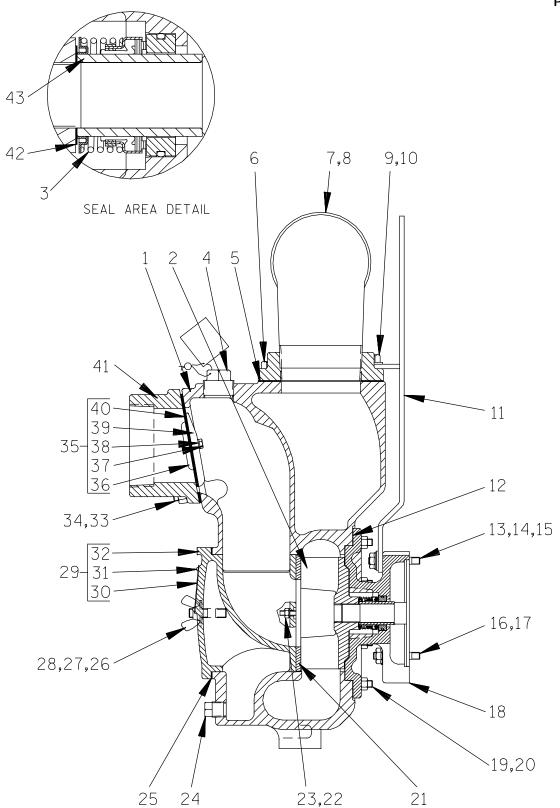
PUMP ISSUE 1

If your pump serial number is followed by an "N", your pump is NOT a standard production model. Contact the Gorman-Rupp Company to verify part numbers.

ITEM NO.	PART NAME	PART NUMBER	MAT'L CODE	QTY
1	PUMP END ASSY	14D52-(GX390)		1
2	HONDA GX390 ENGINE	29122-036		1
3	COMBINATION BASE	41566 – 111	24150	1
4	HEX HD CAPSCREW	B0607	15991	2
5	HEX NUT	D06	15991	2
6	LOCKWASHER	J06	15991	2
7	FLAT WASHER	K06	15991	2
8	HEX HD CAPSCREW	B0706	15991	2
9	FLAT WASHER	K07	15991	2
10	FLANGED HEX NUT	21765-315		2

THE GORMAN-RUPP COMPANY • MANSFIELD, OHIO

S/N 1147664 UP PUMP ISSUE 1



THE GORMAN-RUPP COMPANY • MANSFIELD, OHIO

GORMAN-RUPP OF CANADA LIMITED • ST. THOMAS, ONTARIO, CANADA Printed in U.S.A.

14D52-- GX390 14D52-- (GX390) PPO

S/N 1147664 UP

PUMP ISSUE 1

ITEM PART NAME NO.	PART NUMBER	MAT'L CODE	QTY	ITEM PART NAME PART MAT'L NO. NUMBER CODE	QTY
1 PUMP CASING	38224-505	10010	1	26 STUD C0808 15991	2
2 * IMPELLER	38615-011	10010	1	27 FLAT WASHER K08 15991	2
3 * SEAL ASSY	25284 – 951		1	28 COVER WING NUT BB08 15991	2
4 FILL PLUG ASSY	48271-065		1	29 COVER PLATE ASSY 42111-997	1
5 * DISCH FLANGE GSKT	38687-009	20000	1	30 – WARNING PLATE 2613EV 13990	1
6 HEX HD CAPSCREW	B1005	15991	2	31 - DRIVE SCREW BM#04-03 17000	4
7 DISCHARGE FLANGE	38644-506	10010	1	32 – BACK COVER PLATE NOT AVAILABLE	1
8 STREET ELBOW	RS64	11990	1	33 STUD C0808 15991	4
9 HEX HD CAPSCREW	B1007	15991	2	34 HEX NUT D08 15991	4
10 FLAT WASHER	21161 – 442		2	35 CHECK VALVE ASSY 46413 – 029 – – –	1
11 HOISTING BAIL ASSY	44711-021	24150	1	36 * - VALVE WEIGHT 19 10010	1
12 * CASING GSKT SET	48211-022		1	37 -HEX HD CAPSCREW B0403-1/2 17000	2
13 STUD	C0611	15991	2	38 – LOCKWASHER J04 17000	2
14 FLANGED HEX NUT	21765-314		2	39 ★ – VALVE WEIGHT 4718 10010	1
15 FLAT WASHER	K06	15991	2	40 [★] – CHECK VALVE GSKT 38671–626 19070	1
16 STUD	C0610	15991	2	41 SUCTION FLANGE 38645 – 506 10010	1
17 FLANGED HEX NUT	21765 – 314		2	42 * IMP ADJ SHIM SET 2X 17090	REF
18 INTERMEDIATE	38264 – 323	10010	1	43 ★ SHAFT SLEEVE 2146M 16000	1
19 STUD	C0606	15991	8		
20 HEX NUT	D06	15991	8	NOT SHOWN:	
21 * WEAR PLATE ASSY	46451 – 302	24150	1	NAME PLATE 38818-021 13990	1
22 LOCKWASHER	J04	15991	2	DRIVE SCREW BM#04-03 17000	4
23 HEX NUT	D04	15991	2	STRAINER 2690 24000	1
24 CASING DRAIN PLUG	P08	15079	1	SUCTION STICKER 6588AG	1
25 * COVER PLATE GSKT	38682-015	20000	1	DISCHARGE STICKER 6588BJ	1

^{*} INDICATES PARTS RECOMMENDED FOR STOCK

THE GORMAN-RUPP COMPANY • MANSFIELD, OHIO

For U.S. and International Warranty Information, Please Visit www.grpumps.com/warranty or call:

U.S.: 419-755-1280 International: +1-419-755-1352

For Canadian Warranty Information,
Please Visit www.grcanada.com/warranty
or call:
519-631-2870