Basic Pump

Sec. 50

PAGE 2900 NOVEMBER 2017

Self Priming Centrifugal Pump

Model U6A60S-B



Size 6" x 6"

PUMP SPECIFICATIONS

Size: 6" (152 mm) Flange Suction x 6" (152 mm) NPT Female Discharge.

Casing: Gray Iron 30.

Maximum Óperating Pressure 123 psi (848 kPa).*

Semi-Open Type, Five Vane Impeller: Ductile Iron 65-45-12.

Handles 1 1/4" (31,7 mm) Diameter Spherical Solids.

Impeller Shaft: Alloy Steel 4150.

Replaceable Wear Plate: Gray Iron 30.

Removable Adjustable Cover Plate: Gray Iron 30; 80 lbs. (36 kg).

Suction Extension Pipe: Schedule 40 Steel W/Gray Iron Flange.

Bearing Housing: Gray Iron 30. Seal Plate: Gray Iron 30.

Shaft Sleeve: Alloy Steel 4130.

Radial and Thrust Bearings: Open Double Row Ball.

Bearing and Seal Cavity Lubrication: SAE 30 Non-Detergent Oil.

Flanges: Gray Iron 30.

Gaskets: Cork, Rubber, PTFE and Buna-N W/Compressed Synthetic Fibers.

O-Rings: Buna-N.

Hardware: Standard Plated Steel.

Brass Pressure Relief Valve.

Victaulic® Suction Coupling.

Bearing and Seal Cavity Oil Level Sight Gauges.

Optional Equipment: Stainless Steel 316 Pressure Relief Valve. G-R Hard Iron Impeller, Seal Plate and Wear Plate. Automatic Air Release Valve. 120V/240V Casing Heater. High Pump Temperature Shutdown Kit. Permalon, Kalrez or Fluorocarbon Metal Bellows Seals. Stainless Steel Cartridge Seal.

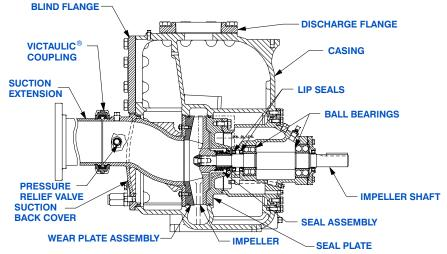
6" ASA Gray Iron 30 Discharge Spool Flange:

(Specify Model U6A60S-B/F).

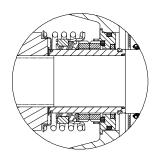
150 mm DIN 2527 (PN 16) Gray Iron 30 Suction and Discharge Spool Flanges:

*Consult Factory for Applications Exceeding Maximum Pressure and/or Temperature Indicated.

Victaulic is a Registered Trademark of Victaulic Company of America.







SEAL DETAIL

Cartridge Type, Mechanical, Oil-Lubricated, Double Floating, Self-Aligning. Silicon Carbide Rotating and Stationary Faces. Stainless Steel 316 Stationary Seat. Fluorocarbon Elastomers (DuPont Viton® or Equivalent). Stainless Steel 18-8 Cage and Spring. Maximum Temperature of Liquid Pumped, 160°F (71°C).*



GORMAN-RUPP PUMPS

www.grpumps.com

Specifications Subject to Change Without Notice

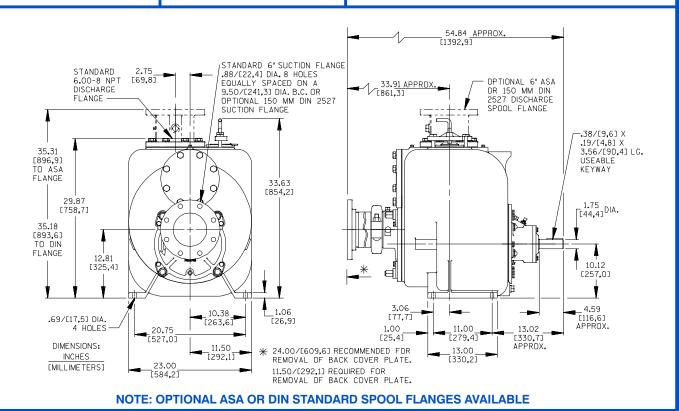
Printed in U.S.A.

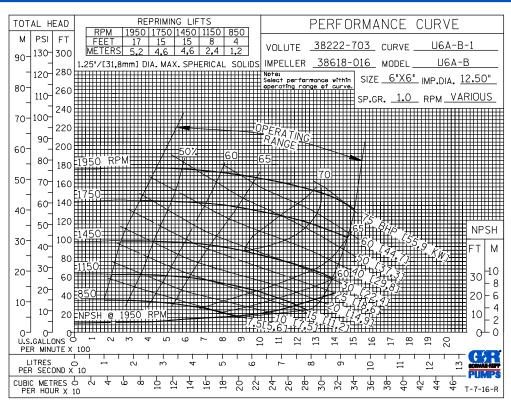
Specification Data

SECTION 50, PAGE 2900

APPROXIMATE DIMENSIONS and WEIGHTS

NET WEIGHT: 1050 LBS. (476 KG.) SHIPPING WEIGHT: 1150 LBS. (522 KG.) EXPORT CRATE: 32.5 CU. FT. (0,92 CU. M.)







GORMAN-RUPP PUMPS

www.grpumps.com

Specifications Subject to Change Without Notice

Printed in U.S.A.

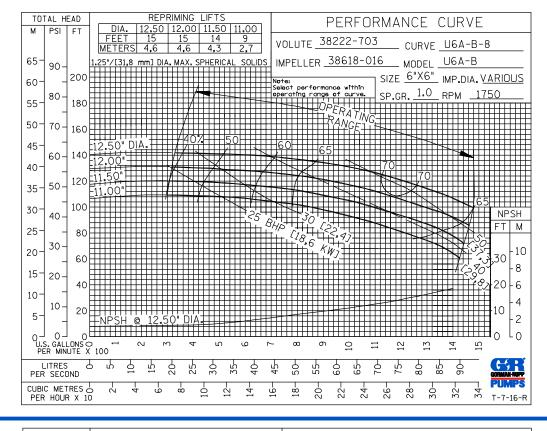
Curve Data

Sec. 50

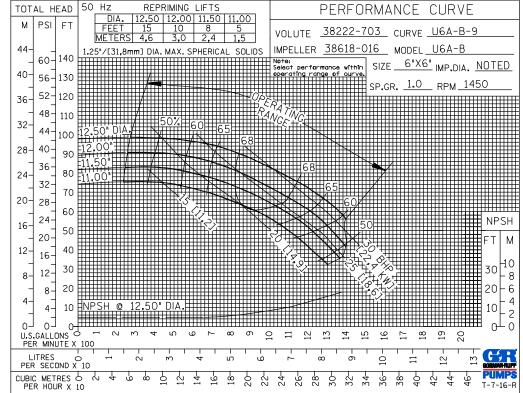
PAGE 2900.1

NOVEMBER 2017





50 HERTZ
PERFORMANCE
BASED ON
WATER





GORMAN-RUPP PUMPS

www.grpumps.com

Specifications Subject to Change Without Notice


Printed in U.S.A

Curve Data

Sec. 50

PAGE 2900.2

NOVEMBER 2017

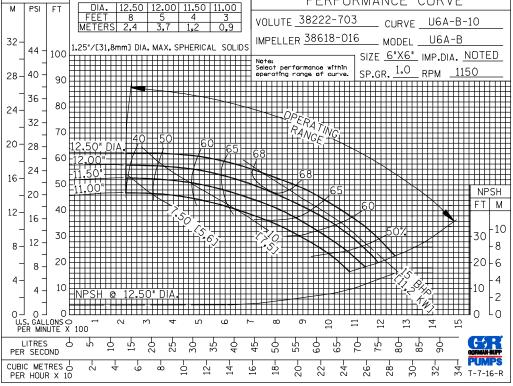


TOTAL HEAD

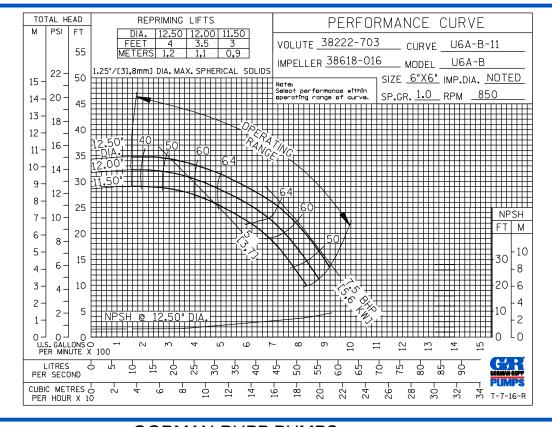
REPRIMING LIFTS

PERFORMANCE CURVE

PERFORMANCE BASED ON WATER



50 HERTZ PERFORMANCE BASED ON WATER





GORMAN-RUPP PUMPS

www.grpumps.com

Specifications Subject to Change Without Notice

Printed in U.S.A.