## **Specification Data**

## **Solids Handling Vortex Hydraulic Motor Driven**

**PAGE 1050** Sec. 140 **MARCH 2023** 



## **Submersible Pump** Model HSV6B31-HYD Size 6"

#### PUMP SPECIFICATIONS

Casing: Ductile Iron 65-45-12.

Maximum Operating Pressure 35 psi (241 kPa).\* Impeller: Six Vane Vortex, Stainless Stèel CD4MCu.

Handles 5" (127 mm) Diameter Solids.

Wear Plate: Steel ASTM A569.

Wear Ring: Steel ASTM A36.

Bearing Housing: Ductile Iron 65-45-12.

Hydraulic Motor Housing: Ductile Iron 65-45-12.

Shaft: Stainless Steel 17-4PH.

**Upper and Lower Bearings:** Open Single Row Ball. Bearing Lubrication: SAE 30 Non-Detergent Oil.

Discharge Flange: Ductile Iron.

O-Rings: Buna-N.

Wetted Hardware: Stainless Steel 18-8.

**Standard Equipment:** 

Strainer/Pump Mounting Stand.

Hoisting Bail.

Hydraulic Motor Input and Output Hoses. 1 Ft. (304,8mm) long

with 1.00" NPT Quick Disconnect Fittings.

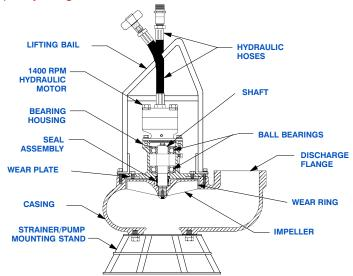
Maximum Temperature of Liquid Pumped,170°F (77°C).\*

(Hydraulic Oil to motor should be cooled)

#### **Optional Equipment:**

1.00" (25,4mm) Hydraulic Hose W/Quick Disconnect Fittings.\*\*

- Consult Factory for Applications Exceeding Maximum Pressure and/or Temperature Indicated.
- \*\* Hydraulic Hose Available in 50 Foot (15,2 Meter) Increments: Maximum Recommended Length 150 Feet (45,7 Meters), Specify Length at Time of Order.





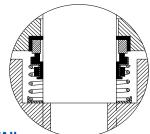


Do not use in explosive atmosphere or for pumping volatile flammable liquids.

### HYDRAULIC MOTOR SPECIFICATIONS

Hydraulic Motor: Variable Speed Gear. Hose Ports: 1.00" (25,4 mm) NPT.

Operating Pressure: Max. 2900 psi (19995 kPa). Hydraulic Oil: 214-320 ssu @ 100°F (64°C). Input Flow: Variable, 15-30 GPM (53-106 LPM). Power Source: HSP-F4L or Any Open Center Hydraulic System with Flows of 15-30 GPM and Maximum Pressure of 2900 psi (19995 kPa).



#### **SEAL DETAIL**

Mechanical, Oil Lubricated. Carbon Rotating Face, Ceramic Stationary Face. Buna-N Elastomers. Stainless Steel 304 Cage and Spring.



## GORMAN-RUPP PUMPS

www.grpumps.com

Specifications Subject to Change Without Notice

Printed in U.S.A.

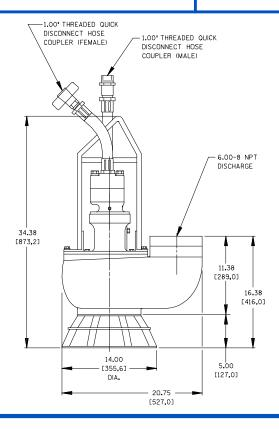
### **Specification Data**

**SECTION 140, PAGE 1050** 

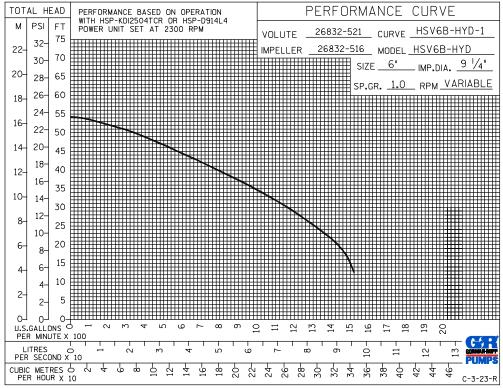
# APPROXIMATE DIMENSIONS and WEIGHTS

NET WEIGHT: 2 SHIPPING WEIGHT: 2 EXPORT CRATE: 1

250 LBS. (113 KG.) 288 LBS. (131 KG.) 14.4 CU. FT. (0,41 CU. M.)



DIMENSIONS:
INCHES
[MILLIMETERS]





### **GORMAN-RUPP PUMPS**

www.grpumps.com

Specifications Subject to Change Without Notice

Printed in U.S.A.