PUBLICATION NUMBER PL-04068-01 May 5, 1994 Rev. D 11-6-2023



PUMP MODEL 63D31-B

MANUAL PART 2 of 3

PARTS
LIST
WITH
PERFORMANCE CURVE

Register your new Gorman-Rupp pump online at www.grpumps.com

Valid serial number and e-mail address required.

RECORD YOUR PUMP MODEL AND SERIAL NUMBER

Please record your spaces provided b needs this information	elow. Your	Gorman-Rupp	distributor
Pump Model:			
Serial Number:			

PL-04068-01 60 SERIES PUMP

PERFORMANCE CURVE - SECTION A

RECORDING MODEL AND SERIAL NUMBERS

Please record the pump model and serial number in the spaces provided below and in the separate <u>Installation/Operation Manual</u> accompanying your pump. Your Gorman-Rupp distributor needs this information when you require parts or service.

Pump Model:	
Serial Number:	

WARRANTY INFORMATION

The pump warranty is provided as part of Gorman-Rupp's support program for customers who operate and maintain their equipment as described in this manual and other accompanying literature. Please note that should the equipment be abused or modified to change its performance beyond the original factory specifications, the warranty will become void and any claim will be denied.

PERFORMANCE CURVES

The performance curves on the following page are based on 70° F (21° C) clear water (or corrected to .80 specific gravity) at sea level with minimum suction lift. Since pump installations are seldom identical, your performance may be different due to such factors as viscosity, specific gravity, elevation, temperature, and impeller trim.

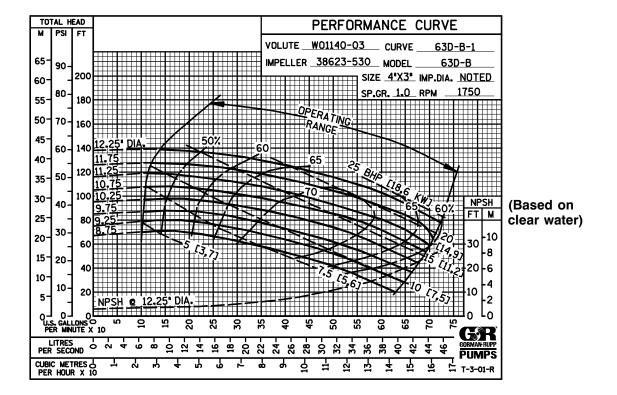
If your pump serial number is followed by an "N", your pump is **NOT** a standard production model. Contact the Gorman-Rupp Company to verify performance or part numbers.

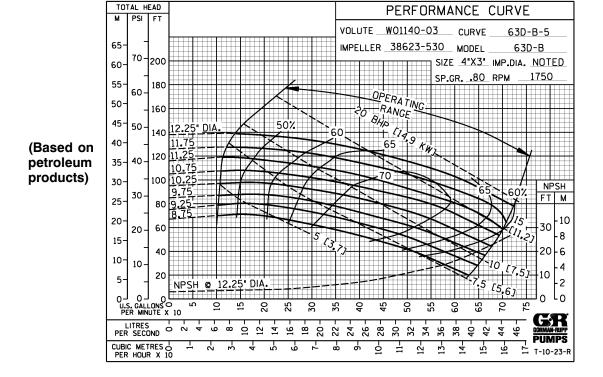


Pump speed and operating condition points must be within the continuous performance range shown on the curve(s).

PARTS LIST MANUAL PAGE A – 1

60 SERIES PUMP PL-04068-01





Performance Curves - Model 63D31-B

PAGE A – 2 PART LIST MANUAL

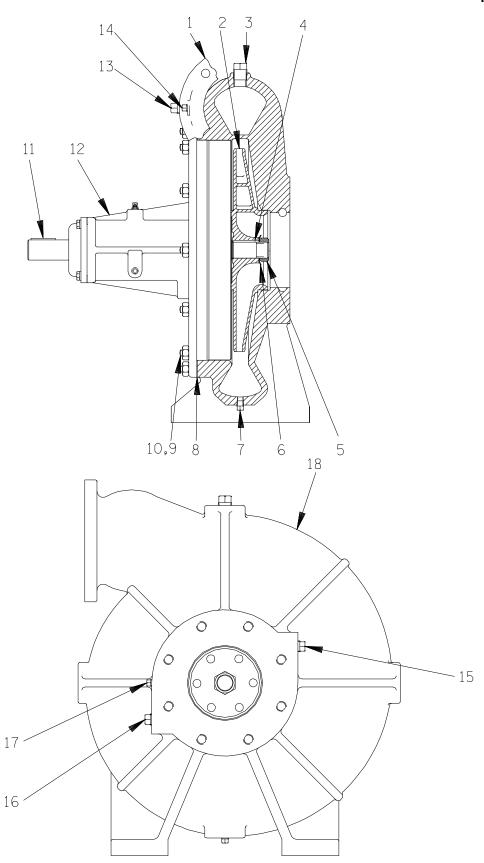
PL-04068-01 60 SERIES PUMP

This Page Intentionally Blank

PARTS LIST MANUAL PAGE A – 3

ABCE 63D31-B

S/N 1053681 Up PUMP ISSUE 1



THE GORMAN-RUPP COMPANY • MANSFIELD, OHIO

63D31-B ABCE

S/N 1053681 Up PUMP ISSUE 1

PARTS LIST Pump Model 63D31-B

If your pump serial number is followed by an "N", your pump is **NOT** a standard production model. Contact the Gorman-Rupp Company to verify part numbers.

ITEM PART NAME NO.		AT'L (YTÇ	ITEM PART NAME NO.		MAT'L CODE	QTY
1 PUMP CASING † 2 * IMPELLER 3 PIPE PLUG 4 * IMPELLER KEY 5 * IMPELLER NUT 6 LOCK WASHER 7 PIPE PLUG 8 * GASKET	W01140-03 38623-530 P08 N0403 K75776 23962-519 P02 N14146	11010 13040 15079 15990 15111 15079 19060	1 1 1 1 1 1	15 PIPE PLUG 16 PIPE PLUG 17 PIPE PLUG 18 G-R DECAL NOT SHOWN: * DISCH FLANGE GAS SUCTION STICKER NAME PLATE DRIVE SCREW	P06 P06 P02 GR-03 KET N14147 6588AG 2613ED BM#04-03	15079 15079 15079 19060 13990 3 15990	1 1 1 1 1
9 STUD 10 HEX NUT 11 * SHAFT KEY 12 BEARING HOUSING AS 13 PIPE PLUG 14 PIPE PLUG	C0606 D06 N0406	15991 15991 15990 15079	12 12 1 1 1	ROTATION DECAL DISCHARGE STICKE * SUCT FLANGE GASH BEARING TAG OPTIONAL: SUCT/DISCH FLANGE	2613M R 6588BJ KET 11589GA 6588ABB	15990 19060 	1 1

^{*} INDICATES PARTS RECOMMENDED FOR STOCK

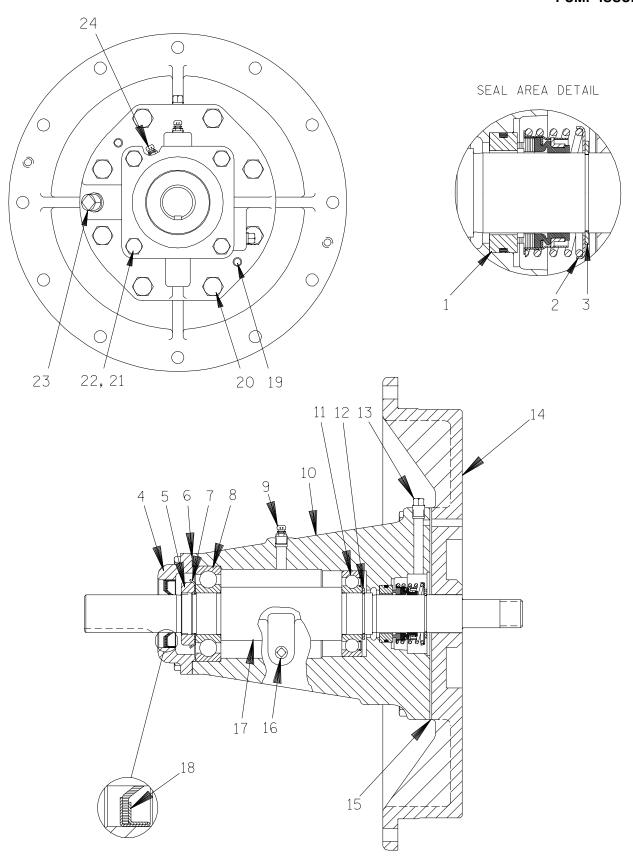
Above Serial Numbers Do Not Apply To Pumps Made In Canada.

† EARLIER DESIGN IMPELLERS INCLUDED WEAR RINGS AND GROOVE PINS TO SECURE THEM TO THE IMPELLER. THE WEAR RINGS ARE NOT AVAILABLE AS REPLACEMENT ITEMS. IF YOUR IMPELLER IS EQUIPPED WITH WEAR RINGS, THE IMPELLER LISTED ABOVE IS DESIGNED TO REPLACE YOUR EXISTING IMPELLER/WEAR RING COMBINATION.

05/05/94

ABCE 63D31-B

> S/N 1053681 Up PUMP ISSUE 1



THE GORMAN-RUPP COMPANY • MANSFIELD, OHIO

GORMAN-RUPP OF CANADA LIMITED ● ST. THOMAS, ONTARIO, CANADA Printed in U.S.A. 3 of 4

63D31-B

S/N 1053681 Up PUMP ISSUE 1

PARTS LIST
R12113-01 And R12113-05 Bearing Housing Assembly

	ITEM NO.		PART NAME	PART NUMBER	MAT'L CODE	QTY
_						
	1	*	SEAL ASSEMBLY	25271—192		1
	2		SPRING HOLDER	25273-266		1
	3		RETAINING RING	S700		1
	4		BEARING CAP	N14130	10010	1
	5		BEARING LOCK NUT	S301		1
	6	*	BEARING CAP GASKET	K74033	18000	1
	7		BRG LOCKWASHER	S302		1
	8	*	OUTBOARD BEARING	23282-008		1
	9		AIR VENT	S2162		1
	10		BEARING HOUSING	T02990	11010	1
	11	*	INBOARD BEARING	23257-012		1
	12		BEARING RET RING	S248		1
	13		PIPE PLUG	P02	15079	1
	14		BODY COVER	T02985A-01	11010	1
	15	*	BODY COVER GASKET	N14144	18000	1
	16		PIPE PLUG	P02	15079	1
	17	*	IMPELLER SHAFT	R10402	15010	1
	18	*	OIL SEAL	25227-230		1
	19		DOWEL PIN	21133-066		2
	20		HEX HD CAPSCREW	21632-597		8
	21		HEX HD CAPSCREW	B0504	15991	4
	22		LOCKWASHER	J05	15991	4
	23		PIPE PLUG	P06	15079	1
	24		AIR VENT FITTING	S2162		1
OPTIONAL:						
		L .	TEFLON SEAL ASSY	25271-743		1

^{*} INDICATES PARTS RECOMMENDED FOR STOCK

THE GORMAN-RUPP COMPANY • MANSFIELD, OHIO

For Warranty Information, Please Visit www.grpumps.com/warranty or call:

U.S.: 419-755-1280

Canada: 519-631-2870

International: +1-419-755-1352