PUBLICATION NUMBER PL-04069-01 May 5, 1994 Rev. C 11-7-2023



63E31-B

MANUAL PART 2 of 3

PARTS LIST WITH PERFORMANCE CURVE

Printed in U.S.A.

THE GORMAN-RUPP COMPANY • MANSFIELD, OHIO

©1994 The Gorman-Rupp Company

Register your new Gorman-Rupp pump online at www.grpumps.com

Valid serial number and e-mail address required.

RECORD YOUR PUMP MODEL AND SERIAL NUMBER

Please record your pump model and serial number in the spaces provided below. Your Gorman-Rupp distributor needs this information when you require parts or service.

Pump Model:

Serial Number:

PERFORMANCE CURVE – SECTION A

RECORDING MODEL AND SERIAL NUMBERS

Please record the pump model and serial number in the spaces provided below and in the separate <u>Installation/Operation Manual</u> accompanying your pump. Your Gorman-Rupp distributor needs this information when you require parts or service.

Pump Model:

Serial Number:

WARRANTY INFORMATION

The pump warranty is provided as part of Gorman-Rupp's support program for customers who operate and maintain their equipment as described in this manual and other accompanying literature. Please note that should the equipment be abused or modified to change its performance beyond the original factory specifications, the warranty will become void and any claim will be denied.

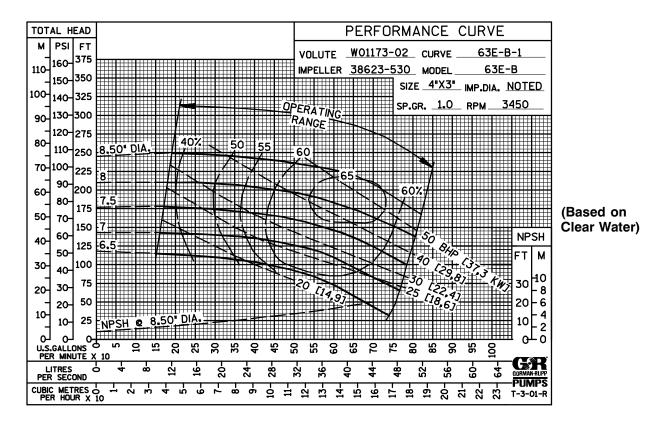
PERFORMANCE CURVES

The performance curves on the following page are based on 70° F (21° C) clear water (or corrected to .80 specific gravity) at sea level with minimum suction lift. Since pump installations are seldom identical, your performance may be different due to such factors as viscosity, specific gravity, elevation, temperature, and impeller trim.

If your pump serial number is followed by an "N", your pump is **NOT** a standard production model. Contact the Gorman-Rupp Company to verify performance or part numbers.



Pump speed and operating condition points must be within the continuous performance range shown on the curve(s).

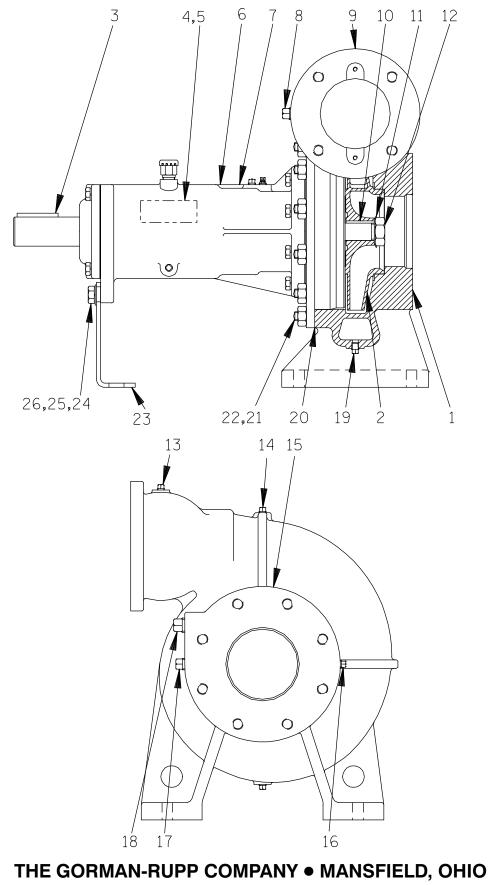


(Based on Petroleum Products)

Performance Curves – Model 63E31–B

63E31-B

S/N 1116886N Up PUMP ISSUE 1



GORMAN-RUPP OF CANADA LIMITED • ST. THOMAS, ONTARIO, CANADA

©1994 The Gorman-Rupp Company

Printed in U.S.A.

1 of 4

S/N 1116886N Up PUMP ISSUE 1

PARTS LIST Pump Model 63E31-B

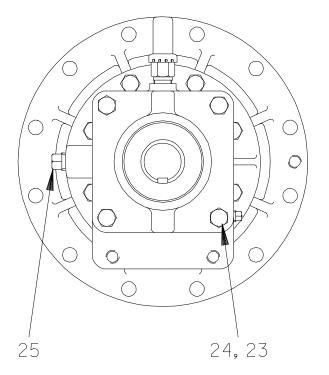
If your pump serial number is followed by an "N", your pump is **NOT** a standard production model. Contact the Gorman-Rupp Company to verify part numbers.

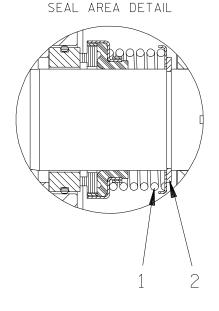
ITEM NO.	PART NAME	PART NUMBER	MAT'L CODE	QTY	ITEM NO.	PART NAME		MAT'L CODE	QTY
1	PUMP CASING	W01173-02	11010	1	18	PIPE PLUG	P08	15079	1
2 *	IMPELLER	38623-530	13048	1	19	PIPE PLUG	P02	15079	1
3 *	SHAFT KEY	N0611	15990	1	20	* PUMP CASING GASKE	T R12531	19060	1
4	NAME PLATE	2613ED	13990	1	21	STUD	C0807	15991	12
5	DRIVE SCREW	BM#04-03	15990	2	22	HEX NUT	D08	15991	12
6	LUBE DECAL	38816-081		1	23	BRG HSG SUPPORT	R12852-01	15990	1
7	BRG HOUSING ASSY	R12851-01		1	24	HEX HD CAPSCREW	B0805	15991	2
8	PIPE PLUG	P06	15079	1	25	LOCKWASHER	J08	15991	2
9	DISCHARGE STICKER	6588BJ		1	26	FLAT WASHER	K08	15991	2
10 *	IMPELLER KEY	N0403	15990	1					
11	IMPELLER LOCKWASHEF	23962-519		1	NOT	SHOWN:			
12	IMPELLER NUT	K75776	15111	1		* DISCH FLANGE GASK	ET N14147	19060	1
13	PIPE PLUG	P02	15079	1	-	* SUCT FLANGE GASKE	T 11589GA	19060	1
14	PIPE PLUG	P02	15079	1		INSTRUCTION TAG	38817-011		1
15	SUCTION STICKER	6588AG		1					
16	PIPE PLUG	P02	15079	1	OPTI	ONAL:			
17	PIPE PLUG	P06	15079	1	1	COMPANION FLANGE	K33850		1

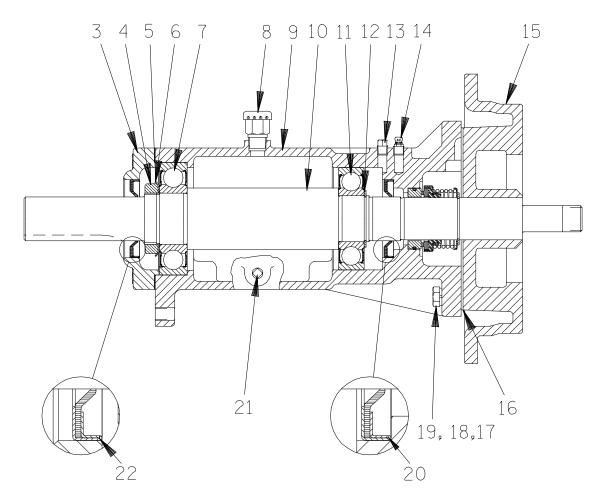
 $\ensuremath{\,\times\,}$ INDICATES PARTS RECOMMENDED FOR STOCK

2 of 4 THE GORMAN-RUPP COMPANY • MANSFIELD, OHIO GORMAN-RUPP OF CANADA LIMITED • ST. THOMAS, ONTARIO, CANADA Printed in U.S.A. Page 60.3 E1.5 [©]1994 The Gorman-Rupp Company

S/N 1116886N Up PUMP ISSUE 1







THE GORMAN-RUPP COMPANY • MANSFIELD, OHIO Printed in U.S.A.

GORMAN-RUPP OF CANADA LIMITED • ST. THOMAS, ONTARIO, CANADA

05/05/94 Rev. A 05/26/10 ©1994 The Gorman-Rupp Company

3 of 4

S/N 1116886N Up PUMP ISSUE 1

ITEM NO. PA		PART NAME	PART NUMBER	MAT'L CODE	QTY
			NUMBER	CODE	~
1	*	SEAL ASSEMBLY	25271-921		1
2		RETAINING RING	24124-243		1
3		BEARING CAP	R12770-02	10010	1
4		BEARING LOCK NUT	23962-011		1
5	*	BEARING CAP GASKET	N18938-01	18000	1
6		BRG LOCKWASHER	23962-511		1
7	*	OUTBOARD BEARING	23282-011		1
8		AIR VENT	S1703		1
9		BEARING HOUSING	W01172-03	11010	1
10	*	IMPELLER SHAFT	T08466-02	15010	1
11	*	INBOARD BEARING	23282-010		1
12		BEARING RET RING	24124-245		1
13		PIPE PLUG	P02	15079	1
14		AIR VENT FITTING	S2162		1
15		BODY COVER	T07826-04	11010	1
16	*	BODY COVER GASKET	N14144	18000	1
17		HEX HD CAPSCREW	B0605	15991	8
18		LOCKWASHER	J06	15991	8
19		DOWEL PIN	21133-066		2
20	*	OIL SEAL	25227-240		1
21		PIPE PLUG	P02	15079	1
22	*	OIL SEAL	25227-240		1
23		LOCKWASHER	J06	15991	4
24		HEX HD CAPSCREW	B0605	15991	4
25		PIPE PLUG	P06	15079	1

PARTS LIST R12851–01 Bearing Housing Assembly

***** INDICATES PARTS RECOMMENDED FOR STOCK

THE GORMAN-RUPP COMPANY • MANSFIELD, OHIO GORMAN-RUPP OF CANADA LIMITED • ST. THOMAS, ONTARIO, CANADA Printed in U.S.A.

Page 60.3 E1.5

4 of 4

©1994 The Gorman-Rupp Company

Printed in U.S.A. 05/05/94 Rev. A 05/26/10 For U.S. and International Warranty Information, Please Visit www.grpumps.com/warranty or call: U.S.: 419-755-1280 International: +1-419-755-1352

For Canadian Warranty Information, Please Visit www.grcanada.com/warranty or call: 519-631-2870

THE GORMAN-RUPP COMPANY

MANSFIELD, OHIO GORMAN-RUPP OF CANADA LIMITED

ST. THOMAS, ONTARIO, CANADA