PUBLICATION NUMBER PL-04071-01 May 5, 1994 Rev. D 10-31-23



PUMP MODEL 65A31-B

MANUAL PART 2 of 3

PARTS
LIST
WITH
PERFORMANCE CURVE

GORMAN-RUPP PUMPS

www.grpumps.com

Register your new Gorman-Rupp pump online at www.grpumps.com

Valid serial number and e-mail address required.

RECORD YOUR PUMP MODEL AND SERIAL NUMBER

Please record your spaces provided b needs this information	elow. Your	Gorman-Rupp	distributor
Pump Model:			
Serial Number:			

PL-04071 60 SERIES PUMP

PERFORMANCE CURVE - SECTION A

RECORDING MODEL AND SERIAL NUMBERS

Please record the pump model and serial number in the spaces provided below and in the separate <u>Installation/Operation Manual</u> accompanying your pump. Your Gorman-Rupp distributor needs this information when you require parts or service.

Pump Model:	
Serial Number:	

WARRANTY INFORMATION

The pump warranty is provided as part of Gorman-Rupp's support program for customers who operate and maintain their equipment as described in this manual and other accompanying literature. Please note that should the equipment be abused or modified to change its performance beyond the original factory specifications, the warranty will become void and any claim will be denied.

PERFORMANCE CURVES

The performance curves on the following page are based on 70°F (21°C) clear water (or corrected to .80 specific gravity) at sea level with minimum suction lift. Since pump installations are seldom identical, your performance may be different due to such factors as viscosity, specific gravity, elevation, temperature, and impeller trim.

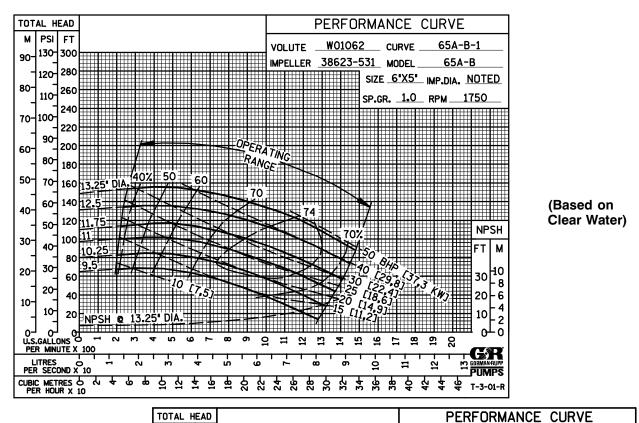
If your pump serial number is followed by an "N", your pump is **NOT** a standard production model. Contact the Gorman-Rupp Company to verify performance or part numbers.



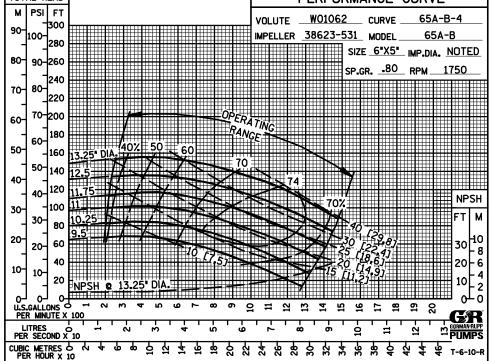
Pump speed and operating condition points must be within the continuous performance range shown on the curve(s).

PARTS LIST MANUAL PAGE A – 1

60 SERIES PUMP PL—04071



(Based on Petroleum Products)



Performance Curves - Model 65A31-B

PAGE A – 2 PART LIST MANUAL

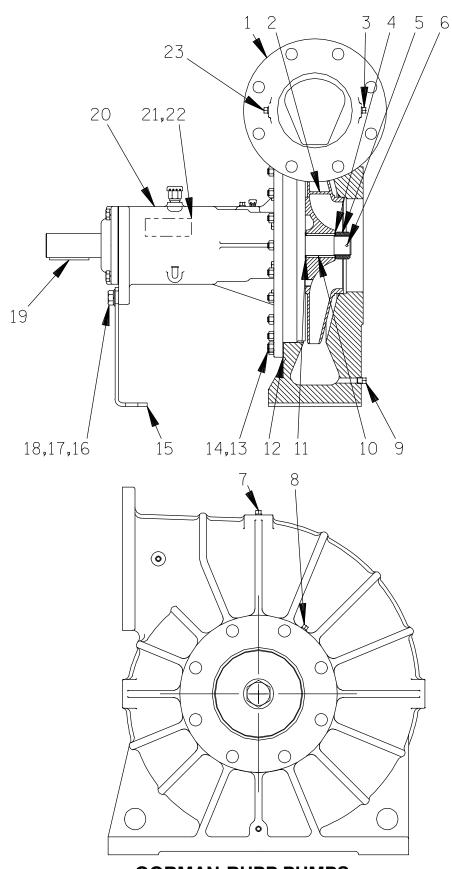
PL-04071 60 SERIES PUMP

This Page Intentionally Blank

PARTS LIST MANUAL PAGE A – 3

65A31-B

S/N 1049980 Up PUMP ISSUE 1



GORMAN-RUPP PUMPS

www.grpumps.com

©1994 Gorman-Rupp Pumps

S/N 1049980 Up PUMP ISSUE 1

PARTS LIST Pump Model 65A31—B

If your pump serial number is followed by an "N", your pump is **NOT** a standard production model. Contact the Gorman-Rupp Company to verify part numbers.

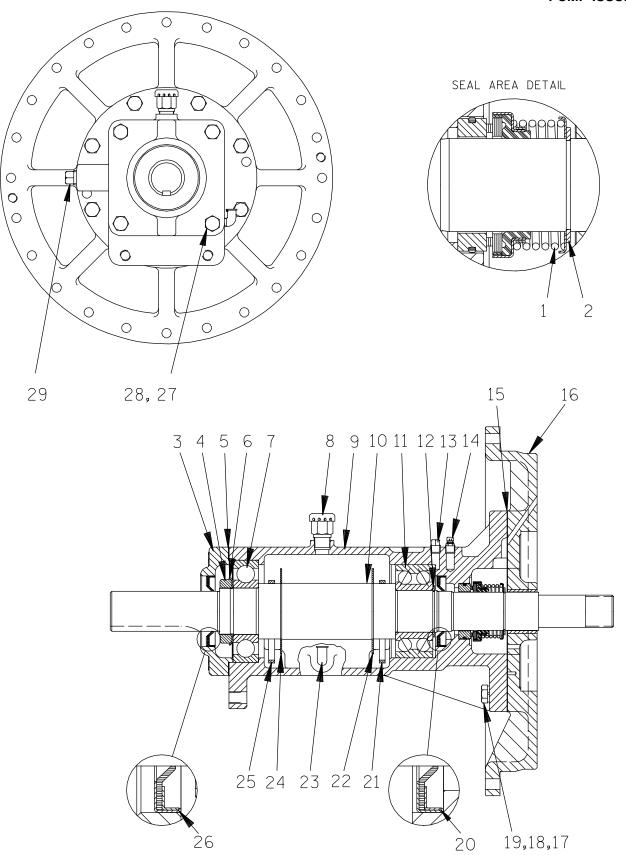
ITEM NO.	PART NAME	PART NUMBER	MAT'L CODE	QTY	ITEM NO.	PART NAME	PART NUMBER	MAT'L CODE	QTY
☞1 2 *	PUMP CASING IMPELLER	SEE NOTE B 38623-531	ELOW 13048	1	18	FLAT WASHER	K08	15991	2
⊋ 3 4	PIPE PLUG IMPELLER WASHER	P02 K76643	15046 15079 15991	1	20	BRG HOUSING ASSY	N0611 R12948-0		1
5 6	IMPELLER WASHER IMPELLER NUT SPIRAL PIN	K88233 21137-079	15111	1	21 22	NAME PLATE DRIVE SCREW	2613ED BM#04-03	13990 15990	1 2
₽7	PIPE PLUG	P02	15079	1	<u>⊫</u> 23	PIPE PLUG	P02	15079	1
□ 8 □ 9	PIPE PLUG PIPE PLUG	P02 P02	15079 15079	1		SHOWN: [₭] DISCH FLANGE GASKE	T 1678G	19060	1
10 * 11	IMPELLER KEY IMPELLER WASHER	K79330 K76643	16120 15991	2 1	1	SUCT FLANGE GASKET	1679G	19370	1
12 [*] ⊯13	F PUMP CASING GASKET STUD	N15237-21 C0606-1/2	19060 15991	1 24		G-R DECAL DISCHARGE STICKER	GR-03 6588BJ		1
14 15	HEX NUT BRG HSG SUPPORT	D06 R12852-02	15991 15990	24 1		ROTATION DECAL SUCTION STICKER	2613M 6588AG		1 1
16 17	HEX HD CAPSCREW LOCKWASHER	B0805 J08	15991 15991	2 2		INSTRUCTION TAG BEARING LUBE DECAL	38817-011 38816-074		1 1

^{*} INDICATES PARTS RECOMMENDED FOR STOCK

INCLUDED WITH REPAIR 46474-335 --- 1
PUMP CASING ASSY

65A31-B

S/N 1049980 Up PUMP ISSUE 1



GORMAN-RUPP PUMPS

www.grpumps.com

3 of 4

S/N 1049980 Up PUMP ISSUE 1

PARTS LIST R12948-01 Bearing Housing Assembly

ITEM NO.		PART NAME	PART NUMBER	MAT'L CODE	QTY
1	*	SEAL ASSEMBLY	25271-921		1
2		RETAINING RING	24124-243		1
3		BEARING CAP	R12770-02	10010	1
4		BEARING LOCK NUT	23962-011		1
5	*	BEARING CAP GASKET	N18938-01	18000	1
6		BRG LOCKWASHER	23962-511		1
7	*	OUTBOARD BEARING	S1077		1
8		AIR VENT	S1703		1
9		BEARING HOUSING	W01172-04	11010	1
10	*	IMPELLER SHAFT	T08656-02	15010	1
11	*	INBOARD BEARING	23421-410		1
12		BEARING RET RING	24124-245		1
13		PIPE PLUG	P02	15079	1
14		AIR VENT FITTING	S2162		1
15	*	BODY COVER GASKET	R12923	18000	1
16		BODY COVER	T03712-20	11010	1
17		HEX HD CAPSCREW	21632-599		8
18		LOCKWASHER	J06	15991	8
19		DOWEL PIN	21133-108		2
20	*	OIL SEAL	25227-240		1
21		OIL RING	K86483	15030	1
22		OIL RING STOP	K76632-01		1
23		OILER	26713-054		1
24		OIL RING STOP	K76632-01		1
25		OIL RING	K86483	15030	1
26	*	OIL SEAL	25227-240		1
27		HEX HD CAPSCREW	21632-597		4
28		LOCKWASHER	J06	15991	4
29		PIPE PLUG	P06	15079	1
OPTIONA	L:				
		TEFLON SEAL	25271-761		1

^{*} INDICATES PARTS RECOMMENDED FOR STOCK

GORMAN-RUPP PUMPS

For U.S. and International Warranty Information, Please Visit www.grpumps.com/warranty or call:

U.S.: 419-755-1280 International: +1-419-755-1352

For Canadian Warranty Information,
Please Visit www.grcanada.com/warranty
or call:
519-631-2870