PARTS LIST WITH PERFORMANCE CURVE

> THE GORMAN-RUPP COMPANY • MANSFIELD, OHIO www.grpumps.com

GORMAN-RUPP OF CANADA LIMITED • ST. THOMAS, ONTARIO, CANADA Printed in U.S.A.

©Copyright by the Gorman-Rupp Company



PUMP MODEL RD3A31–BAR



Use With: OM-03989 MR-03991 PUBLICATION NUMBER PL-04073-02 May 17, 1999 Rev. B 09-25-12

Register your new Gorman-Rupp pump online at www.grpumps.com

Valid serial number and e-mail address required.

RECORD YOUR PUMP MODEL AND SERIAL NUMBER

Please record your pump model and serial number in the spaces provided below. Your Gorman-Rupp distributor needs this information when you require parts or service.

Pump Model:

Serial Number:

PERFORMANCE CURVE – SECTION A

RECORDING MODEL AND SERIAL NUMBERS

Please record the pump model and serial number in the spaces provided below and in the separate <u>Installation/Operation Manual</u> accompanying your pump. Your Gorman-Rupp distributor needs this information when you require parts or service.

Pump Model:

Serial Number:

WARRANTY INFORMATION

The pump warranty is provided as part of Gorman-Rupp's support program for customers who operate and maintain their equipment as described in this manual and other accompanying literature. Please note that should the equipment be abused or modified to change its performance beyond the original factory specifications, the warranty will become void and any claim will be denied.

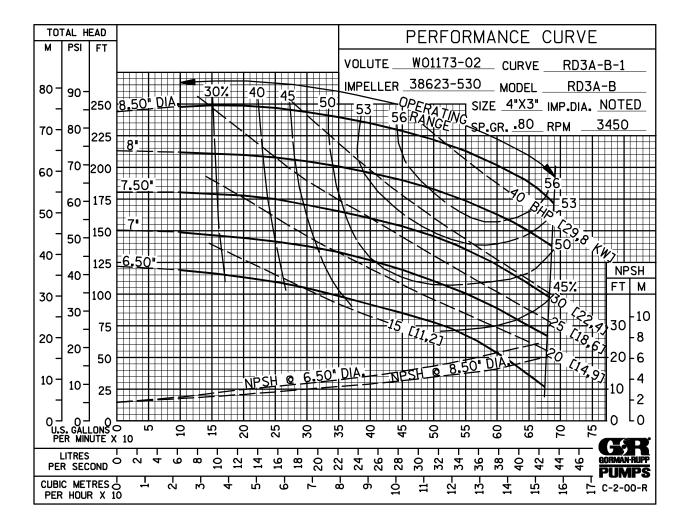
PERFORMANCE CURVE

The performance curve on the following page is based on 70° F (21° C) clear water at sea level, corrected to 0.80 specific gravity, with minimum suction lift. Since pump installations are seldom identical, your performance may be different due to such factors as viscosity, specific gravity, elevation, temperature, and impeller trim.

If your pump serial number is followed by an "N", your pump is **NOT** a standard production model. Contact the Gorman-Rupp Company to verify performance or part numbers.



Pump speed and operating condition points must be within the continuous performance range shown on the curve(s).

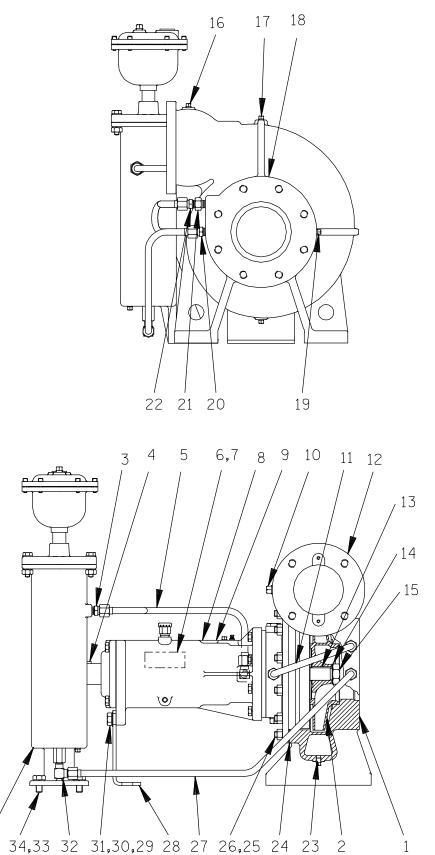


Performance Curve – Model RD3A31–BAR

This Page Intentionally Blank

RD3A31-BAR

S/N 1204949 Up PUMP ISSUE 2



THE GORMAN-RUPP COMPANY ● MANSFIELD, OHIO 05/17/99 GORMAN-RUPP OF CANADA LIMITED ● ST. THOMAS, ONTARIO, CANADA Printed in U.S.A. Revised 09/25/12 ©Copyright by the Gorman-Rupp Company Page 120.3 A15

35

S/N 1204949 Up PUMP ISSUE 2

PARTS LIST Pump Model RD3A31-BAR

If your pump serial number is followed by an "N", your pump is NOT a standard production model. Contact the Gorman-Rupp Company to verify part numbers.

ITEM NO.	PART NAME	PART NUMBER	MAT'L CODE	QTY	ITEM NO.	PART NAME		MAT'L CODE	QTY
1	PUMP CASING	W01173-02	11010	1	24 *	+ PUMP CASING GASKET	R12531	20000	1
2 *	IMPELLER	38623-530	13048	1	25	STUD	C0807	15991	12
3	CONNECTOR	25812-214		1	26	HEX NUT	D08	15991	12
4 *	SHAFT KEY	N0611	15990	1	27	RETURN TUBE ASSY	46335-086		1
5	DISCH TUBE ASSY	46335-091		1	28	BEARING HSG SUPPOR	RT R12852-01	15990	1
6	NAME PLATE	2613DZ	13990	1	29	HEX HD CAPSCREW	B0805	15991	2
7	DRIVE SCREW	BM#04-03	17000	2	30	LOCKWASHER	J08	15991	2
8	LUBE DECAL	38816-081		1	31	FLAT WASHER	K08	15991	2
9	BRG HOUSING ASSY	44143-108		1	32	MALE ELBOW	25812-011		1
10	PIPE PLUG	P06	15079	1	33	HEX HD CAPSCREW	B0805	15991	2
11	SUCT TUBE ASSY	46335-076		1	34	LOCKWASHER	J08	15991	2
12	DISCHARGE STICKER	6588BJ		1	35 •	AIR RELEASE VALVE	GRP33-06/	۹	1
13 *	IMPELLER KEY	K79329-23	15990	1					
14	LOCKWASHER	23962-506		1	NOT S	SHOWN:			
15	IMPELLER NUT	K75776	15111	1	*	CISCH CHK VALVE GSK	T 11589GA	18000	1
16	PIPE PLUG	P02	15079	1	*	CISCH FLANGE GASKE	T N14147	18000	1
17	PIPE PLUG	P02	15079	1		INSTRUCTION TAG	38817-011		1
18	SUCTION STICKER	6588AG		1		ROTATION DECAL	2613M		1
19	PIPE PLUG	P02	15079	1					
20	CONNECTOR	25812-214		1	OPTIC	NAL:			
21	STRAINER	26841-094		1	COMPANION FLANGES (SUCT AND DISCHARGE)				
22	CONNECTOR	25812-214		1		-COMPANION FLG KIT			<u></u> 1
23	PIPE PLUG	P02	15079	1		STEEL TUBING KIT	48263-511		1

* INDICATES PARTS RECOMMENDED FOR STOCK

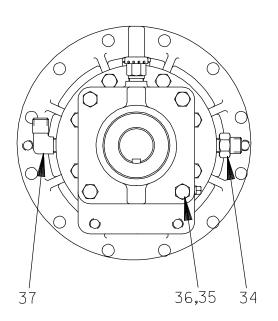
† ALL ROTO-PRIME™ IMPELLERS ARE TRIMMED.

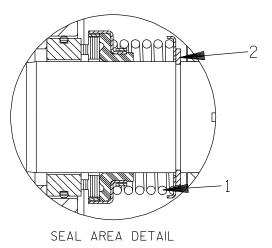
• SEE ACCOMPANYING LITERATURE FOR INDIVIDUAL PARTS, MAINTENANCE AND REPAIR.

05/17/99

RD3A31-BAR

S/N 1204949 Up PUMP ISSUE 2





3 9 10 11 12 13 14 15 16 17,18 19 20 5 8 4 6 21 22 Report c 1 23 24 27 26 25 32 30,29,28 33 31

THE GORMAN-RUPP COMPANY ● MANSFIELD, OHIO 05/17/99 GORMAN-RUPP OF CANADA LIMITED ● ST. THOMAS, ONTARIO, CANADA Printed in U.S.A. Revised 09/25/12 ©Copyright by the Gorman-Rupp Company Page 120.3 A15

RD3A31-BAR

S/N 1204949 Up PUMP ISSUE 2

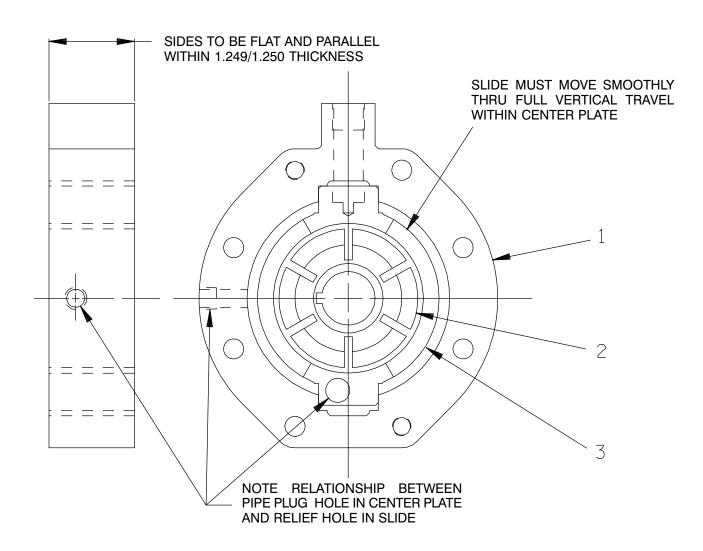
ITEM PART NAME NO.	PART NUMBER	MAT'L CODE	QTY	ITEM NO.	PART NAME		MAT'L CODE	QTY
1 $*$ SEAL ASSEMBLY	25271-921		1	25 †	CENTER PLATE GASK	ET N14145	18010	2
2 SEAL RETAINING RING	24124-243		1	26	PIPE PLUG	P06	15079	1
3 BEARING CAP	R12770-02	10010	1	27 🔻	CENTER PLATE GASK	ET N14145	18010	1
4 BEARING LOCK NUT	23962-011		1	28	HEX HD CAPSCREW	B0612	15991	8
5 $*$ BEARING CAP GASKET	N18938-01	18000	1	29	LOCKWASHER	J06	15991	8
6 TAB WASHER	23962-511		1	30	DOWEL PIN	21133–073		2
7 * OUTBOARD BEARING	23282-011		1	31 🔻	CIL SEAL	25227-240		1
8 AIR VENT	S1703		1	32	PIPE PLUG	P02	15079	1
9 BEARING HOUSING	W01172-03	11010	1	33 🔻	OIL SEAL	25227-240		1
10 * IMPELLER SHAFT	T08467-02	15010	1	34	CONNECTOR	26351-062		1
11 * BALL BEARING	23282-010		1	35	HEX HD CAPSCREW	B0605	15991	4
12 BEARING RET RING	24124-245		1	36	LOCKWASHER	J06	15991	4
13 PIPE PLUG	P02	15079	1	37	MALE ELBOW	26351-133		1
14 AIR VENT	S2162		1					
15 $*$ SPACER PLATE GASKET	N14144	18000	1	OPTIC	NAL:			
16 SPACER PLATE	N14129-02	11010	1		SST IMPELLER SHAFT	T08467–02	17080	1
17 PRESS REG SPRING CAP	K68064	15991	1		TEFLON SEAL ASSY	25271-761		1
18 $*$ SPRING CAP GASKET	K86067		1	OIL LUBE BEARING HOUSING ASSEMBLY				
19 $*$ PRESS REG SPRING	K76301		1			44143-111		1
20 BODY COVER	T07826-04	11010	1		INBOARD BEARING	G S1088		1
21 $*$ Rotor woodruff Key	K61559	15990	1		OUTBOARD BEAR	NG S1077		1
22 $*$ ROTOR BLADE	K79300-22		6		OIL CUP	26713-051		1
23 GROUP GRIND	42212-014		1		GROUP GRIND WITH	C.I. ROTOR		
24 * LOCATING PIN	21154-666		1	I	-C.I. GROUP GRIND	LK05403		1

PARTS LIST 44143–108 Bearing Housing Assembly

* INDICATES PARTS RECOMMENDED FOR STOCK

- † 2 GASKETS REQUIRED WHEN ROTOR OR SLIDE IS THICKER THAN CENTER PLATE.
- ALL OTHER COMPONENTS SAME AS STANDARD BEARING HOUSING ASSEMBLY.

S/N 1204949 Up PUMP ISSUE 2



PARTS LIST 42212-014 Group Grind

ITEM NO.	PART NAME	PART NUMBER	MAT'L CODE	QTY
1 2 3	CENTER PLATE ROTOR SLIDE	NOT AVAILABLE NOT AVAILABLE NOT AVAILABLE	 	1 1 1

NOTE: THE GROUP GRIND MUST BE REPLACED AS A COMPLETE UNIT: INDIVIDUAL PIECE PARTS ARE NOT SOLD SEPARATELY.

THE GORMAN-RUPP COMPANY • MANSFIELD, OHIO

GORMAN-RUPP OF CANADA LIMITED • ST. THOMAS, ONTARIO, CANADA Printed in U.S.A. 05/17/99 Revised 09/25/12 ©Copyright by the Gorman-Rupp Company Page 120.3 A15

5 of 5

For U.S. and International Warranty Information, Please Visit www.grpumps.com/warranty or call: U.S.: 419-755-1280 International: +1-419-755-1352

For Canadian Warranty Information, Please Visit www.grcanada.com/warranty or call: 519-631-2870

THE GORMAN-RUPP COMPANY

MANSFIELD, OHIO GORMAN-RUPP OF CANADA LIMITED

ST. THOMAS, ONTARIO, CANADA