

PUMP MODEL RD4A31—BAR

MANUAL PART 2 of 3

PARTS
LIST
WITH
PERFORMANCE CURVE

GORMAN-RUPP PUMPS

www.grpumps.com

Register your new Gorman-Rupp pump online at www.grpumps.com

Valid serial number and e-mail address required.

RECORD YOUR PUMP MODEL AND SERIAL NUMBER

Please record your spaces provided b needs this information	elow. Your	Gorman-Rupp	distributor
Pump Model:			
Serial Number:			

PL-04074 RD SERIES PUMP

PERFORMANCE CURVE - SECTION A

RECORDING MODEL AND SERIAL NUMBERS

Please record the pump model and serial number in the spaces provided below and in the separate <u>Installation/Operation Manual</u> accompanying your pump. Your Gorman-Rupp distributor needs this information when you require parts or service.

Pump Model:	
Serial Number:	

WARRANTY INFORMATION

The pump warranty is provided as part of Gorman-Rupp's support program for customers who operate and maintain their equipment as described in this manual and other accompanying literature. Please note that should the equipment be abused or modified to change its performance beyond the original factory specifications, the warranty will become void and any claim will be denied.

PERFORMANCE CURVE

The performance curve on the following page is based on 70°F (21°C) clear water at sea level, corrected to 0.80 specific gravity, with minimum suction lift. Since pump installations are seldom identical, your performance may be different due to such factors as viscosity, specific gravity, elevation, temperature, and impeller trim.

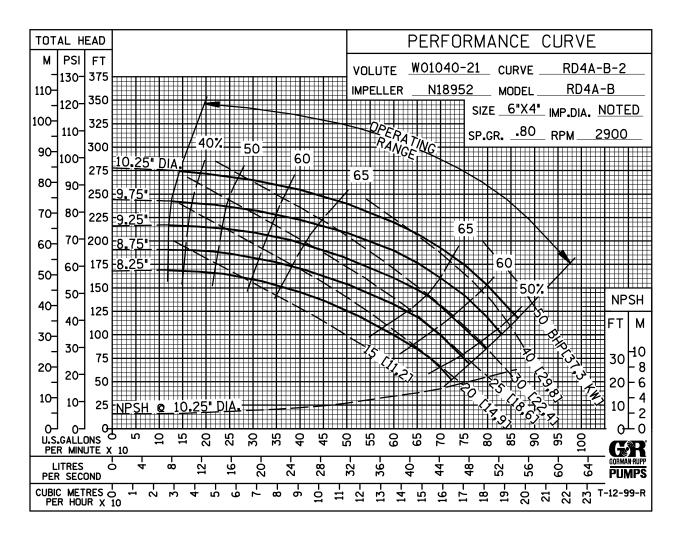
If your pump serial number is followed by an "N", your pump is **NOT** a standard production model. Contact the Gorman-Rupp Company to verify performance or part numbers.



Pump speed and operating condition points must be within the continuous performance range shown on the curve(s).

PARTS LIST MANUAL PAGE A – 1

RD SERIES PUMP PL—04074



Performance Curve — Model RD4A31—BAR

PAGE A – 2 PART LIST MANUAL

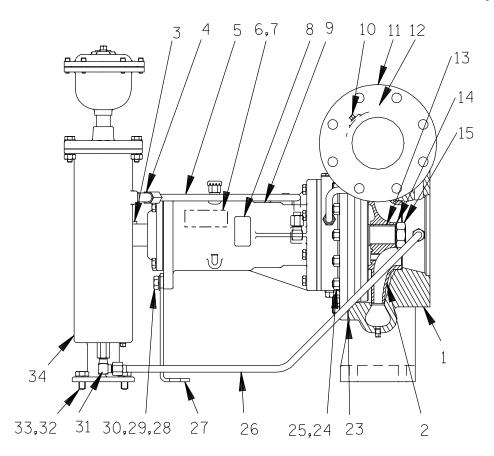
PL-04074 RD SERIES PUMP

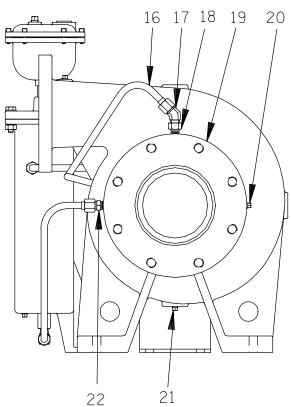
This Page Intentionally Blank

PARTS LIST MANUAL PAGE A – 3

RD4A31-BAR

S/N 1207610N Up PUMP ISSUE 2





GORMAN-RUPP PUMPS

www.grpumps.com

©1999 Gorman-Rupp Pumps

RD4A31-BAR

S/N 1207610N Up PUMP ISSUE 2

PARTS LIST Pump Model RD4A31—BAR

If your pump serial number is followed by an "N", your pump is **NOT** a standard production model. Contact the Gorman-Rupp Company to verify part numbers.

ITEM NO.	PART NAME	PART NUMBER	MAT'L CODE	QTY	ITEM NO.			MAT'L CODE	QTY
⊯ 1	PUMP CASING	SEE NOTE B	ELOW	1	22	MALE CONNECTOR	25812-214		1
2 *	IMPELLER	38628-548	13048	1	23 -	* PUMP CASING GASKET	R11618	20000	1
3 *	SHAFT KEY	N0611	15990	1	⊯24	STUD	C0807	15991	18
4	MALE ELBOW	25812-161		1	25	HEX NUT	D08	15991	18
5	DISCH TUBE ASSY	46335-067		1	26	RETURN TUBE ASSY	46335-081		1
6	NAME PLATE	2613DZ	13990	1	27	BEARING HSG SUPPOR	T R12852-02	15990	1
7	DRIVE SCREW	BM#04-03	17000	2	28	HEX HD CAPSCREW	B0805	15991	2
8	LUBE DECAL	38816-074		1	29	LOCKWASHER	J08	15991	2
9	BRG HOUSING ASSY	44143-106		1	30	FLAT WASHER	K08	15991	2
⊯10	PIPE PLUG	P02	15079	1	31	MALE ELBOW	25812-011		1
11	DISCHARGE STICKER	6588BJ		1	32	HEX HD CAPSCREW	B0805	15991	2
⊯12	PIPE PLUG	P02	15079	1	33	LOCKWASHER	J08	15991	2
13 *		K79330-23	15990	1	34 (AIR RELEASE VALVE	GRP33-06	Α	1
14	LOCKWASHER	S302		1	•	7	G GG GG.	•	•
15	IMPELLER NUT	K76645	15111	1	NOT	SHOWN:			
16	SUCTION TUBE ASSY	46335-066		1	_	* DISCH FLANGE GASKET	N14147	18000	1
17	MALE ELBOW	25812-161		1	I				•
18	STRAINER	26841-094		1	7	* SUCTION FLANGE GSK		18000	1
19	SUCTION STICKER	6588AG		1		INSTRUCTION TAG	38817-011		1
⊯20	PIPE PLUG	P02	15079	1		ROTATION DECAL	2613M		1
⊯21	PIPE PLUG	P02	15079	1		G-R DECAL	GR-03		1

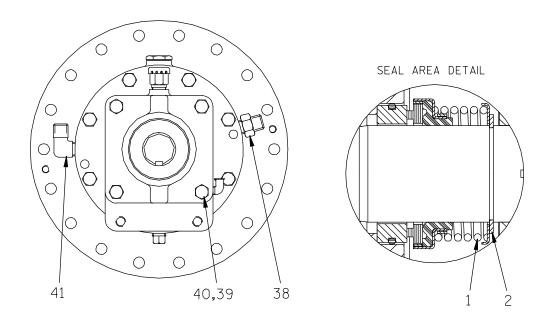
^{*} INDICATES PARTS RECOMMENDED FOR STOCK

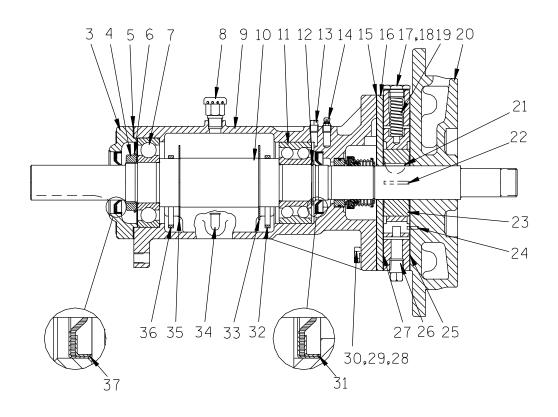
- † ALL ROTO-PRIME® IMPELLERS ARE TRIMMED.
- SEE ACCOMPANYING LITERATURE FOR INDIVIDUAL PARTS, MAINTENANCE AND REPAIR.
- INCLUDED WITH REPAIR 46474—343 ——— 1
 PUMP CASING ASSY

GORMAN-RUPP PUMPS

B RD4A31-BAR

S/N 1207610N Up PUMP ISSUE 2





GORMAN-RUPP PUMPS

www.grpumps.com

3 of 5

RD4A31-BAR

S/N 1207610N Up PUMP ISSUE 2

PARTS LIST 44143-106 Bearing Housing Assembly

ITEM PART NAME NO.	PART NUMBER	MAT'L CODE	QTY	ITEM NO.	PART NAME	PART NUMBER	MAT'L CODE	QTY
1 * SEAL ASSEMBLY	25271-921		1	26	PIPE PLUG	P06	15079	1
2 SEAL RETAINING RING	24124-243		1	27 🗦	[₭] CENTER PLATE GASKE	T R10150	19210	1
3 BEARING CAP	R12770-02	10010	1	28	HEX HD CAPSCREW	B0612	15991	8
4 BEARING LOCK NUT	23962-011		1	29	LOCKWASHER	J06	15991	8
5 ★ BEARING CAP GASKET	N18938-01	18000	1	30	DOWEL PIN	21133-113	3	2
6 TAB WASHER	23962-511		1	31 🗦	[₭] OIL SEAL	25227-240)	1
7 [★] OUTBOARD BEARING	S1077		1	32	SLINGER RING	K86483	15030	1
8 AIR VENT	S1703		1	33	SLINGER RING STOP	K76632-0	l –––	1
9 BEARING HOUSING	W01172-04	11010	1	34	OILER	26713-054		1
10 ★ IMPELLER SHAFT	T08623-02	15010	1	35	SLINGER RING STOP	K76632-0		1
11 * BALL BEARING	23421-410		1	36	SLINGER RING	K86483	15030	1
12 BEARING RET RING	24124-245		1	37 🗦	[₭] OIL SEAL	25227-240)	1
13 PIPE PLUG	P02	15079	1	38	CONNECTOR	25812-214		1
14 AIR VENT	S2162		1	39	HEX HD CAPSCREW	B0605	15991	4
15 $*$ SPACER PLATE GASKET	R12923	18000	1	40	LOCKWASHER	J06	15991	4
16 SPACER PLATE	R12771-02	11010	1	41	MALE ELBOW	25812-011		1
17 PRESS REG SPRING CAP	K68064	15991	1					
18 [★] SPRING CAP GASKET	K86067		1	NOT S	SHOWN:			
19 ★ PRESS REG SPRING	K82659		1		PIPE PLUG	P02	15079	1
20 BODY COVER	T06762-21	11010	1					
21 * ROTOR WOODRUFF KEY	K61559	15990	1	OPTIO	ONAL:			
22 * ROTOR BLADE	K79300-22		6		SST IMPELLER SHAFT	T08623-02	17080	1
23 GROUP GRIND	42212-015		1		TEFLON SEAL ASSY	25271-761		1
24 [★] LOCATING PIN	21154-666		1		GROUP GRIND WITH C.	I. ROTOR		
25 † CENTER PLATE GASKET	R10150	19210	2	I	-C.I. GROUP GRIND	LK5411		1

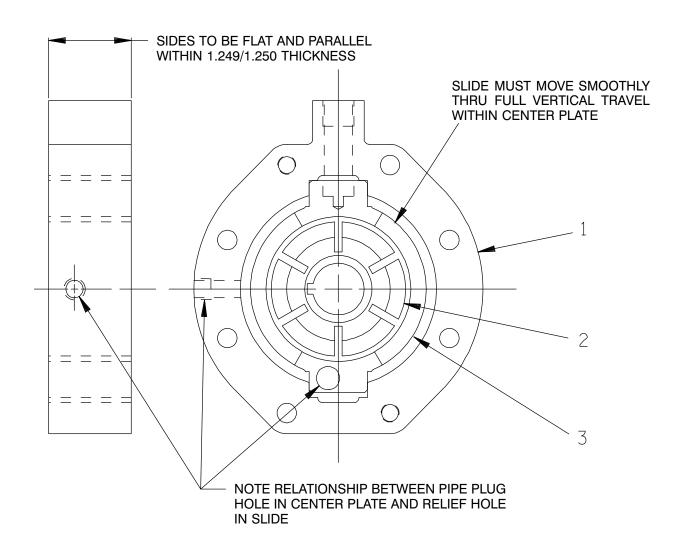
st INDICATES PARTS RECOMMENDED FOR STOCK

GORMAN-RUPP PUMPS

 $[\]dagger$ $\,\,$ 2 GASKETS REQUIRED WHEN ROTOR OR SLIDE IS THICKER THAN CENTER PLATE.

B RD4A31-BAR

S/N 1207610N Up PUMP ISSUE 2



PARTS LIST 42212-015 Group Grind

ITEM NO.	PART NAME	PART NUMBER	MAT'L CODE	QTY
1	CENTER PLATE	NOT AVAILABLE		1
2	ROTOR	NOT AVAILABLE		1
3	SLIDE	NOT AVAILABLE		1

NOTE: THE GROUP GRIND MUST BE REPLACED AS A COMPLETE UNIT: INDIVIDUAL PIECE PARTS ARE NOT SOLD SEPARATELY.

GORMAN-RUPP PUMPS

www.grpumps.com

5 of 5

For U.S. and International Warranty Information, Please Visit www.grpumps.com/warranty or call:

U.S.: 419-755-1280 International: +1-419-755-1352

For Canadian Warranty Information,
Please Visit www.grcanada.com/warranty
or call:
519-631-2870