Use With: OM--04151

MR--04269



# PUMP MODELS S3B18 230V 1P S3B18 230V/460V/575V 3P

**PARTS** LIST PERFORMANCE CURVE PL--04179 S SERIES PUMP

### PERFORMANCE CURVE - SECTION A

# RECORDING MODEL AND SERIAL NUMBERS

Please record the pump model and serial number in the spaces provided below and in the separate <u>Installation/Operation Manual</u> accompanying your pump. Your Gorman-Rupp distributor needs this information when you require parts or service.

Pump Model:	
Serial Number:	

#### WARRANTY INFORMATION

The pump warranty is provided as part of Gorman-Rupp's support program for customers who operate and maintain their equipment as described in this manual and other accompanying literature. Please note that should the equipment be abused or modified to change its performance beyond the original factory specifications, the warranty will become void and any claim will be denied.

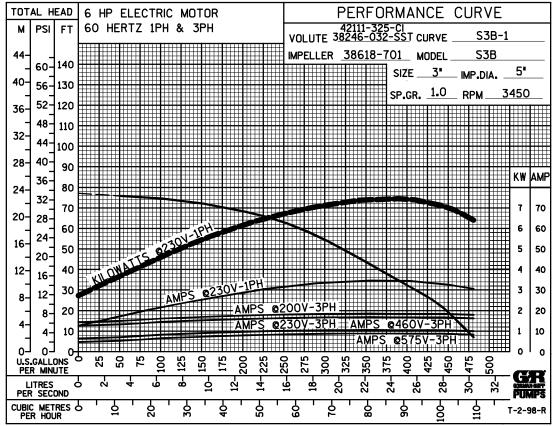
#### PERFORMANCE CURVES

The performance curve below is based on 70° F (21° C) clear water at sea level. Since pump installations are seldom identical, your performance may be different due to such factors as viscosity, specific gravity, elevation, temperature, and impeller trim.

If your pump serial number is followed by an "N", your pump is **NOT** a standard production model. Contact the Gorman-Rupp Company to verify performance or part numbers.



Pump speed and operating condition points must be within the continuous performance range shown on the curve(s).

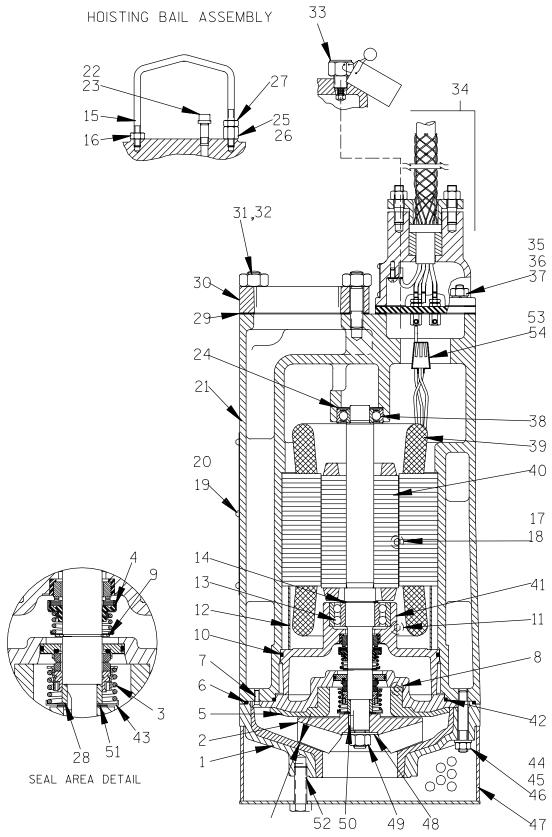


Performance Curve – Model S3B18 – All Voltages

PARTS LIST MANUAL PAGE A -- 1

# S3B18 230V 1P S3B18 230V/460V/575V 3P

S/N 1217899 Up PUMP ISSUE 4



# THE GORMAN-RUPP COMPANY • MANSFIELD, OHIO

### S/N 1217899 Up PUMP ISSUE 4

If your pump serial number is followed by an "N", your pump is **NOT** a standard production model. Contact the Gorman-Rupp Company to verify part numbers.

	PART NAME	PART	MAT'L	QTY	I	PART NAME	PART	MAT'L	QTY
NO.		NUMBER	CODE		NO.		NUMBER	CODE	
1	SUCTION HEAD ASSY	42111 – 325	24010	1	46	LOCKWASHER	J06	17000	6
	IMPELLER	38618 – 701		1	47	STRAINER ASSY	46611-006		1
	LOWER SEAL ASSEMBLY			1	48	FLAT WASHER	KB08	17000	1
					49	IMPELLER NUT	22561 – 145		1
	UPPER SEAL	S1832	24010	1		K IMPELLER KEY	N0302 1/2	17000	1
5 , **	SEAL PLATE ASSY	42111-064		1		K IMPELLER ADJ SHIM SET			
	MOTOR HSG O-RING	25152 – 270		1	51 /	NYLOCK CAPSCREW	21 BT0806	17090 17000	1 3
7	FLT HD MACHINE SCREW		17000	2	52	CONNECTOR	DIUOUO	17000	ა
8	SEAL CAVITY DRAIN PLUG		17000	1	33	-230V 1P & 575V 3P	DOES NOT	V DDI A	
9 10 ¥	SEAL RETAINING RING	S362		1		-230V IP & 575V 3P -230V 3P	S1718		1
	INTERMEDIATE O-RING	25152 – 258		1			S1718 S1718		1 3
11	MTR CAVITY DRAIN PLUG		17000	1	54	-460V 3P	31/18		3
12	MOTOR BUSHING	31173-017		1	] 54	HEAT-SHRINK TUBE - 230V 1P & 575V 3P	DOES NOT	V DDI A	
	LOWER BALL BEARING	23425-007		1					1
14	BRG SNAP RING	S1831	45007	1		– 230V 3P – 460V 3P	31411 – 235 31411 – 235		1 3
15	HOISTING BAIL	31926-009		1		-400V SF	31411-233	17400	3
16	HEX NUT	D08	17000	1	NOT	SHOWN:			
17	SOCKET HD PIPE PLUG	PC04	17000	1	I NOTS	MOTOR PLATE			
18 10	ALLEN HD SETSCREW	GA0603	15990	1		-230V 1P & 575V 3P	DOES NOT	ΛDDI ∨	
19	NAME PLATE	2613CY	17020	1					1
20	DRIVE SCREW	BM#04-03	17000	6		-230V 3P & 460V 3P	10436	17000	1
21	MOTOR HOUSING - 230V 1P	20211 012	12040	1		DRIVE SCREW	DOES NOT	V DDI A	
		38311-013		1 1		-230V 1P & 575V 3P -230V 3P & 460V 3P	DOES NOT BM#04-03		4
22	– 230V/460V/575 3P PIPE CAP	38311 – 012 25471 – 223		1 1		SUB PUMP OIL	9568		4 1
22	HVY PIPE NIPPLE	25471-223 THA0608	15079	1		CONTROL BOX ASSY	9000		ı
23 24	BRG SPRING WASHER	S1554	15079	1		-230V 1P	27511 – 107		1
24 25	STUD	C0806	17000	1		-230V 1P -230V 3P	27511-107		1
26	COUPLING NUT	31811-019		1		-230V 3P -460V 3P	27515-564		1
20 27	HEX NUT	D08	17000	1		- 460V 3P - 575V 3P	27515-562		1
28	SHAFT SLEEVE	13878	17000	1		MOTOR VOLTAGE TAG	2/313-305		ı
	DISCH FLANGE GSKT	38687 – 045		1		-230V 1P	38816-098		1
30	DISCHARGE FLANGE	38641-006		1		-230V 1P -230V 3P	38816-098		1
30	STUD	C0809	17000	3			38816-094		1
32	HEX NUT	D08	17000	3		– 460V 3P – 575V 3P	38816-093		1
	RELIEF VALVE ASSY	46431 – 608		1		IMPELLER PULLER	10285		1
33 ^\ 34	TERM HSG/CABLE ASSY	47367 – 082		1		CABLE TIE	27111 – 212		1
34 35	HEX NUT	47367-082 D05	17000	4			2/11/1-2/2		'
36	LOCKWASHER	J05	17000	4		HEATER PACK -230V 1P	DOES NOT	∧DDI ∨	
30 37	STUD	C0506	17000	4		-230V 1P -230V 3P	27521 – 206		1
	UPPER BALL BEARING					- 460V 3P	27521-206		1
38 ↑ 39	STATOR	S1044		1		- 460V 3P - 575V	27521 – 203		-
37	-230V 1P	47113-860		1		-0/0V	21021-203		1
	-230V 1P -230V 3P & 460V 3P	47113-860		1	ODTIC	DNAL:			
	-575V 3P	47113-862		1	ı		110000		1
40 <del>¥</del>	ROTOR & SHAFT ASSY	+/113-00Z				REPAIR GASKET SET	11000S		1
40 ↑	-230V 1P	47112-805		1		STAGING ADAPTOR KIT	48272-015		1
	-230V/460V/575V 3P	47112-805		1 1		D LEVEL DEVICES:	CDD40 02	or CDD40	061
41	INTERMEDIATE	38311-803		1		DIAPHRAGM TYPE	GRP48-03		
	SEAL PLATE O-RING					FLOAT TYPE	27471 – 180		1
		S2194	17000	1		120 VOLT CONTROL	07504 004		4
	SEAL SPRING RETAINER	8793	17990	1		-230V 1P	27521 – 324		1
44 45	STUD	C0610	17000	6		-230V 3P & 460V 3P	47631 – 136		1
45	HEX NUT	D06	17000	6	I	–575V 3P	47631-072		1

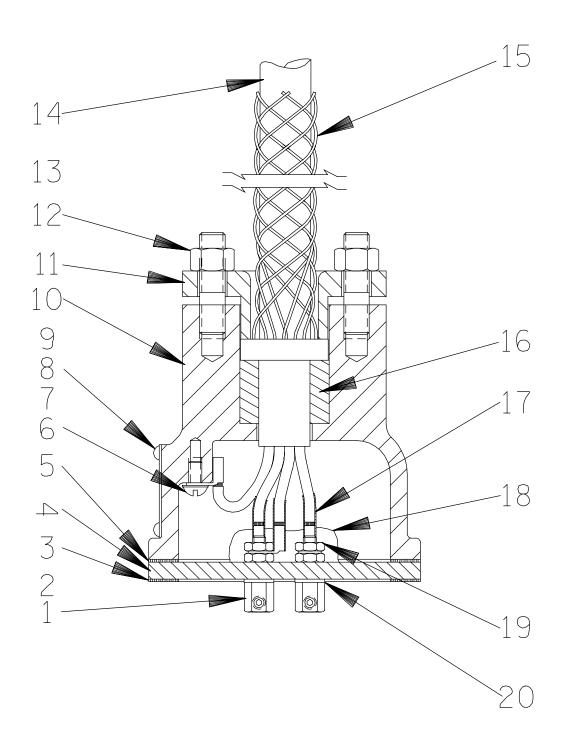
<sup>\*</sup> INDICATES PARTS RECOMMENDED FOR STOCK

# THE GORMAN-RUPP COMPANY • MANSFIELD, OHIO

GORMAN-RUPP OF CANADA LIMITED ● ST. THOMAS, ONTARIO, CANADA

Printed in U.S.A.

S/N 1217899 Up PUMP ISSUE 4



# THE GORMAN-RUPP COMPANY • MANSFIELD, OHIO

S/N 1217899 Up PUMP ISSUE 4

## **Terminal Housing**

If your pump serial number is followed by an "N", your pump is **NOT** a standard production model. Contact the Gorman-Rupp Company to verify part numbers.

ITEM NO.		PART NAME	PART NUMBER	MAT'L CODE	QTY	
1		TERMINAL	11181	14100	3	
2		ALLEN HEAD SETSCREW	GA#10-01S	15991	3	
3	*	LOWER TERMINAL PLATE GASKET	10321G	20000	1	
4		TERMINAL PLATE	10320A	23010	1	
5	*	UPPER TERMINAL PLATE GASKET	10321G	20000	1	
6		ROUND HEAD MACHINE SCREW	X#10-01 1/2	14990	1	
7		T TYPE LOCK WASHER	AK#10	15991	1	
8		INFORMATION PLATE	38816-047	17990	1	
9		DRIVE SCREW	BM#04-03	17000	4	
10		TERMINAL HOUSING	10757	13040	1	
11		TERMINAL CAP	10756B	13040	1	
12		STUD	C0606	17000	2	
13		HEX NUT	D06	17000	2	
14	*	CABLE ASSEMBLY	9166H		1	
15	*	CABLE GRIP	11227B		1	
16	*	GLAND BUSHING	10758F	19100	1	
17		HEAT SHRINK TUBE	31411-203	19530	3	
18		1 OZ RTV SEALANT	18771 – 106		1	
19		HEX NUT	D#10	14990	6	
20		DYNA-SEAL WASHER	S1590		3	
OPTIONAL:						
51 1151W		HEAT SHRINK TERMINAL KIT	48315-008		1	

<sup>\*</sup> INDICATES PARTS RECOMMENDED FOR STOCK

# For U.S. and International Warranty Information, Please Visit www.grpumps.com/warranty or call:

U.S.: 419-755-1280 International: +1-419-755-1352

For Canadian Warranty Information,
Please Visit www.grcanada.com/warranty
or call:
519-631-2870