PUBLICATION NUMBER PL--04183--02 February 2, 1995; Rev. D 02/16/98 Supersedes: PL--04181--02 PL--04182--02



PUMP MODEL S3B65-E6 230/1 S3B65-E6 230/460/3



THE GORMAN-RUPP COMPANY • MANSFIELD, OHIO

GORMAN-RUPP OF CANADA LIMITED • ST. THOMAS, ONTARIO, CANADA Printed in U.S.A.

©Copyright by the Gorman-Rupp Company

Use With: OM--04151

MR--04269

PERFORMANCE CURVE – SECTION A

RECORDING MODEL AND SERIAL NUMBERS

Please record the pump model and serial number in the spaces provided below and in the separate <u>Installation/Operation Manual</u> accompanying your pump. Your Gorman-Rupp distributor needs this information when you require parts or service.

Pump Model:

Serial Number:

WARRANTY INFORMATION

The pump warranty is provided as part of Gorman-Rupp's support program for customers who operate and maintain their equipment as described in this manual and other accompanying literature. Please note that should the equipment be abused or modified to change its performance beyond the original factory specifications, the warranty will become void and any claim will be denied.

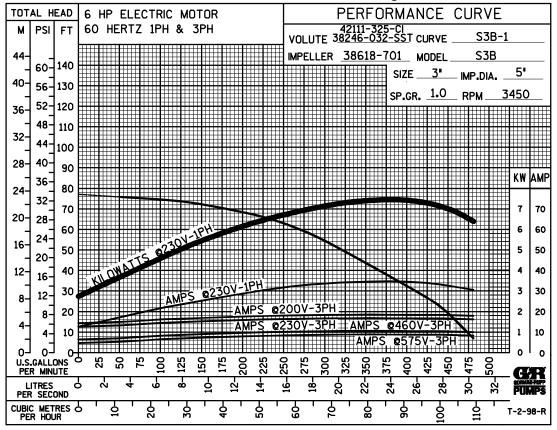
PERFORMANCE CURVES

The performance curves on the following page are based on 70° F (21° C) clear water at sea level. Since pump installations are seldom identical, your performance may be different due to such factors as viscosity, specific gravity, elevation, temperature, and impeller trim.

If your pump serial number is followed by an "N", your pump is **NOT** a standard production model. Contact the Gorman-Rupp Company to verify performance or part numbers.

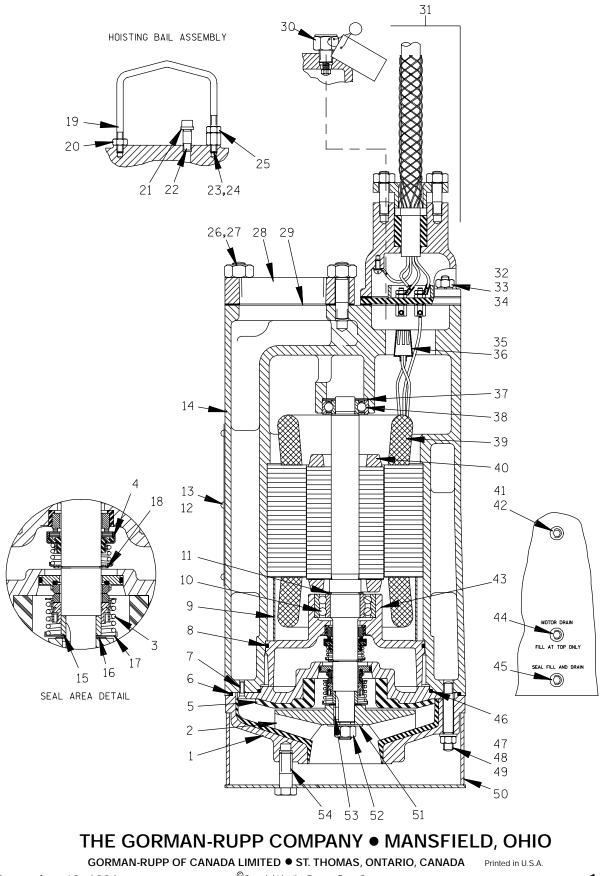


Pump speed and operating condition points must be within the continuous performance range shown on the curve(s).



Performance Curve - Model S3B65-E6 230/1 And 230/460/3

S/N 861279 Up PUMP ISSUE 2



December 18, 1986 Rev. D 02/16/98 ©Copyright by the Gorman-Rupp Company

1 of 4 Page 150.3 B13

S/N 861279 Up PUMP ISSUE 2

If your pump serial number is followed by an "N", your pump is **NOT** a standard production model. Contact the Gorman-Rupp Company to verify part numbers.

ITEM NO.	PART NAME	PART NUMBER	MAT'L CODE	QTY	ITEM NO.	PART NAME	PART NUMBER	MAT'L CODE	QTY
1	SUCTION HEAD	38246-032	1718H	1	38 *	UPPER BALL BEARING	S1044		1
2 *	IMPELLER	38618-701	1718H	1	39	STATOR ASSY			
3 *	LOWER SEAL ASSY	46512-071		1		-230/1	47113-860		1
4 *	UPPER SEAL ASSY	S1832		1		-230/3 & 460/3	47113-861		1
5	SEAL PLATE	38272-351	1718H	1	40 *	ROTOR & SHAFT ASSY			
6*	MOTOR HSG O-RING	25154-270		1		-230/1	47112-811		1
7	FH MACH SCREW	Y#10-03	17090	2		-230/3 & 460/3	47112-810		1
8 *	INTERMEDIATE O-RING	25152-258		1	41	ALLEN HD SETSCREW	GA0603	15990	1
9	MOTOR BUSHING	31173-017	23010	1	42	SOCKET HD PIPE PLUG	PC04	17090	1
10 *	LOWER BALL BEARING	23425-007		1	43	INTERMEDIATE	38311-803	13040	1
11	BEARING SNAP RING	S1831		1	44	MTR CAVITY DRAIN PLUG		17090	1
12	NAME PLATE	38818-039	17090	1	45	SEAL CVTY DRAIN PLUG	PC04	17090	1
13	DRIVE SCREW	BM#04-03	17090	6		SEAL PLATE O-RING	25154-261		1
14	MOTOR HOUSING				47	STUD	C0610	17090	6
	- 230/1	38311-034		1	48	LOCKWASHER	J06	17090	6
	-230/3 & 460/3	38311-033	17070	1	49	HEX NUT	D06	17090	6
15	SHAFT SLEEVE	13878	17090	1	50	STRAINER ASSY	46611-010	24170	1
16 *			17090	1	51	FLAT WASHER	KB08	17090	1
	SEAL SPRING RETAINER	8793	17090	1	52 52		22561-165		1
18	SEAL RETAINING RING	24124-332		1			N0302-1/2	17090 17090	1 3
19	HOISTING BAIL	31926-009	17130	1	54	NYLOCK CAPSCREW	BT0806	17090	3
20	HEX NUT	D08	17090	1		HOWN:			
21		25471-223		1		QT. SUB PUMP OIL	9568		1
22 23	HVY PIPE NIPPLE STUD	THA0608 C0806	17090	1		CONTROL BOX	9500		I
23 24	COUPLING NUT	31811-019	17090	1		-230/1	47631–137		1
24 25	HEX NUT	D08	17130 17090	1 1		-230/3	47631 - 138		1
25	STUD	C0809	17090	3		- 460/3	47631 – 139		1
20	HEX NUT	D08	17090	3		MOTOR VOLTAGE TAG			
28	DISCHARGE FLANGE	38641-006	17070	1		- 230/1	38816-098		1
29 *		38687-045	19370	1		-230/3	38816-094		1
	RELIEF VALVE ASSY	46431-646		1		- 460/3	38816-093		1
31	TERM HSG/CABLE ASSY	40431-040				IMPELLER PULLER	10285		1
01	-230/1	47367-042		1		CABLE TIE	27111-212		1
	-230/3 & 460/3	47367 - 043		1					
32	STUD	C0513	17090	4	OPTIO	NAL:			
33	LOCKWASHER	DOES NOT A	APPLY		*	REPAIR GASKET SET	11000AA		1
34	HEX NUT	D05	17090	4		STAGING ADAPTOR			
35	CONNECTOR					– DISCH FLANGE	38641-006		1
	-230/1	DOES NOT A	APPLY			–GASKET	38687-045		1
	-230/3	S1718		1					
	- 460/3	S1718		3		LIQUID LEVEL DEVICES:			
36	HEAT SHRINK TUBE					DIAPHRAGM TYPE	GRP48-03 0		
	-230/1	DOES NOT A				FLOAT TYPE	27471–180		1
	-230/3	31411–235		1		120 VOLT CONTROL			
a-	- 460/3	31411-235	19450	3	I	-230/1	47631-070		1
37	BRG SPRING WASHER	S1554		1		-230/3 & 460/3	47631–136		1

* INDICATES PARTS RECOMMENDED FOR STOCK

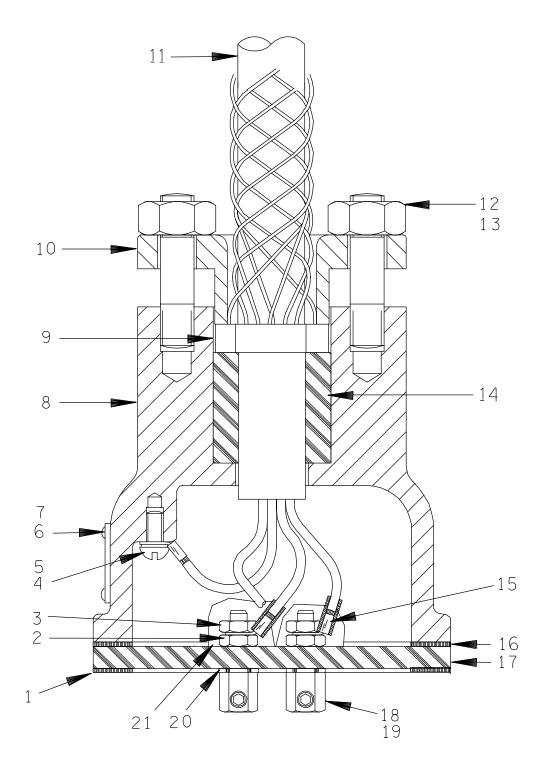
THE GORMAN-RUPP COMPANY • MANSFIELD, OHIO

GORMAN-RUPP OF CANADA LIMITED ● ST. THOMAS, ONTARIO, CANADA

 $\ensuremath{^{\mbox{\scriptsize C}}}$ Copright by the Gorman-Rupp Company

Printed in U.S.A.

S/N 861279 Up PUMP ISSUE 2



THE GORMAN-RUPP COMPANY • MANSFIELD, OHIO

GORMAN-RUPP OF CANADA LIMITED • ST. THOMAS, ONTARIO, CANADA Printed

December 18, 1986 Rev. D 02/16/98 ©Copyright by the Gorman-Rupp Company

Printed in U.S.A.

3 of 4 Page 150.3 B13

S/N 861279 Up PUMP ISSUE 2

Terminal Housing

If your pump serial number is followed by an "N", your pump is **NOT** a standard production model. Contact the Gorman-Rupp Company to verify part numbers.

ITEM NO.		PART NAME	PART NUMBER	MAT'L CODE	QTY
1	*	LOWER TERMINAL PLATE GASKET	38687-525	19370	1
2		HEX NUT	D#10	14990	3
3		HEX NUT	D#10	14990	3
4		ROUND HEAD MACHINE SCREW	X#10-02	14990	1
5		T TYPE LOCKWASHER	AK#10	15991	1
6		INFORMATION PLATE	38816-047	17050	1
7		DRIVE SCREW	BM#04-03	17090	4
8		TERMINAL HOUSING	38381-233	17070	1
9	*	CABLE GRIP	DOES NOT APPLY		
10		TERMINAL CAP	38381–626	17070	1
11	*	CABLE ASSEMBLY	47351–055		1
12		STUD	C0606	17090	2
13		HEX NUT	D06	17090	2
14	*	GLAND BUSHING	10758F	19540	1
15		HEAT SHRINK TUBE	31412-053	19530	3
16	*	UPPER TERMINAL PLATE GASKET	38687-525	19370	1
17		TERMINAL PLATE	38713-008	23010	1
18		TERMINAL	11181	14100	3
19		ROUND HEAD NYLOK MACHINE SCREW	GA#10-01S	15991	3
20		DYNA-SEAL WASHER	S1590		3
21		1 OZ RTV SEALANT	18771–106		1
NOT SHO	WN:				
		MOTOR PLATE			
		-230/1	DOES NOT APPLY		
		-230/3 & 460/3	10436	17050	1
		DRIVE SCREW			
		-230/1	DOES NOT APPLY		
		-230/3 & 460/3	BM#04-03	17090	4
OPTIONAL:					
		HEAT SHRINK TERMINAL KIT	48315-003		1

* INDICATES PARTS RECOMMENDED FOR STOCK

THE GORMAN-RUPP COMPANY • MANSFIELD, OHIO

GORMAN-RUPP OF CANADA LIMITED • ST. THOMAS, ONTARIO, CANADA Printed in U.S.A.

December 18, 1986 Rev. D 02/16/98

 $\ensuremath{^{\mbox{\scriptsize C}}}$ Copright by the Gorman-Rupp Company

AC

For U.S. and International Warranty Information, Please Visit www.grpumps.com/warranty or call: U.S.: 419–755–1280 International: +1–419–755–1352

For Canadian Warranty Information, Please Visit www.grcanada.com/warranty or call: 519-631-2870

THE GORMAN-RUPP COMPANY

MANSFIELD, OHIO GORMAN-RUPP OF CANADA LIMITED

ST. THOMAS, ONTARIO, CANADA