Supersedes: OM--03471--01

Use With: OM--04151

MR--04315



PUMP MODEL S6D1-E30 460/575/3

MANUAL PART 2 of 3

PARTS
LIST
WITH
PERFORMANCE CURVE

PL--04218 S SERIES PUMP

PERFORMANCE CURVE - SECTION A

RECORDING MODEL AND SERIAL NUMBERS

Please record the pump model and serial number in the spaces provided below and in the separate <u>Installation/Operation Manual</u> accompanying your pump. Your Gorman-Rupp distributor needs this information when you require parts or service.

Pump Model:	
Serial Number:	

WARRANTY INFORMATION

The pump warranty is provided as part of Gorman-Rupp's support program for customers who operate and maintain their equipment as described in this manual and other accompanying literature. Please note that should the equipment be abused or modified to change its performance beyond the original factory specifications, the warranty will become void and any claim will be denied.

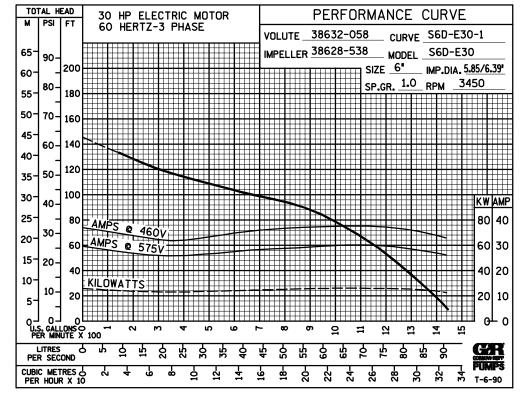
PERFORMANCE CURVES

The performance curve below is based on 70° F (21° C) clear water at sea level. Since pump installations are seldom identical, your performance may be different due to such factors as viscosity, specific gravity, elevation, temperature, and impeller trim.

If your pump serial number is followed by an "N", your pump is **NOT** a standard production model. Contact the Gorman-Rupp Company to verify performance or part numbers.



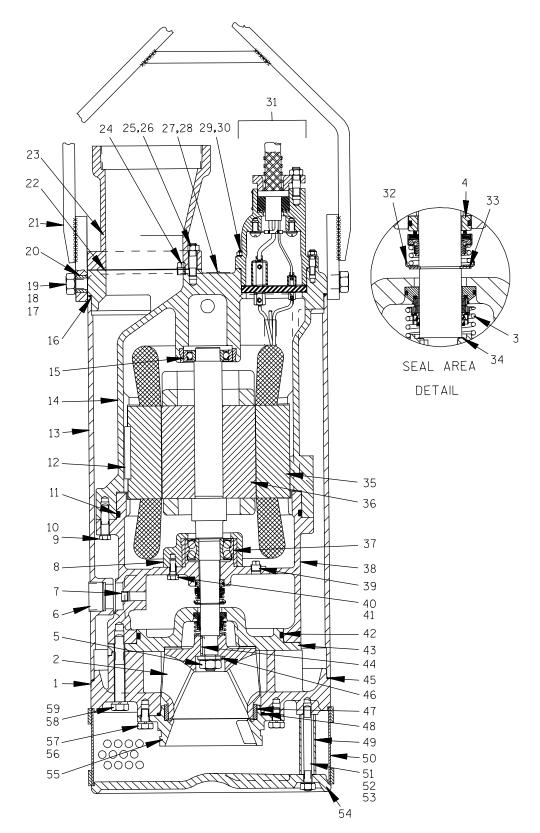
Pump speed and operating condition points must be within the continuous performance range shown on the curve(s).



Performance Curve - Model S6D1-E30 460/575/3

PARTS LIST MANUAL PAGE A -- 1

S/N 1013186 UP PUMP ISSUE 1



THE GORMAN -- RUPP COMPANY • MANSFIELD, OHIO

 $\textbf{GORMAN-RUPP OF CANADA LIMITED} ~ \textbf{ST. THOMAS, ONTARIO, CANADA} \quad \textbf{Printed in U.S.A.}$

©Copyright by the Gorman – Rupp Company

S/N 1013186 UP

PUMP ISSUE 1

If your pump serial number is followed by an "N", your pump is NOT a standard production model. Contact the Gorman-Rupp Company to verify part numbers.

	ART IUMBER	MAT'L CODE	QTY	ITEM NO.	PART NAME	PART NUMBER	MAT'L CODE	QTY
1 DIFFUSER 38	8632-058	1102H	1	39	PIPE PLUG	P06	15079	1
2 * IMPELLER 38	8628-538	1102H	1	40	HEX HD CAPSCREW	B0604	15991	4
3 * LOWER SEAL ASSY 46	6512-076		1	41	DYNA SEAL WASHER	S1586		4
4 * UPPER SEAL ASSY 25	5271-886		1	42 *	SEAL PLATE O-RING	S1748		1
5 * IMPELLER NUT D1	10S	17000	1	43	SEAL PLATE	38272-415	1102H	1
6 SOC HD PIPE PLUG PC	C24	17000	1	44 *	IMPELLER KEY	N0404	17000	1
	C06	17000	1	45 *	MTR HOUSING O-RING	25152-281		1
8 BEARING CAP 38	8322-216	13040	1	46 *	IMPELLER WASHER	31131-074	17000	1
9 HEX HD CAPSCREW BO	8080	17000	6	47 *	WEAR RING	38691-311	14000	1
10 LOCKWASHER J0	08	17000	6	48	DIFFUSER O-RING	25152 – 363		1
11 * LWR MTR HSG O-RING S1	1865		1	49	STRAINER SUPPORT	31413-075	15079	6
12 * STATOR KEY NO	0612	17000	1	50	STRAINER	46611-011	2415V	1
13 MOTOR HOUSING 38	8311-808	13000	1	51	STUD	C0822	15991	6
14 UPPER MOTOR HSG 38	8311-314	13000	1	52	LOCKWASHER	J08	15991	6
	3257-013		1	53	HEX NUT	D08	15991	6
16 * MTR HOUSING O-RING 25	5152-281		1	54	BASE PLATE	38352-317	13080	1
17 HEX HD CAPSCREW B1	1208	15991	2	55	SUCTION HEAD	38246-034	10000	1
	12	15991	2	56	HEX HD CAPSCREW	B0804	15991	5 5
	12	15991	2	57 58	LOCKWASHER	J08 B1018	15991	5 6
	0045	15071	2	58 59	HEX HD CAPSCREW LOCKWASHER	J10	17000 17000	6
	4713-028	2415V	1	79	LUCKWASHEK	310	17000	O
	8687-049	20000	1	NOT SH	HOWN:			
	8642-207	10010	1	1.51 51	CONTROL BOX			
	04	17000	1		-460V	27515-524		1
	0809	15991	6		-575V	27515-534		1
	08 412CH	15991	6		IMPELLER PULLER	48711-018		1
	613GH M#04-03	17020 17000	1 2		5" HEAT-SHRINK TUBE	18763-249		1
	101#04=03 10607	15991	4		INSTRUCTION TAG	38817-073		1
	D06	15991	4		HEATER PACK			
	7367 <i>–</i> 077		1		-460V	27521 – 208		1
AND CABLE ASSY	. 557 - 577		•		-575V	27521 – 206		1
	5273-265		1		CABLE TIE	27111-207		1
	700		1					
34 * IMP ADJ SHIM SET 2X		17090	1	OPTION				
35 STATOR ASSY		. 7 0 7 0	.	*	REPAIR GASKET SET	48211-062		1
	7113-050		1		1101110 5/5: 55/1050			
	7113-051		1		LIQUID LEVEL DEVICES:	CDD40 CC	- CDD 40	0/1
36 ROTOR & SHAFT ASSY 47	7112-031		1		DIAPHRAGM TYPE	GRP48-03 o		
37 ★ LOWER BALL BEARING 23	3425 – 458		1		FLOAT TYPE 120V LIQ LVL CONT ROL	27471 – 180		1 1
38 LOWER MOTOR HSG 38	8311 – 309	13040	1		120V LIQ LVL COINT ROL	21021-321		ı

st INDICATES PARTS RECOMMENDED FOR STOCK

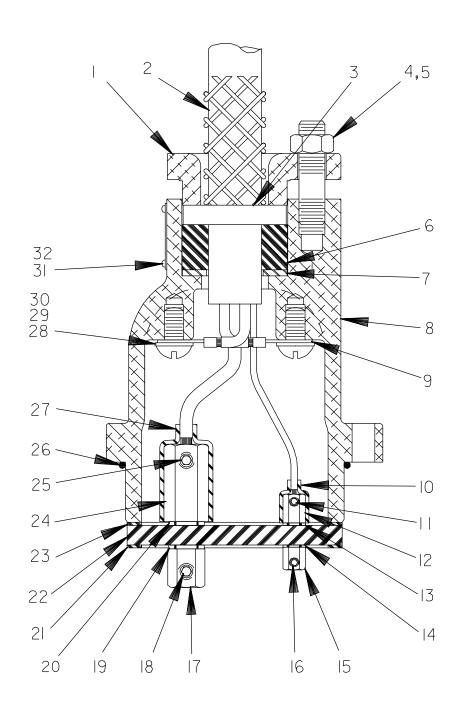
THE GORMAN -- RUPP COMPANY • MANSFIELD, OHIO

GORMAN-RUPP OF CANADA LIMITED ● ST. THOMAS, ONTARIO, CANADA Printed in U.S.A.

2 of 4 ©Copyright by the Gorman–Rupp Company

o opposition and community and

S/N 1013186 UP PUMP ISSUE 1



THE GORMAN -- RUPP COMPANY • MANSFIELD, OHIO

 $\textbf{GORMAN-RUPP OF CANADA LIMITED} ~ \textbf{ST. THOMAS, ONTARIO, CANADA} \quad \textbf{Printed in U.S.A.}$

S/N 1013186 UP PUMP ISSUE 1

Terminal Housing And Cable Assembly

If your pump serial number is followed by an "N", your pump is **NOT** a standard production model. Contact the Gorman-Rupp Company to verify part numbers.

ITEM NO.		PART NAME	PART NUMBER	MAT'L CODE	QTY
1		TERMINAL GLAND	11367	13040	1
2	*	CABLE - 50 FT	47325-005		1
3	*	CABLE GRIP	11227L		1
4		STUD	C0808	15991	2
5		HEX NUT	D08	15991	2
6		GLAND BUSHING	10758K	19100	1
7		TERMINAL WASHER	10659	15991	1
8		TERMINAL HOUSING	38381-237	13000	1
9		TERMINAL	27214-035		1
10		HEAT SHRINK TUBE	31412-056	19530	2
11		ALLEN HEAD SETSCREW	GA#10-01S	15991	2
12		TERMINAL COLLAR	31811-057	14100	2
13	*	DYNA SEAL WASHER	S1590		2
14	*	DYNA SEAL WASHER	S1590		2
15		TERMINAL POST	11181	14100	2
16		ALLEN HEAD SETSCREW	GA#10-01S	15991	2
17		TERMINAL POST	38724-009	14100	3
18		ALLEN HEAD SETSCREW	GA0501 -1/2	14990	3
19	*	DYNA SEAL WASHER	S1586		3
20	*	DYNA SEAL WASHER	S1586		3
21	*	TERMINAL PLATE GSKT	38687-529	20000	1
22	*	TERMINAL PLATE	38711-001	23010	1
23	*	TERMINAL PLATE GSKT	38687-529	20000	1
24		TERMINAL COLLAR	10144	14100	3
25		ALLEN HEAD SETSCREW	GA0501- 1/2	14990	3
26	*	O-RING	25152-155		1
27		HEAT-SHRINK TUBE	31413-014	19530	3
28		TERMINAL	S1550		1
29		RD HD MACHINE SCREW	X0603	14990	2
30		T TYPE LOCKWASHER	AK06	15991	2
31		DRIVE SCREW	BM#04-03	17000	4
32		INFORMATION PLATE	38816-145	17050	1
NOT S	SHO'	WN:			
		RTV SEALANT	18771 – 106		2

^{*} INDICATES PARTS RECOMMENDED FOR STOCK

THE GORMAN -- RUPP COMPANY • MANSFIELD, OHIO

GORMAN-RUPP OF CANADA LIMITED • ST. THOMAS, ONTARIO, CANADA Printed in U.S.A.

4 of 4 ©Copyright by the Gorman–Rupp Company

Page 150.6 D1 JULY 31, 1995

For U.S. and International Warranty Information, Please Visit www.grpumps.com/warranty or call:

U.S.: 419-755-1280 International: +1-419-755-1352

For Canadian Warranty Information,
Please Visit www.grcanada.com/warranty
or call:
519-631-2870