Use With: OM--04151

MR--04280

PUBLICATION NUMBER PL--04256--02 June 14, 1995; Rev. A 02/19/98 Supersedes: PL--04252--02



PUMP MODELS S2B18 115V 1P S2B18 230V 1P

MANUAL PART 2 of 3

PARTS
LIST
WITH
PERFORMANCE CURVE

PL--04256 S SERIES PUMP

PERFORMANCE CURVE - SECTION A

RECORDING MODEL AND SERIAL NUMBERS

Please record the pump model and serial number in the spaces provided below and in the separate <u>Installation/Operation Manual</u> accompanying your pump. Your Gorman-Rupp distributor needs this information when you require parts or service.

Pump Model:	
Serial Number:	

WARRANTY INFORMATION

The pump warranty is provided as part of Gorman-Rupp's support program for customers who operate and maintain their equipment as described in this manual and other accompanying literature. Please note that should the equipment be abused or modified to change its performance beyond the original factory specifications, the warranty will become void and any claim will be denied.

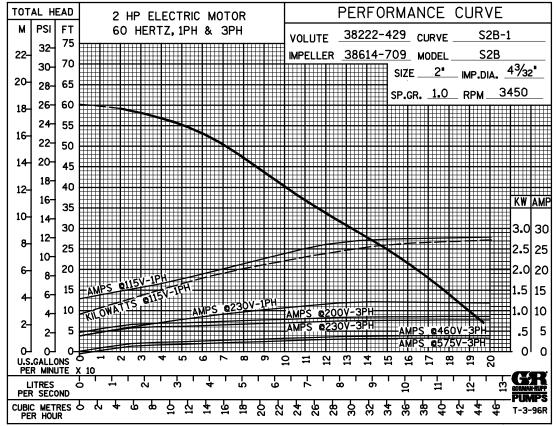
PERFORMANCE CURVES

The performance curves on the following page are based on 70° F (21° C) clear water at sea level. Since pump installations are seldom identical, your performance may be different due to such factors as viscosity, specific gravity, elevation, temperature, and impeller trim.

If your pump serial number is followed by an "N", your pump is **NOT** a standard production model. Contact the Gorman-Rupp Company to verify performance or part numbers.

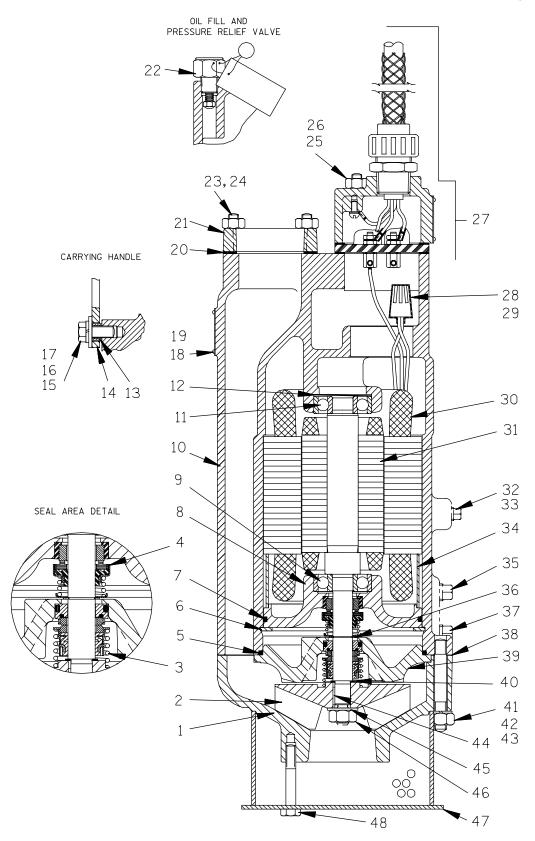


Pump speed and operating condition points must be within the continuous performance range shown on the curve(s).



Performance Curve – Models S2B18 115V 1P And S2B18 230V 1P

PARTS LIST MANUAL PAGE A -- 1

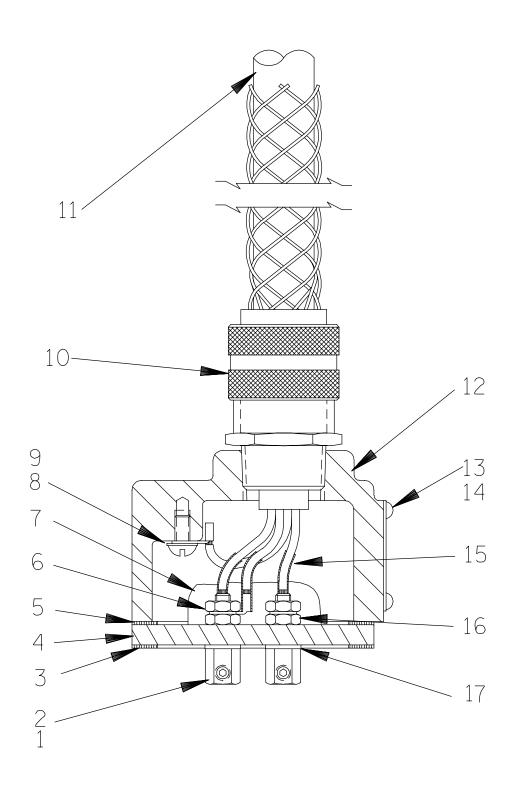


THE GORMAN-RUPP COMPANY • MANSFIELD, OHIO

If your pump serial number is followed by an "N", your pump is **NOT** a standard production model. Contact the Gorman-Rupp Company to verify part numbers.

ITEM PART NAME NO.	PART NUMBER	MAT'L CODE	QTY	ITEM NO.	PART NAME	PART NUMBER	MAT'L CODE	QTY
1 SUCTION CASING	38222-429	17180	1	34	MOTOR BUSHING	31173-018	23010	1
2 * IMPELLER	38614-709	1718H	1	35	PIPE PLUG	P04	17000	1
3 * LOWER SEAL ASSY	46512-036		1	36	SEAL SNAP RING	S668		1
4 * UPPER SEAL ASSY	25271-824		1	37	SEAL CVTY DRAIN PLUG	P04	17000	1
5 * SEAL PLATE O-RING	25152-250		1		SUCT CASING GSKT	38674-807	20000	1
6 RETAINING RING	24121-077		1	39	SEAL PLATE	38272-830	1718H	1
7 ★ INTERMEDIATE O-RING	25152-248		1		IMP ADJ SHIM SET	13130	17000	1
8 INTERMEDIATE BRACKET	38261-015	13040	1	41	STUD	C0610	17000	4
9 * LOWER BALL BEARING	S1512		1	42	LOCK WASHER	J06	17000	4
10 MOTOR HOUSING	38311-016	13040	1	43	HEX NUT	D06	17000	4
11 * UPPER BALL BEARING	S1512		1		IMPELLER KEY	N0202-1/2	17000	1
12 BRG SPRING WASHER	S1554		1	45	FLAT WASHER	21161-808	17000	1
13 [★] BAIL BUSHING	10194	17090	2	46	IMPELLER NUT	D06	17000	1
14 HOIST BAIL	10185A	1502V	1		STRAINER ASSY	46611-005	24170	1
15 HEX HD CAPSCREW	B0604	17000	2	48	NYLOCK CAPSCREW	BT0508	17000	4
16 FLAT WASHER	KB06	17000	2	NOT C	HOWN.			
17 LOCK WASHER	J06	17000	2	NOT 5	HOWN: CABLE TIE	27111-212		1
18 NAME PLATE	38814-055	17000	1		CONTROL BOX	2/111-212		1
19 DRIVE SCREW	BM#04-03	17000	4		-115V 1P	47631 – 125		1
20 ★ DISCH FLANGE GSKT	10195G	20000	1		-230V 1P	47631 – 126		1
21 DISCHARGE FLANGE	10195	13040	1		SUB. PUMP OIL	9568		1
22 * RELIEF VALVE ASSY	46431-608		1		MOTOR VOLTAGE TAG	7000		•
23 STUD	C0506	17000	4		-115V 1P	38816-127		1
24 HEX NUT	D05	17000	4		-230V 1P	38816-094		1
25 STUD	C0511	17000	4		MOTOR PLATE			
26 HEX NUT	D05	17000	4		-115V 1P	DOES NOT	APPLY	
27 TERM HSG/CABLE ASSY					-230V 1P	10436	17000	1
–115V 1P	47367 – 052		1		DRIVE SCREW			
-230V 1P	47367 – 051		1		–115V 1P	DOES NOT		
28 CONNECTOR	DOEG NOT A	DDIV			-230V 1P	BM#04-03	17000	4
–115V 1P	DOES NOT A		4					
-230V 1P	S1718		1	OPTIO				
29 * HEAT-SHRINK TUBE	DOEG NOT A	DDIV		*	REPAIR GASKET SET	11000T		1
– 115V 1P	DOES NOT A		4		STAGING ADAPTOR KIT	48272-002		1
– 230V 1P 30 STATOR	31411 – 235	19450	1		ANODE PLATE ASSY	42116-001		1
-115V 1P	47113-801		1		LIQUID LEVEL DEVICES			
– 115V 1P – 230V 1P	47113-801 47113-854		1		LIQUID LEVEL DEVICES:	CDD40 00	or CDD 40	0/1
					- DIAPHRAGM TYPE	GRP48-03 (or GRP48	
31 * ROTOR W/SHAFT ASSY 32 ALLEN HD SETSCREW	47112 – 801 GA0501 – 1/4	15000	1 1		-FLOAT TYPE	27471 – 180		1
32 ALLEN HD SETSCREW 33 PIPE PLUG	P02	17000	1	13	20V LIQ LVL CONTROL	47631-070		1
00 111 2 1 200	. 02	17000	•	. 12	LOV LIQ EVE CONTINUE	77001-070		'

^{*} INDICATES PARTS RECOMMENDED FOR STOCK



THE GORMAN-RUPP COMPANY • MANSFIELD, OHIO

Terminal Housing

If your pump serial number is followed by an "N", your pump is **NOT** a standard production model. Contact the Gorman-Rupp Company to verify part numbers.

ITEM NO.		PART NAME	PART NUMBER	MAT'L CODE	QTY
1		TERMINAL	11181	14100	3
2		ALLEN HD SETSCREW	GA#10-01S	15991	3
3	*	LOWER FLANGE GASKET	10195G	20000	1
4		TERMINAL PLATE	38713-007	23010	1
5	*	UPPER FLANGE GASKET	10195G	20000	1
6		HEX NUT	D#10	14990	3
7		1 OZ RTV SEALANT	18771-106		1
8		ROUND HEAD MACHINE SCREW	X#10-01 1/2	14990	1
9		T TYPE LOCK WASHER	AK#10	15991	1
10		CABLE GRIP			
		–115V 1P	27111-011		1
		-230V 1P	S1553		1
11	*	CABLE ASSEMBLY			
		–115V 1P	9166H		1
		-230V 1P	10551A		1
12		TERMINAL HOUSING	38381-224	13040	1
13		DRIVE SCREW	BM#04-03	17000	4
14		INFORMATION PLATE	38816-047	17990	1
15	*	HEAT-SHRINK TUBE	31411-203	19530	3
16		HEX NUT	D#10	14990	3
17	*	DYNA-SEAL WASHER	S1590		3
OPTIONA	1 •				
OI HONA	∟.	HEAT SHRINK TERMINAL KIT	48315-008		1

^{*} INDICATES PARTS RECOMMENDED FOR STOCK

For U.S. and International Warranty Information, Please Visit www.grpumps.com/warranty or call:

U.S.: 419-755-1280 International: +1-419-755-1352

For Canadian Warranty Information,
Please Visit www.grcanada.com/warranty
or call:
519-631-2870