Use With: OM--04151 MR--04280

PUBLICATION NUMBER PL--04256--03 October 26, 2000 Rev. A 01-08-2004



# PUMP MODELS S2B18 115V 1P S2B18 230V 1P

PARTS PARTS LIST WITH PERFORMANCE CURVE

THE GORMAN-RUPP COMPANY • MANSFIELD, OHIO

GORMAN-RUPP OF CANADA LIMITED • ST. THOMAS, ONTARIO, CANADA Printed in U.S.A.

©Copyright by the Gorman-Rupp Company

## **PERFORMANCE CURVE – SECTION A**

# RECORDING MODEL AND SERIAL NUMBERS

Please record the pump model and serial number in the spaces provided below and in the separate <u>Installation/Operation Manual</u> accompanying your pump. Your Gorman-Rupp distributor needs this information when you require parts or service.

Pump Model:

Serial Number:

#### WARRANTY INFORMATION

The pump warranty is provided as part of Gorman-Rupp's support program for customers who operate and maintain their equipment as described in this manual and other accompanying literature. Please note that should the equipment be abused or modified to change its performance beyond the original factory specifications, the warranty will become void and any claim will be denied.

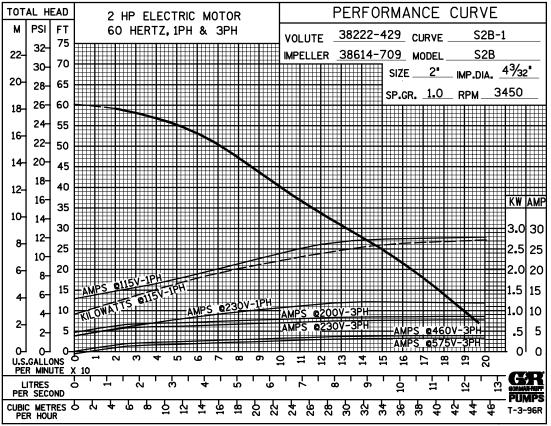
#### PERFORMANCE CURVES

The performance curves on the following page are based on 70° F ( $21^{\circ}$  C) clear water at sea level. Since pump installations are seldom identical, your performance may be different due to such factors as viscosity, specific gravity, elevation, temperature, and impeller trim.

If your pump serial number is followed by an "N", your pump is **NOT** a standard production model. Contact the Gorman-Rupp Company to verify performance or part numbers.



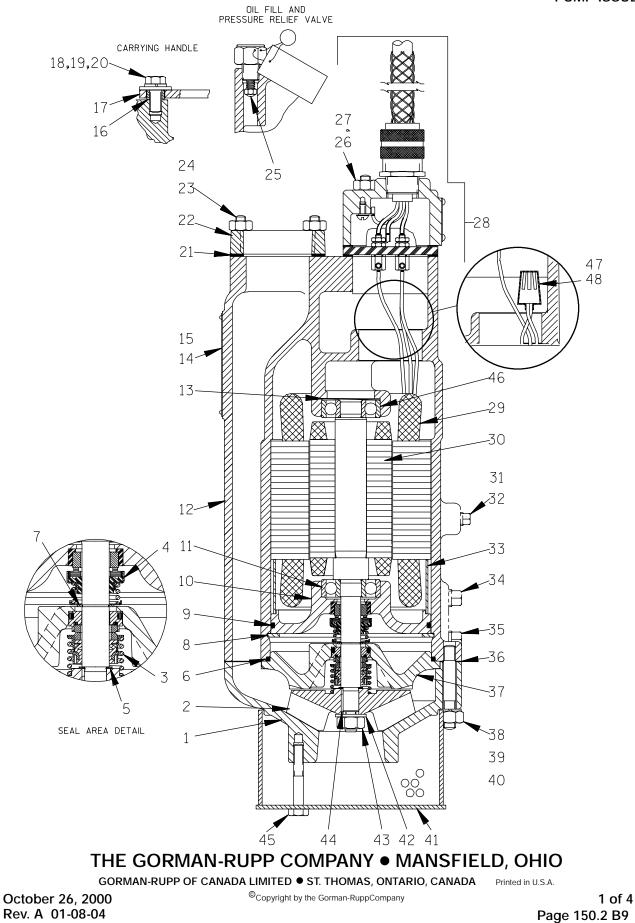
Pump speed and operating condition points must be within the continuous performance range shown on the curve(s).



Performance Curve - Models S2B18 115V 1P And S2B18 230V 1P

#### S2B18 115V 1P S2B18 230V 1P

S/N 1245184 Up PUMP ISSUE 3



#### S2B18 115V 1P S2B18 230V 1P S/N 1245184 Up PUMP ISSUE 3

If your pump serial number is followed by an "N", your pump is **NOT** a standard production model. Contact the Gorman-Rupp Company to verify part numbers.

NO.	PART NAME	PART NUMBER	MAT'L CODE	QTY	ITEM NO.	PART NAME	PART NUMBER	MAT'L CODE	QTY
1 9	SUCTION CASING	38222-429	17180	1	35	SEAL CVTY DRAIN PLUG	P04	17000	1
2 <del>*</del> I	IMPELLER	38614 – 709	1718H	1	36 *	CASING GSKT	38674-807	20000	1
3 * 1	LOWER SEAL ASSY	46512-036		1	37	SEAL PLATE	38272-830	1718H	1
4 * 1	UPPER SEAL ASSY	25271-824		1	38	STUD	C0610	17000	4
	IMP ADJ SHIM SET	13130	17040	1	39	HEX NUT	D06	17000	4
	SEAL PLATE O-RING	25152-250		1		LOCK WASHER	J06	17000	4
	SEAL SNAP RING	S668		1	41 *	STRAINER ASSY	46611-005	24170	1
	RETAINING RING	24121-077		1	42	FLAT WASHER	21161–808		1
-		25152-248		1	43	IMPELLER NUT	D06	17000	1
	INTERMEDIATE BRACKET		13040	1	44 *	IMPELLER KEY	N0202-1/2	17000	1
	LOWER BALL BEARING	S1512		1	45	NYLOCK CAPSCREW	BT0508	17000	4
	MOTOR HOUSING	38311-016	13040	1	46 *	UPPER BALL BEARING	S1512		1
	BRG SPRING WASHER	S1554		1	47	CONNECTOR			
	NAME PLATE	38814-055	17000	1		– 115V 1P	DOES NOT A	APPLY	
	DRIVE SCREW	BM#04-03	17000	4		–230V 1P	S1718		1
	BAIL BUSHING	10194	17090	2	48 *	HEAT-SHRINK TUBE			
	HOIST BAIL	10185A	1502V	1		– 115V 1P	DOES NOT A		
	HEX HD CAPSCREW	B0604	17000	2		–230V 1P	31411–235	19450	1
	LOCK WASHER	J06	17000	2	NOTO	101441			
	FLAT WASHER	KB06	17000	2	NOT SH				
21 * 1	DISCH FLANGE GSKT	10195G	20000	1		CONTROL BOX -115V 1P	27511–104		1
	DISCHARGE FLANGE	10195	13040	1		- 230V 1P	27511-104		1
23	STUD	C0506	17000	4		CABLE TIE	27511-103		1
	HEX NUT	D05	17000	4		SUB. PUMP OIL	9568		1
25 米 (	RELIEF VALVE ASSY	46431-608		1		MOTOR VOLTAGE TAG	7500		1
	STUD	C0511	17000	4		-115V 1P	38816-127		1
27 I	HEX NUT	D05	17000	4		-230V 1P	38816-094		1
28	TERM HSG/CABLE ASSY					2001 11	00010 071		•
	–115V 1P	47367-052		1	OPTION	NAL:			
	–230V 1P	47367-051		1	*	REPAIR GASKET SET	11000T		1
29 3	STATOR					STAGING ADAPTOR KIT	48272-002		1
	–115V 1P	47113-851		1		ANODE PLATE ASSY	42116-001		1
	-230V 1P	47113-854		1					
30 ¥ I	ROTOR W/SHAFT ASSY	47112-801		1		LIQUID LEVEL DEVICES:			
31 I	PIPE PLUG	P02	17000	1		– DIAPHRAGM TYPE	GRP48-03 c	or GRP48-	-061
32 /	ALLEN HD SETSCREW	GA0501-1/4	15990	1		- FLOAT TYPE	27471–180		1
33 I	MOTOR BUSHING	31173-018	23010	1					
34 I	PIPE PLUG	P04	17000	1	12	0V LIQ LVL CONTROL	47631–070		1

\* INDICATES PARTS RECOMMENDED FOR STOCK

THE GORMAN-RUPP COMPANY • MANSFIELD, OHIO

GORMAN-RUPP OF CANADA LIMITED ● ST. THOMAS, ONTARIO, CANADA

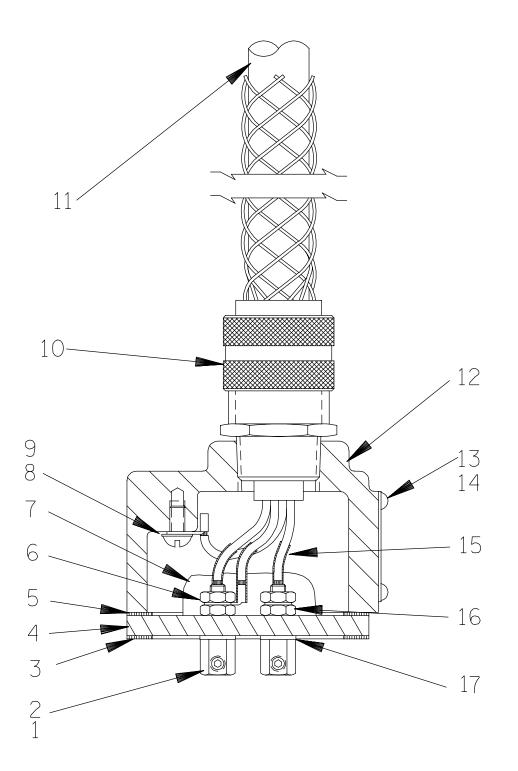
2 of 4 Page 150.2 B9  $^{\textcircled{C}}$ Copyright by the Gorman-Rupp Company

Printed in U.S.A.

October 26, 2000 Rev. A 01-08-04

### S2B18 115V 1P S2B18 230V 1P

S/N 1245184 Up PUMP ISSUE 3



### THE GORMAN-RUPP COMPANY • MANSFIELD, OHIO

GORMAN-RUPP OF CANADA LIMITED • ST. THOMAS, ONTARIO, CANADA Printed in U.S.A.

October 26, 2000 Rev. A 01-08-04

©Copyright by the Gorman-RuppCompany

#### **Terminal Housing**

If your pump serial number is followed by an "N", your pump is **NOT** a standard production model. Contact the Gorman-Rupp Company to verify part numbers.

ITEM NO.		PART NAME	PART NUMBER	MAT'L CODE	QTY
1		TERMINAL	11181	14100	3
2		ALLEN HD SETSCREW	GA#10-01S	15991	3
3	*	LOWER FLANGE GASKET	10195G	20000	1
4		TERMINAL PLATE	38713-007	23010	1
5	*	UPPER FLANGE GASKET	10195G	20000	1
6		HEX NUT	D#10	14990	3
7		1 OZ RTV SEALANT	18771–106		1
8		ROUND HEAD MACHINE SCREW	X#10-01 1/2	14990	1
9		T TYPE LOCK WASHER	AK#10	15991	1
10		CABLE GRIP			
		–115V 1P	27111-011		1
		-230V 1P	S1553		1
11	*	CABLE ASSEMBLY			
		–115V 1P	9166H		1
		-230V 1P	10551A		1
12		TERMINAL HOUSING	38381-224	13040	1
13		DRIVE SCREW	BM#04-03	17000	4
14		INFORMATION PLATE	38816-047	17990	1
15	*	HEAT-SHRINK TUBE	31411-203	19530	3
16		HEX NUT	D#10	14990	3
17	*	DYNA-SEAL WASHER	S1590		3
OPTIONA	L:				
		HEAT SHRINK TERMINAL KIT	48315-008		1

\* INDICATES PARTS RECOMMENDED FOR STOCK

THE GORMAN-RUPP COMPANY • MANSFIELD, OHIO

GORMAN-RUPP OF CANADA LIMITED • ST. THOMAS, ONTARIO, CANADA

4 of 4 Page 150.2 B9  $^{\textcircled{O}}$  Copyright by the Gorman-Rupp Company

Printed in U.S.A.

October 26, 2000

Rev. A 01-08-04

AC

For U.S. and International Warranty Information, Please Visit www.grpumps.com/warranty or call: U.S.: 419–755–1280 International: +1–419–755–1352

For Canadian Warranty Information, Please Visit www.grcanada.com/warranty or call: 519-631-2870

THE GORMAN-RUPP COMPANY 

MANSFIELD, OHIO GORMAN-RUPP OF CANADA LIMITED 

ST. THOMAS, ONTARIO, CANADA