Use With: OM--04151

MR--04280

PUBLICATION NUMBER PL--04300--01 June 22, 1995; Rev. D 02/18/98 Supersedes: PL--04299--01



PUMP MODELS S2E65-E3.5 230/460/575/3

MANUAL PART 2 of 3

PARTS
LIST
WITH
PERFORMANCE CURVE

PL--04300 S SERIES PUMP

PERFORMANCE CURVE - SECTION A

RECORDING MODEL AND SERIAL NUMBERS

Please record the pump model and serial number in the spaces provided below and in the separate <u>Installation/Operation Manual</u> accompanying your pump. Your Gorman-Rupp distributor needs this information when you require parts or service.

Pump Model:	
Serial Number:	

WARRANTY INFORMATION

The pump warranty is provided as part of Gorman-Rupp's support program for customers who operate and maintain their equipment as described in this manual and other accompanying literature. Please note that should the equipment be abused or modified to change its performance beyond the original factory specifications, the warranty will become void and any claim will be denied.

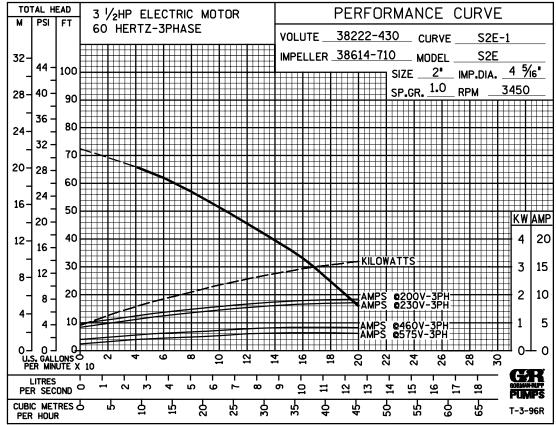
PERFORMANCE CURVES

The performance curve below is based on 70° F (21° C) clear water at sea level. Since pump installations are seldom identical, your performance may be different due to such factors as viscosity, specific gravity, elevation, temperature, and impeller trim.

If your pump serial number is followed by an "N", your pump is **NOT** a standard production model. Contact the Gorman-Rupp Company to verify performance or part numbers.

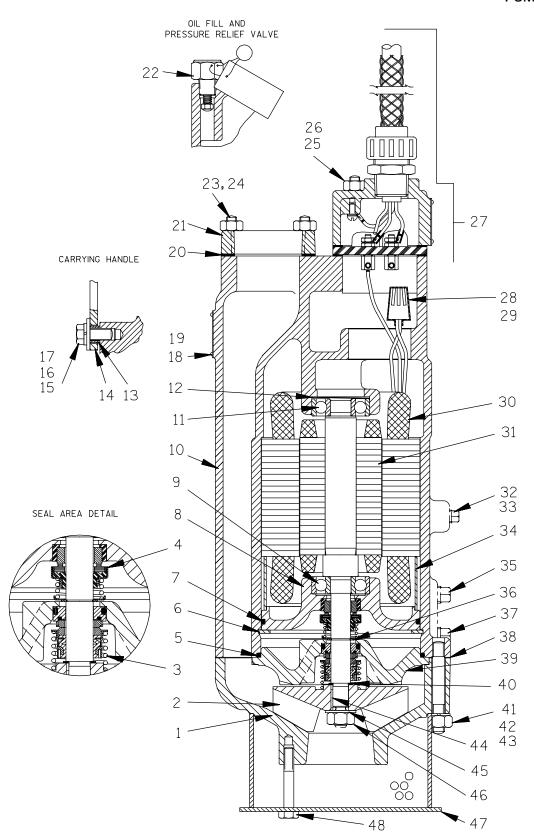


Pump speed and operating condition points must be within the continuous performance range shown on the curve(s).



Performance Curve - Models S2E65 - E3.5 230/460/575/3

PARTS LIST MANUAL PAGE A -- 1



THE GORMAN-RUPP COMPANY • MANSFIELD, OHIO

GORMAN-RUPP OF CANADA LIMITED ● ST. THOMAS, ONTARIO, CANADA

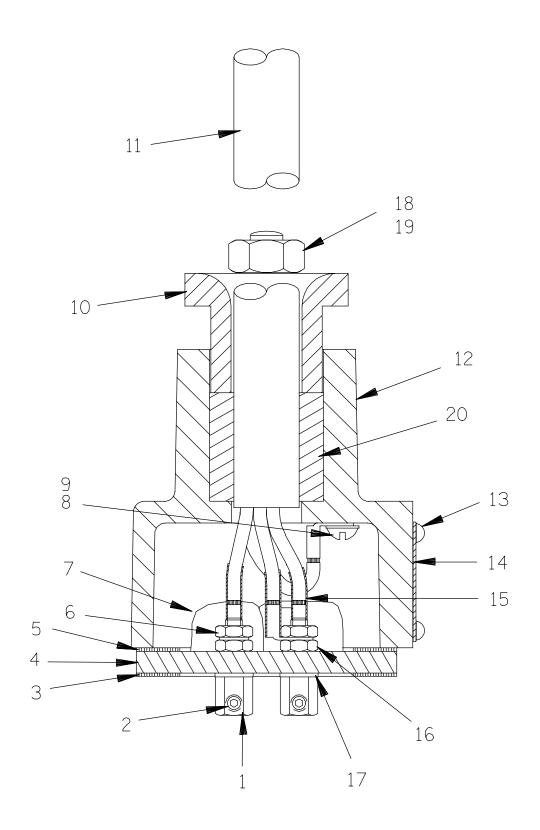
Printed in U.S.A.

If your pump serial number is followed by an "N", your pump is **NOT** a standard production model. Contact the Gorman-Rupp Company to verify part numbers.

ITEM PART NAME NO.	PART NUMBER	MAT'L CODE	QTY	ITEM NO.	PART NAME	PART NUMBER	MAT'L CODE	QTY
1 SUCTION CASING	38222-430	17180	1	35	PIPE PLUG	P04	17090	1
2 * IMPELLER	38614-710	1718H	1	36	SEAL SNAP RING	24124-322		1
3 ★ LOWER SEAL ASSY	46512-069		1	37	SEAL CVTY DRAIN PLUG	P04	17090	1
4 * UPPER SEAL ASSY	25271-824		1	38 *	SUCT CASING GSKT	38674-807	19370	1
5 * SEAL PLATE O-RING	25154-250		1	39	SEAL PLATE	38272-830	1718H	1
6 RETAINING RING	24121-077		1	40 *	IMP ADJ SHIM SET	669	17090	1
7 * INTERMEDIATE O-RING	25152-248		1	41	STUD	C0611	17090	4
8 INTERMEDIATE BRACKET	38261-015	13040	1	42	LOCK WASHER	J06	17090	4
9 * LOWER BALL BEARING	S1512		1	43	HEX NUT	D06	17090	4
10 MOTOR HOUSING	38311-029	17070	1		IMPELLER KEY	N0202 – 1/2	17090	1
11 * UPPER BALL BEARING	S1512		1	45	FLAT WASHER	21161 – 828		1
12 BRG SPRING WASHER	S1554		1	46	IMPELLER NUT	D06	17090	1
13 ★ BAIL BUSHING	10194	17090	2	1	STRAINER ASSY	46611-009	24170	1
14 HOIST BAIL	10185A	17050	1	48	NYLOCK CAPSCREW	BT0508	17090	4
15 HEX HD CAPSCREW	B0604	17090	2	NOTC	LLOVA/NI			
16 FLAT WASHER	KB06	17090	2	NOIS	HOWN:	27111 212		1
17 LOCK WASHER	J06	17090	2		CABLE TIE CONTROL BOX	27111 – 212		1
18 NAME PLATE	38818-039	17090	1		-230/3	47631 – 127		1
19 DRIVE SCREW	BM#04-03	17090	6		-250/3 -460/3	47631 – 127		1
20 * DISCH FLANGE GSKT	10195G	19370	1		-575/3	47631 – 129		1
21 DISCHARGE FLANGE	10195	17070	1		SUB. PUMP OIL	9568		1
22 * RELIEF VALVE ASSY	46431-646		1		MOTOR VOLTAGE TAG	7000		
23 STUD	C0506	17090	4		-230/3	38816-094		1
24 HEX NUT	D05	17090	4		-460/3	38816-093		1
25 STUD	C0511	17090	4		-575/3	38816-128		1
26 HEX NUT	D05	17090	4					
27 TERM HSG/CABLE ASSY	47367-050		1	OPTIO	NAL:			
28 CONNECTOR				*	REPAIR GASKET SET	11000Z		1
-230/3	S1718		1		ANODE PLATE ASSY	42116-001		1
- 460/3	S1718		3		STAGING ADAPTOR:			
-575/3	DOES NOT A	APPLY			-FLANGE	10195	17070	1
29 * HEAT_SHRINK TUBE	24444 225	10450	1		-FLANGE GSKT	10195G	19370	1
-230/3	31411 – 235	19450	1		-STUD	C0506	17090	4
- 460/3	31411 – 235	19450	3		–HEX NUT	D05	17090	4
–575/3 30 STATOR	DOES NOT A	APPLY			LIQUID I EVEL DEVICES			
-230/3 & 460/3	47113-854		1		LIQUID LEVEL DEVICES: - DIAPHRAGM TYPE	GRP48-03 d	or CDD40	041
-575/3	47113-854		1				OF GRP48	-061 1
31 * ROTOR W/SHAFT ASSY	47113-804		1		-FLOAT TYPE	27471 – 180		ı
32 ALLEN HD SETSCREW	GA0501 – 1/4		1		120V LIQ LVL CONTROL			
33 PIPE PLUG	P02	17090	1		-230/3 & 460/3	47631 – 136		1
34 MOTOR BUSHING	31173-018	23010	1		-575/3	47631 – 130		1
o. Morok bosimio	5.175 010	20010		1	0.00	1,001 072		

st INDICATES PARTS RECOMMENDED FOR STOCK

THE GORMAN-RUPP COMPANY • MANSFIELD, OHIO



THE GORMAN-RUPP COMPANY • MANSFIELD, OHIO

GORMAN-RUPP OF CANADA LIMITED ● ST. THOMAS, ONTARIO, CANADA

Printed in U.S.A.

Terminal Housing

If your pump serial number is followed by an "N", your pump is **NOT** a standard production model. Contact the Gorman-Rupp Company to verify part numbers.

ITEM	1	PART NAME	PART	MAT'L	OTV
NO.		PAKT NAIVIE	NUMBER	CODE	QTY
1		TERMINAL	11181	14100	3
2		ALLEN HD SETSCREW	GA#10-01S	15991	3
3	*	LOWER FLANGE GASKET	10195G	19370	1
4		TERMINAL PLATE	38713-007	23010	1
5	*	UPPER FLANGE GASKET	10195G	19370	1
6		HEX NUT	D#10	14990	3
7		1 OZ RTV SEALANT	18771 – 106		1
8		T TYPE LOCK WASHER	AK#10	15991	1
9		ROUND HEAD MACHINE SCREW	X#10-01 1/2	14990	1
10		TERMINAL CAP	38381-624	17070	1
11	*	CABLE ASSEMBLY	47351-052		1
12		TERMINAL HOUSING	38381-229	17070	1
13		DRIVE SCREW	BM#04-03	17090	4
14		INFORMATION PLATE	38816-047	17050	1
15	*	HEAT-SHRINK TUBE	31411-203	19530	3
16		HEX NUT	D#10	14990	3
17	*	DYNA-SEAL WASHER	S1590		3
18		STUD	C0606	17090	2
19		HEX NUT	D06	17090	2
20		TERMINAL BUSHING	10758H	19540	1
NOT SHO	OWN				
	~ · · · · · ·	MOTOR PLATE	10436	17050	1
		DRIVE SCREW	BM#04-03	17090	4
OPTION	۸۱.				
OPTION	AL:	LICAT CLIDINIZ TEDMINIAL ZIT	4021E 000		1
		HEAT SHRINK TERMINAL KIT	48315-008		1

^{*} INDICATES PARTS RECOMMENDED FOR STOCK

For U.S. and International Warranty Information, Please Visit www.grpumps.com/warranty or call:

U.S.: 419-755-1280 International: +1-419-755-1352

For Canadian Warranty Information,
Please Visit www.grcanada.com/warranty
or call:
519-631-2870