Use With: OM-04417

MR-04422

March 6, 1996; Rev. C - 09/16/19



PUMP MODEL SM2E18-X3.5 460/575/3

PARTS LIST PERFORMANCE CURVE

GORMAN-RUPP PUMPS

www.grpumps.com

PL-04425 SM SERIES PUMP

PERFORMANCE CURVE - SECTION A

RECORDING MODEL AND SERIAL NUMBERS

Please record the pump model and serial number in the spaces provided below and in the separate <u>Installation/Operation Manual</u> accompanying your pump. Your Gorman-Rupp distributor needs this information when you require parts or service.

Pump Model:	
Serial Number:	

WARRANTY INFORMATION

The pump warranty is provided as part of Gorman-Rupp's support program for customers who operate and maintain their equipment as described in this manual and other accompanying literature. Please note that should the equipment be abused or modified to change its performance beyond the original factory specifications, the warranty will become void and any claim will be denied.



Use **Only Genuine Gorman—Rupp** replacement parts. Failure to do so may create a hazard and damage the pump or diminish optimal pump performance. Any such hazard, damage or diminished performance is not covered by the warranty.

NOTE

When appropriate recycling facilities are available, the user should recycle components and fluids when doing any routine maintenance / repairs and also at the end of the pump's useful life. All other components and fluids shall be disposed of according to all applicable codes and regulations.

PERFORMANCE CURVES

The performance curve on this page is based on 70° F (21° C) clear water at sea level. Since pump installations are seldom identical, your performance may be different due to such factors as viscosity, specific gravity, elevation, temperature, and impeller trim.

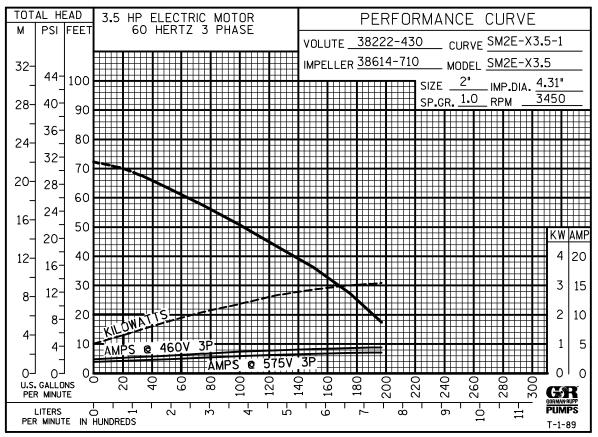
If your pump serial number is followed by an "N", your pump is **NOT** a standard production model. Contact the Gorman-Rupp Company to verify performance or part numbers.



Pump speed and operating condition points must be within the continuous performance range shown on the curve(s).

PARTS LIST MANUAL PAGE A – 1

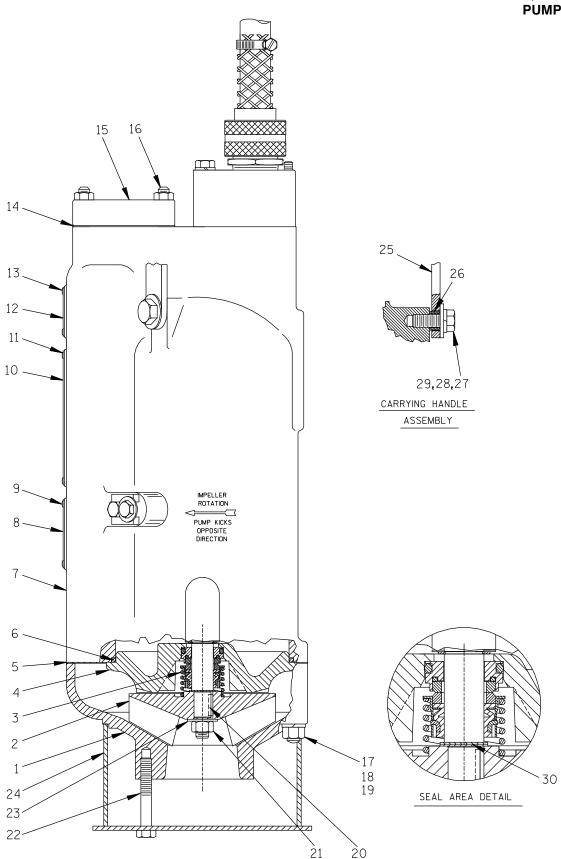
SM SERIES PUMP PL—04425



Performance Curve — Model SM2E18—X3.5 460/575/3

PAGE A – 2 PART LIST MANUAL

S/N 915775 Up PUMP ISSUE 1



THE GORMAN-RUPP COMPANY • MANSFIELD, OHIO

GORMAN-RUPP OF CANADA LIMITED ● ST. THOMAS, ONTARIO, CANADA

Printed in U.S.A.

S/N 915775 Up PUMP ISSUE 1

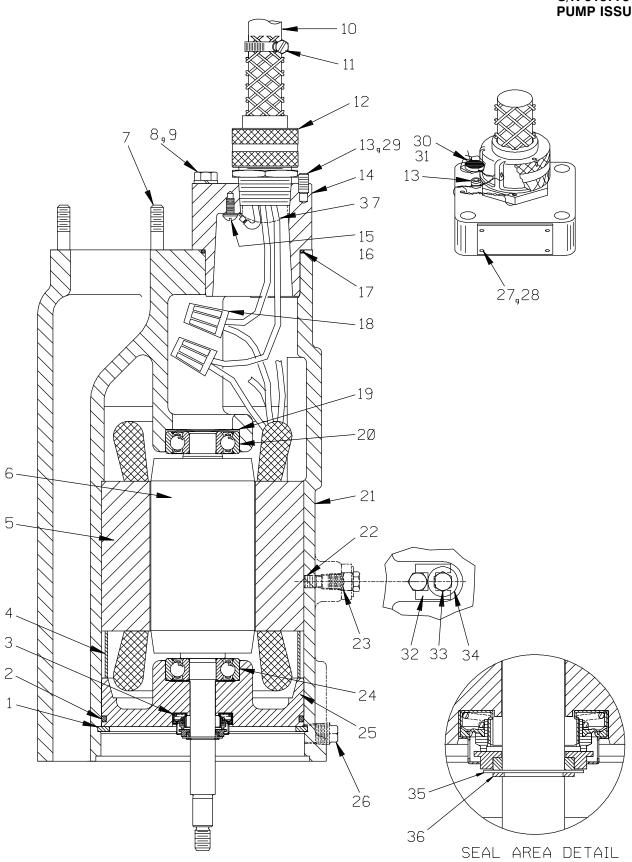
If your pump serial number is followed by an "N", your pump is **NOT** a standard production model. Contact the Gorman-Rupp Company to verify part numbers.

ITEM NO.		PART NAME	PART NUMBER	MAT'L CODE	QTY
1		SUCTION CASING	38222-430	17180	1
2	*	IMPELLER	38614-710	1718H	1
3	*	SEAL ASSEMBLY	46512-036		1
4		SEAL PLATE	38272-830	1718H	1
5	*	CASING GASKET	38674-807	20000	1
6	*	SEAL PLATE O-RING	25152-250		1
7		MOTOR ASSY (460V)	47111-070		1
		MOTOR ASSY (575V)	47111-071		1
8		PENN DOER APPL PLATE	2613FL	17020	1
9		DRIVE SCREW	BM#04-03	17000	4
10		MSHA PLATE	2613ES	17020	2
11		DRIVE SCREW	BM#04-03	17000	8
12		NAME PLATE	2613DD	17020	1
13		DRIVE SCREW	BM#04-03	17000	4
14	*	FLANGE GASKET	10195G	20000	1
15		DISCHARGE FLANGE	10195	13040	1
16		HEX NUT	D05	17000	4
17		STUD	C0611	17000	4
18		LOCKWASHER	J06	17000	4
19		HEX NUT	D06	17000	4
20	*	IMPELLER KEY	N0202-1/2	17000	1
21	*	IMPELLER NUT	D06	17000	1
22		NYLOCK CAPSCREW	BT0508	17000	4
23		FLAT WASHER	21161-808		1
24		STRAINER ASSY	46611-005	24170	1
25		HANDLE	10185A	1502V	1
26		BUSHING	10194	17090	2
27		HEX HD CAPSCREW	B0604	17000	2
28		LOCKWASHER	J06	17000	2
29		FLAT WASHER	KB06	17000	2
30	*	IMPELLER ADJUSTING SHIM SET	13130	17040	1
NOT SHO	WN:				
		QUART SUBMERSIBLE PUMP OIL	9568		1
		VOLTAGE TAG (430V)	6588BL		1
		VOLTAGE TAG (575V)	6588BM		1
		CONTROL BOX (460V)	47631-146		1
		CONTROL BOX (575V)	47631-147		1
OPTIONAL:					
		GASKET SET	11000T		1
		STAGING ADAPTOR KIT	48272-002		1

^{*} INDICATES PARTS RECOMMENDED FOR STOCK

THE GORMAN-RUPP COMPANY • MANSFIELD, OHIO

S/N 915775 Up PUMP ISSUE 1



THE GORMAN-RUPP COMPANY • MANSFIELD, OHIO

GORMAN-RUPP OF CANADA LIMITED ● ST. THOMAS, ONTARIO, CANADA

Printed in U.S.A.

S/N 915775 Up PUMP ISSUE 1

Pump Motor Assembly

ITEM NO.		PART NAME	PART NUMBER	MAT'L CODE	QTY
1		RETAINING RING	24121-077		1
2	*	INTERMEDIATE O-RING	25152-248		1
3	*	MECH SEAL ASSY	25276-011		1
4		MOTOR BUSHING	31134-060	23010	1
5		STATOR (460V)	47113-805		1
		STATOR (575V)	47113-806		1
6		ROTOR & SHAFT ASSY	47112-801		1
7		STUD	C0506	17000	4
8		HEX HD CAPSCREW	B0509	17000	4
9		LOCKWASHER	J05	17000	4
10		50 FT. CABLE ASSY	47351-011		1
11		HOSE CLAMP	26518-666		1
12		CABLE GRIP ASSY	27111-016		1
13		ALLEN HEAD SETSCREW	GA0402	17000	1
14		TERMINAL HOUSING	38381-205	13040	1
15		T-TYPE LOCKWASHER	AK#10	15991	2
16		ROUND HEAD MACHINE SCREW	X#10-01 1/2	14990	2
17		TERMINAL HOUSING O-RING	25154-141		1
18		CONNECTOR	S1718		5
19		SPRING WASHER	S1554		1
20	*	BALL BEARING	23282-004		1
21		MOTOR HOUSING	38311-017	13040	1
22		ALLEN HEAD SETSCREW	GA0501 1/4	15990	1
23		PIPE PLUG	38649-022	17030	1
24	*	BALL BEARING	23282-004		1
25		INTERMEDIATE	38261-016	13040	1
26		SEAL CAVITY FILL PLUG	P04	17000	1
27		CERTIFICATION PLATE	2613GX	17020	1
28		DRIVE SCREW	BM#04-03	17000	4
29		ALLEN HEAD SETSCREW	GA0401	17000	1
30		WIRE - 14 IN.	31311-004	17990	1
31		LEAD SEAL	21188-002		1
32		LOCK CLIP	33645-008	17040	1
33		NYLOCK CAPSCREW	BT0403	17000	1
34		FLAT WASHER	KB04	17000	1
35		ADJUSTING SHIM SET	513A	17090	1
36		SNAP RING	S668		1
37		SILICONE ADHESIVE	18771-106		1

^{*} INDICATES PARTS RECOMMENDED FOR STOCK

THE GORMAN-RUPP COMPANY • MANSFIELD, OHIO

For Warranty Information, Please Visit www.grpumps.com/warranty or call:

U.S.: 419-755-1280

Canada: 519-631-2870

International: +1-419-755-1352