Use With: OM--04151

MR--04152



PUMP MODELS S4D18-E10 460/3 S4D18-E10 575/3

MANUAL PART 2 of 3

PARTS
LIST
WITH
PERFORMANCE CURVE

PL--04679 S SERIES PUMP

PERFORMANCE CURVE - SECTION A

RECORDING MODEL AND SERIAL NUMBERS

Please record the pump model and serial number in the spaces provided below and in the separate <u>Installation/Operation Manual</u> accompanying your pump. Your Gorman-Rupp distributor needs this information when you require parts or service.

Pump Model:	
Serial Number:	

WARRANTY INFORMATION

The pump warranty is provided as part of Gorman-Rupp's support program for customers who operate and maintain their equipment as described in this manual and other accompanying literature. Please note that should the equipment be abused or modified to change its performance beyond the original factory specifications, the warranty will become void and any claim will be denied.

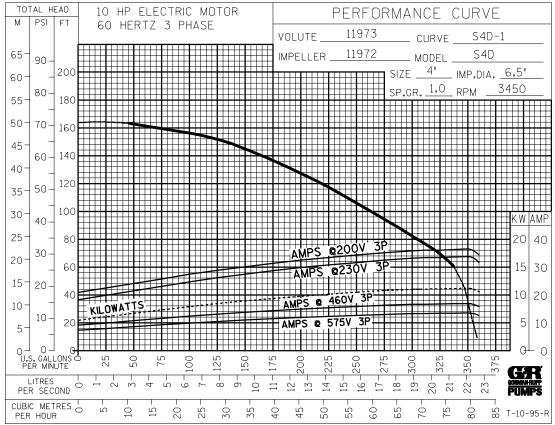
PERFORMANCE CURVES

The performance curve below is based on 70°F (21°C) clear water at sea level. Since pump installations are seldom identical, your performance may be different due to such factors as viscosity, specific gravity, elevation, temperature, and impeller trim.

If your pump serial number is followed by an "N", your pump is **NOT** a standard production model. Contact the Gorman-Rupp Company to verify performance or part numbers.

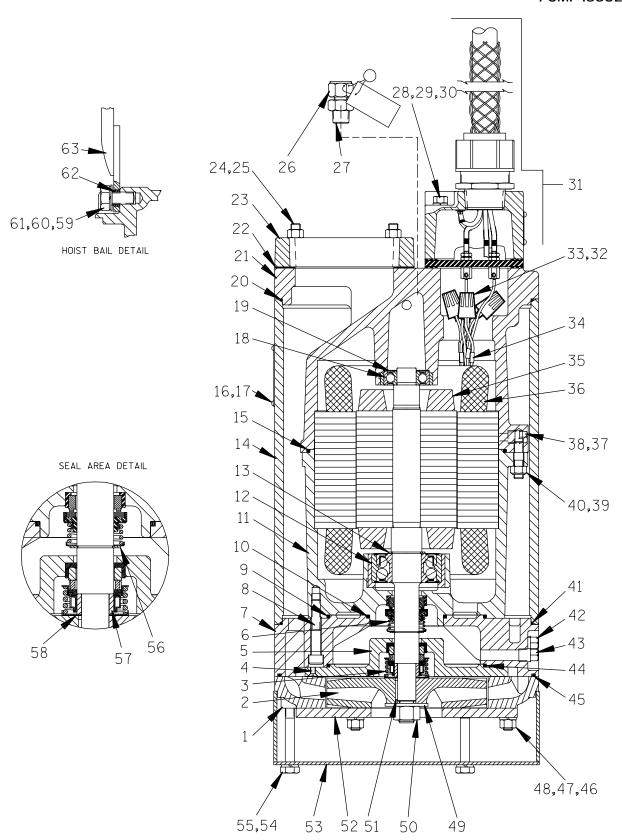


Pump speed and operating condition points must be within the continuous performance range shown on the curve(s).



Performance Curve – Models S4D18 – E10 460/575/3

PARTS LIST MANUAL PAGE A -- 1



THE GORMAN-RUPP COMPANY • MANSFIELD, OHIO

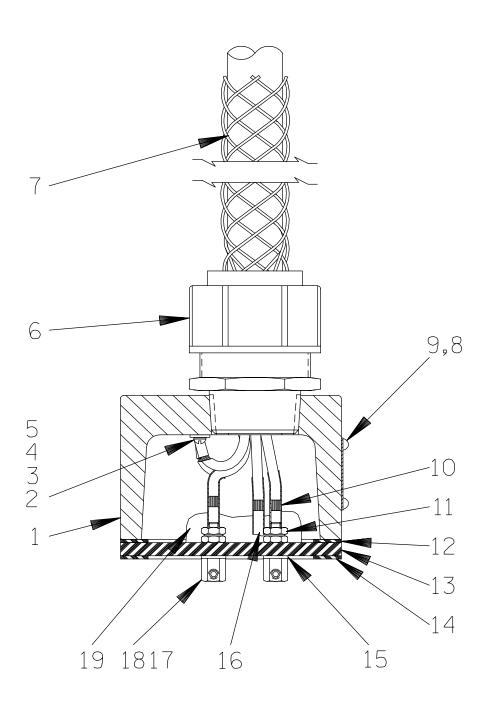
GORMAN-RUPP OF CANADA LIMITED ● ST. THOMAS, ONTARIO, CANADA Printed in U.S.A. 1 of 6

If your pump serial number is followed by an "N", your pump is **NOT** a standard production model. Contact the Gorman-Rupp Company to verify part numbers.

ITEM NO.	PART NAME	PART NUMBER	MAT'L CODE	QTY	ITEM PART NAME NO.	PART NUMBER	MAT'L CODE	QTY
1	DIFFUSER	11973	1718H	1	39 STUD	C0606	17000	8
2 *	IMPELLER	11972	1718H	1	40 DEFORM LK NUT	DD06	17000	8
3 *	LOWER SEAL ASSY	46512-057		1	41 * INTERMEDIATE O-RI	NG S1830		1
4	FH MACH SCREW	Y#10-03	17000	3	42 MTR CAVITY DRAIN I	PLUG P04	17000	1
5	SEAL PLATE	13882	1718H	1	43 SEAL CVTY DRAIN P	LUG P04	17000	1
6	UPPER SEAL ASSY	S1832		1	44 * INTERMEDIATE O-RI	NG 25152-259		1
7	INTERMEDIATE	13883	13040	1	45 * SEAL PLATE O-RING	S1830		1
8	SOC HD SETSCREW	DM0609	17000	3	46 STUD	C0612	17000	3
9 *	O-RING	25152-259		1	47 HEX NUT	D06	17000	3
10 *	O-RING	25152-234		1	48 LOCKWASHER	J06	17000	3
11	MOTOR HOUSING	38311-049	13040	1	49 FLAT WASHER	KB10	17000	1
12	LOWER BALL BEARING	23431 – 303		1	50 HEX NUT	D10S	17000	1
13	BRG SNAP RING	S1831		1	51 * IMPELLER KEY	N0303-1/2	17000	1
14	PUMP CASING	11982	13175	1	52 * WEAR PLATE	11948A	1718H	1
15 *	MTR HOUSING O-RING	25152-265		1	53 * STRAINER	11969	2400V	1
16	NAME PLATE	38814-055	17000	1	54 HEX HD CAPSCREW	B0612	17000	3
17	DRIVE SCREW	BM#04-03	17000	4	55 LOCKWASHER	J06	17000	3
18 *	UPPER BALL BEARING	S1044		1	56 ★ SEAL RETAINING RIN	NG S362		1
19	BRG SPRING WASHER	S1554		1	57 SHAFT SLEEVE	13878	17020	1
20 *	MTR HSG O-RING	S1830		1	58 ★ ADJ SHIM SET	2Y	17090	1
21 *	UPPER MTR HOUSING	38311-058	13000	1	59 FLAT WASHER	KE08	17000	2
22 *	DISCH FLANGE GSKT	11957G	20000	1	60 LOCKWASHER	J08	17000	2
23	DISCHARGE FLANGE	11957	13040	1	61 HEX HD CAPSCREW		17000	2
24	STUD	C0609	15991	4	62 BAIL BUSHING	9562	15991	2
25	HEX NUT	D06	15991	4	63 HOIST BAIL	11959	2400V	1
26 *	RELIEF VALVE ASSY	46431-608		1				
27 *	RED PIPE BUSHING	AP0604	17000	1	NOT SHOWN:			
28	STUD	C0513	17090	4	CABLE TIE	27111-212		1
29	LOCKWASHER	J05	17000	4	CONTROL BOX			
30	HEX NUT	D05	17000	4	-460/3	27515-503		1
31	TERMINAL HSG & CABLE	ASSY			- 575/3	27515 – 513		1
	- 460/3	47367-062		1	MOTOR PLATE	10436	17000	1
	-575/3	47367 – 053		1	DRIVE SCREW	BM#04-03	17000	4
32	CONNECTOR			_	SUB PUMP OIL	9568		1
	-460/3	S1718		3	MOTOR VOLTAGE TA			
N/a	-575/3	NOT REQUIR	RED		-460/3	6588AA		1
33 *	HEAT-SHRINK TUBE				-575/3	38816-128		1
	-460/3	31411 – 235		3	HEATER PACK			
0.4	-575/3	NOT REQUIF	RED		-460/3	27521 – 205		1
34	WIRE MARKER KIT	60074			-575/3	27521 – 204		1
	-460/3	S2274		1	OPTIONAL			
0 F ¥	-575/3	NOT REQUIR		.	OPTIONAL:	KIT 40070 010		1
	ROTOR & SHAFT ASSY	47112-816		1	STAGING ADAPTOR			1
36	STATOR	47110 044		,	ANODE PLATE ASSY			1
	-460/3	47113 – 844		1			CDD40 O	۷ 1
37	– 575/3 PIPE PLUG	47113-846 38649-022		1 2	– DIAPHRAGM TYPE – FLOAT TYPE	27471 – 155		6 1 1
38	A HD SETSCREW	GA0501 – 1/4		2	120V LIQ LVL CONTF			1
30	A LID SLISCKEW	JAUJU I - 1/4	13770	∠	120V LIQ LVL CONTR	NOL 2/021-321		1

^{*} INDICATES PARTS RECOMMENDED FOR STOCK

THE GORMAN-RUPP COMPANY ● MANSFIELD, OHIO



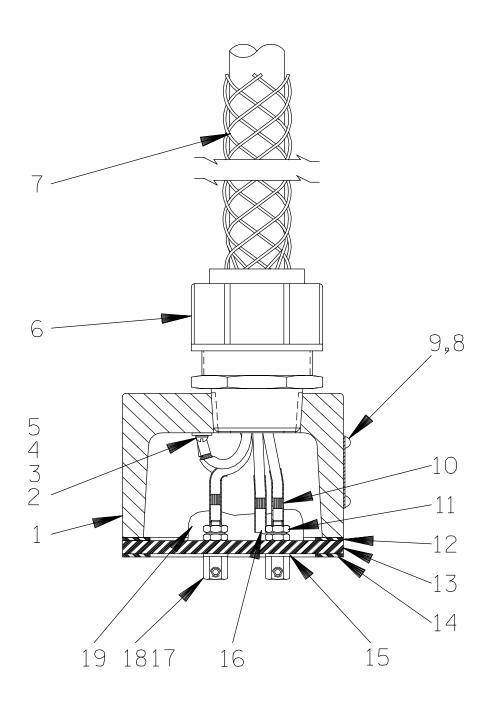
THE GORMAN-RUPP COMPANY • MANSFIELD, OHIO

460/3 Terminal Housing 47367-062

If your pump serial number is followed by an "N", your pump is **NOT** a standard production model. Contact the Gorman-Rupp Company to verify part numbers.

ITEM			PART	MAT'L	
NO.		PART NAME	NUMBER	CODE	QTY
1		TERMINAL HOUSING	38381-230	13040	1
2		RD HD MACHINE SCREW	X#10-02	15991	2
3		T TYPE LK WASHER	AK#10	15991	2
4		TERMINAL SK-E 26U	27214-243		1
5		TERMINAL SK-C 36U	S1836		1
6		CABLE GRIP ASSY	27111-026		1
7	*	CABLE	10325T		1
8		INFO PLATE	38816-047	17990	1
9		DRIVE SCREW	BM#04-03	17000	4
10	*	HEAT-SHRINK TUBE	31411-233	19530	3
11		HEX NUT	D#10	14990	6
12	*	TERMINAL PLATE GASKET	38687 – 525	20000	1
13		TERMINAL PLATE	38713-008	23010	1
14		TERMINAL PLATE GASKET	38687 – 525	20000	1
15	*	DYNA-SEAL WASHER	S1590		3
16		TERMINAL SK-E 26U	27214-243		3
17		TERMINAL	11181	14100	3
18		A HD SETSCREW	GA#10-01S	15991	3
19		1 OZ RTV SEALANT	18771 – 106		1
OPTIONAL:					
		HEAT SHRINK TERMINAL KIT	48315-006		1

^{*} INDICATES PARTS RECOMMENDED FOR STOCK



THE GORMAN-RUPP COMPANY • MANSFIELD, OHIO

575/3 Terminal Housing 47367-053

If your pump serial number is followed by an "N", your pump is **NOT** a standard production model. Contact the Gorman-Rupp Company to verify part numbers.

ITEM NO.		PART NAME	PART NUMBER	MAT'L CODE	QTY
1		TERMINAL HOUSING	38381 – 231	13040	1
2		RD HD MACHINE SCREW	X#10-02	15991	1
3		T TYPE LK WASHER	AK#10	15991	1
4		DOES NOT APPLY			
5		DOES NOT APPLY			
6		CABLE GRIP ASSY	27111-011		1
7	*	CABLE	47351-053		1
8		INFO PLATE	38816-047	17990	1
9		DRIVE SCREW	BM#04-03	17000	4
10	*	HEAT-SHRINK TUBE	31411-233	19530	3
11		HEX NUT	D#10	14990	6
12	*	TERMINAL PLATE GASKET	38687 – 525	20000	1
13		TERMINAL PLATE	38713-008	23010	1
14		TERMINAL PLATE GASKET	38687 – 525	20000	1
15	*	DYNA-SEAL WASHER	S1590		3
16		DOES NOT APPLY			
17		TERMINAL	11181	14100	3
18		A HD SETSCREW	GA#10-01S	15991	3
19		RTV SEALANT	18771 – 106		1
OPTIONAL:					
		1 OZ HEAT SHRINK TERMINAL KIT	48315-006		1

^{*} INDICATES PARTS RECOMMENDED FOR STOCK

For U.S. and International Warranty Information, Please Visit www.grpumps.com/warranty or call:

U.S.: 419-755-1280 International: +1-419-755-1352

For Canadian Warranty Information,
Please Visit www.grcanada.com/warranty
or call:
519-631-2870