Stainless Steel Basic Pedestal

Self Priming Centrifugal Pump



Model U4B65S-B

Size 4" x 4"

PUMP SPECIFICATIONS

Size: 4" x 4" (102 mm x 102 mm) NPT - Female.

Casing: Stainless Steel CD4MCu.

Maximum Operating Pressure 128 psi (883 kPa).*

Semi-Open Type, Six Vane Impeller: Stainless Steel CD4MCu.

Handles 13/16" (20,6 mm) Diameter Spherical Solids. Impeller Shaft: Stainless Steel 17-4 PH.

Replaceable Wear Plate: Stainless Steel CD4MCu.

Removable Adjustable Cover Plate: Stainless Steel CD4MCu;

55 lbs. (25 kg).

Bearing Housing: Stainless Steel CD4MCu.

Seal Plate: Stainless Steel CD4MCu.

Flap Valve: Stainless Steel CD4MCu W/Fluorocarbon Elastomers (DuPont Viton® or Equivalent).

Radial Bearing: Open Single Ball. Thrust Bearing: Open Double Ball.

Bearing and Seal Cavity Lubrication: SAE 30 Non-Detergent Oil.

Suction Flange: 125# Stainless Steel CD4MCu. Discharge Flange: 125# Stainless Steel 316.

Gaskets: Fluorocarbon (DuPont Viton® or Equivalent) and PTFE.

O-Rings: Fluorocarbon (DuPont Viton® or Equivalent).

Hardware: Stainless Steel 316.

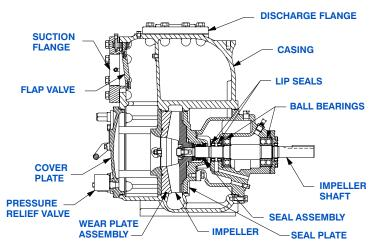
Stainless Steel 316 Pressure Relief Valve.

Bearing and Seal Cavity Oil Level Sight Gauges.

Optional Equipment: Automatic Air Release Valve. 120V/240V Casing Heater. High Pump Temperature Shutdown Kit. Metal Bellows Seal. Stainless Steel CD4MCu Suction and Discharge Spool Flanges:

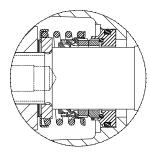
4" ASA (Specify Model U4B65S-B /F).

102 mm DIN 2527.





Shown w/Optional Spool Flanges



SEAL DETAIL

Mechanical, Oil-Lubricated, Double Floating, Self-Aligning. Silicon Carbide Rotating and Stationary Faces. Stainless Steel Stationary Seat. Fluorocarbon Elastomers (DuPont Viton® or Equivalent). Stainless Steel 316 Cage and Spring. Maximum Temperature of Liquid Pumped, 160°F (71°C).*

*Consult Factory for Applications Exceeding Maximum Pressure and/or Temperature Indicated.



GORMAN-RUPP PUMPS

www.grpumps.com

Specifications Subject to Change Without Notice

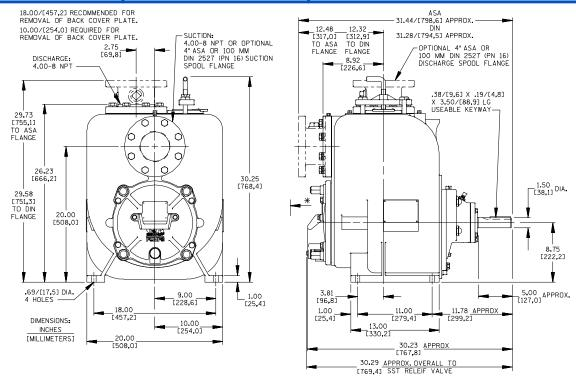
Printed in U.S.A.

Specification Data

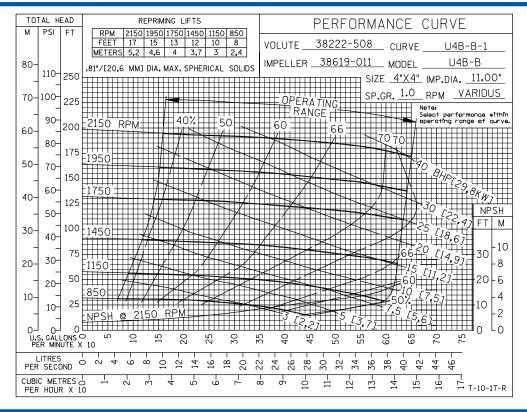
SECTION 50, PAGE 2830

APPROXIMATE DIMENSIONS and WEIGHTS

NET WEIGHT: SHIPPING WEIGHT: EXPORT CRATE: 706 LBS. (320 KG.) 754 LBS. (342 KG.) 20 CU. FT. (0,57 CU. M.)



NOTE: OPTIONAL ASA OR DIN STANDARD SPOOL FLANGES AVAILABLE





GORMAN-RUPP PUMPS

www.grpumps.com

Specifications Subject to Change Without Notice

Printed in U.S.A.