**JANUARY 2016** 



# **Self Priming Centrifugal Pump**

### **Model T2A71-B**

Size 2" x 2"

#### **PUMP SPECIFICATIONS**

Size: 2" x 2" (51 mm x 51 mm) NPT - Female.

Casing: Gray Iron 30.

Maximum Óperating Pressure 79 psi (545 kPa).\* Semi-Open Type, Two Vane Impeller: G-R Hard Iron. Handles 1 1/2" (38,1 mm) Diameter Spherical Solids.

Impeller Shaft: Alloy Steel 4150.

Shaft Sleeve: Alloy Steel 4130.
Replaceable Wear Plate: Hardened Alloy Steel.
Removable Cover Plate: Gray Iron 30; 20 lbs. (9 kg).

Seal Plate: G-R Hard Iron.

Externally Replaceable Flap Valve: Neoprene W/Steel Reinforcing.

Bearing Housing: Gray Iron 30. Radial Bearing: Open Single Row Ball. Thrust Bearing: Open Double Row Ball.

Bearing and Seal Cavity Lubrication: SAE 30 Non-Detergent Oil.

Flanges: Gray Iron 30.

Gaskets: Buna-N, Vegetable Fiber, Cork and Rubber.

O-Rings: Buna-N.

Hardware: Standard Plated Steel. **Brass Pressure Relief Valve.** 

Bearing and Seal Cavity Oil Level Sight Gauges.

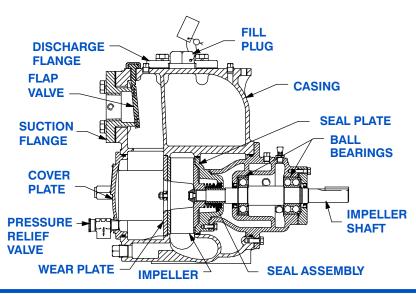
Optional Equipment: Automatic Air Release Valve. 120V/240V Casing Heater. High Pump Temperature Shutdown Kit.

Self-Cleaning Wear Plate.

Gray Iron 30 Suction and Discharge Spool Flanges:

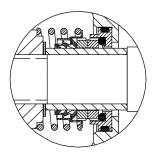
2" ASA (Specify Model T2A71-B /F).
50 mm DIN 2527 (PN 16) (Specify Model T2A71-B /FM).

\*Consult Factory for Applications Exceeding Maximum Pressure and/or Temperature Indicated.





Shown with Optional Suction & Discharge Spool Flanges (Available in ASA or DIN Standard Sizes).



#### **SEAL DETAIL**

Mechanical. Oil-Lubricated. Double Floating, Self-Aligning. Silicon Carbide Rotating and Stationary Faces. Stainless Steel 316 Stationary Seat. Fluorocarbon Elastomers (DuPont Viton® or Equivalent). Stainless Steel 18-8 Cage and Spring. Maximum Temperature of Liquid Pumped, 160°F (71°C).\*



#### GORMAN-RUPP PUMPS

www.grpumps.com

Specifications Subject to Change Without Notice

#### **Specification Data**

**SECTION 55, PAGE 988** 

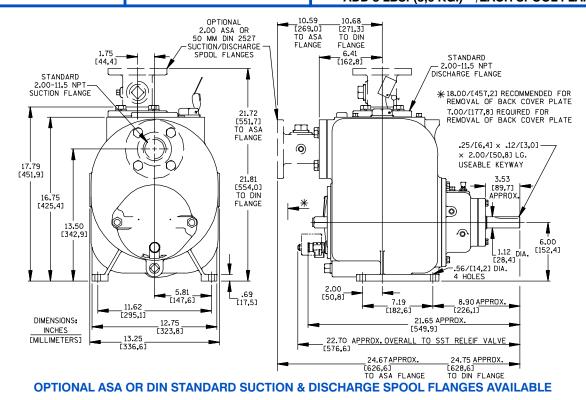
## APPROXIMATE DIMENSIONS and WEIGHTS

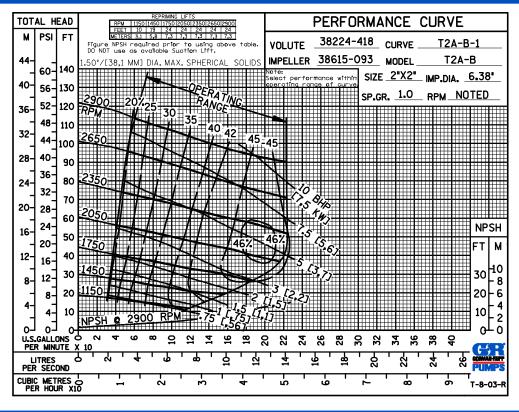
NET WEIGHT: 220 LBS. (100 KG.)\*

SHIPPING WEIGHT: 230 LBS. (104 KG.)\*

EXPORT CRATE: 7.9 CU. FT. (0,22 CU. M.)

\*ADD 8 LBS. (3,6 KG.) W/EACH SPOOL FLANGE







#### **GORMAN-RUPP PUMPS**

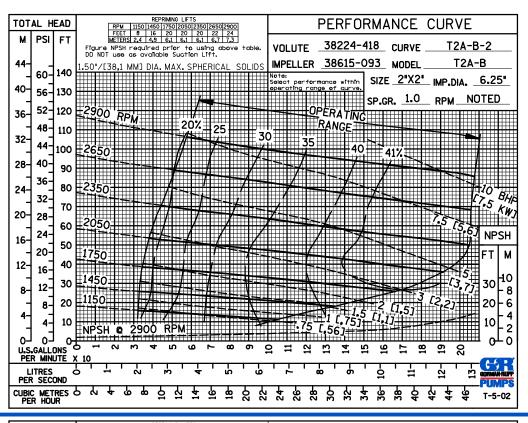
www.grpumps.com

Specifications Subject to Change Without Notice

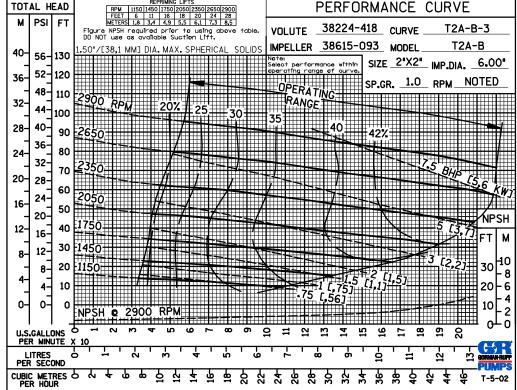
Sec. 55

PAGE 988.1 JANUARY 2016

MULTI-SPEED PERFORMANCE BASED ON WATER TRIMMED IMPELLER



MULTI-SPEED PERFORMANCE BASED ON WATER TRIMMED IMPELLER





#### **GORMAN-RUPP PUMPS**

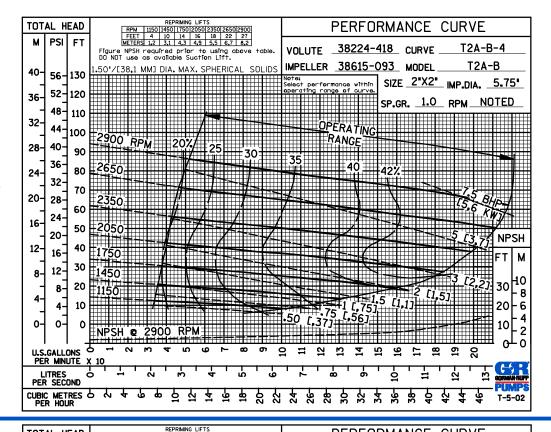
www.grpumps.com

Specifications Subject to Change Without Notice

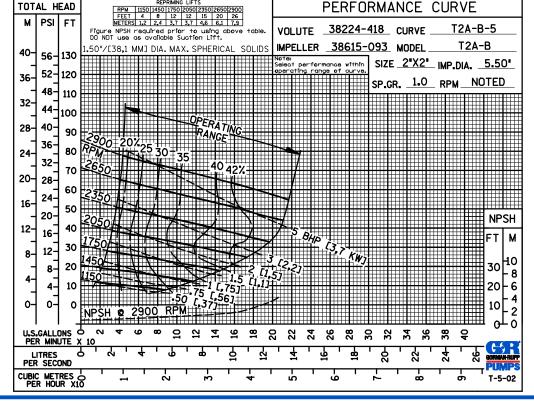
Sec. 55

PAGE 988.2 JANUARY 2016

MULTI-SPEED PERFORMANCE BASED ON WATER TRIMMED IMPELLER



MULTI-SPEED PERFORMANCE BASED ON WATER TRIMMED IMPELLER





#### **GORMAN-RUPP PUMPS**

www.grpumps.com

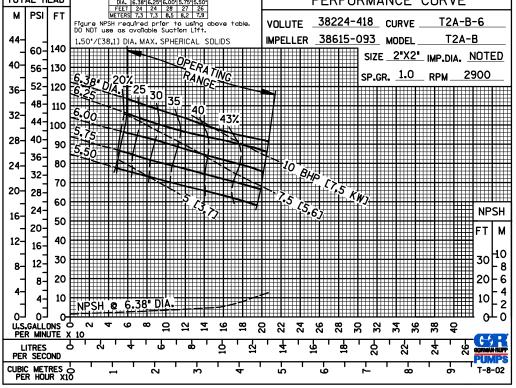
Specifications Subject to Change Without Notice

Sec. 55

**PAGE 988.3 JANUARY 2016** 

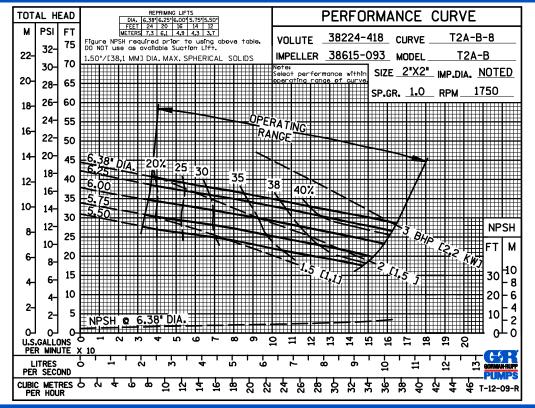


**PERFORMANCE BASED ON** WATER **TRIMMED IMPELLER** 



**PERFORMANCE BASED ON TRIMMED IMPELLER** 

WATER





#### **GORMAN-RUPP PUMPS**

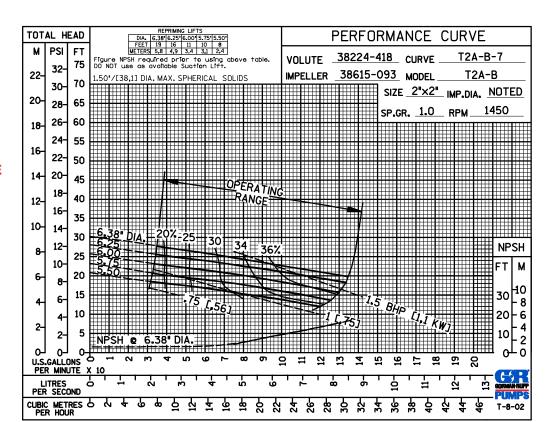
www.grpumps.com

Specifications Subject to Change Without Notice

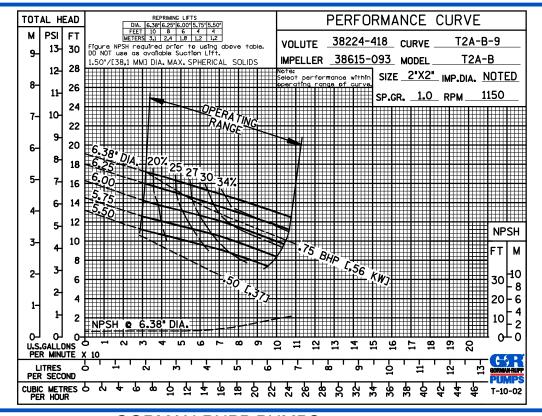
Sec. 55

PAGE 988.4 JANUARY 2016

PERFORMANCE BASED ON WATER TRIMMED IMPELLER



PERFORMANCE BASED ON WATER TRIMMED IMPELLER





#### **GORMAN-RUPP PUMPS**

www.grpumps.com

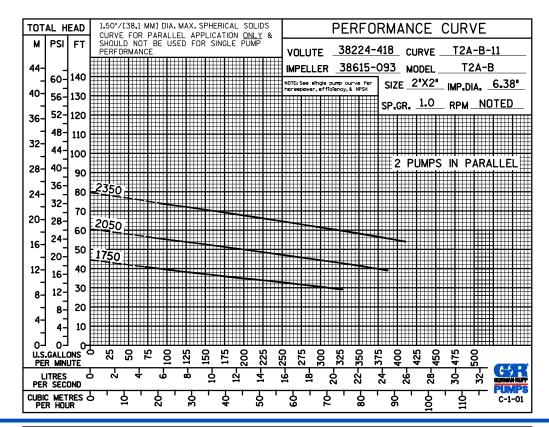
Specifications Subject to Change Without Notice

Sec. 55

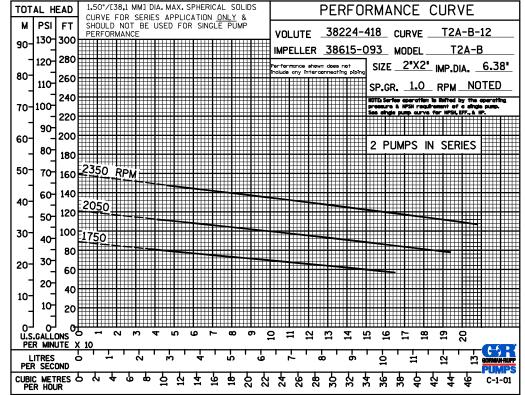
PAGE 988.5 JANUARY 2016

PERFORMANCE BASED ON WATER PUMPS IN

**PARALLEL** 



PERFORMANCE BASED ON WATER PUMPS IN SERIES





#### **GORMAN-RUPP PUMPS**

www.grpumps.com

Specifications Subject to Change Without Notice